

BANK LOAN REPORT | SUMMARY

- Summary
- Overview
- Detail

State

All

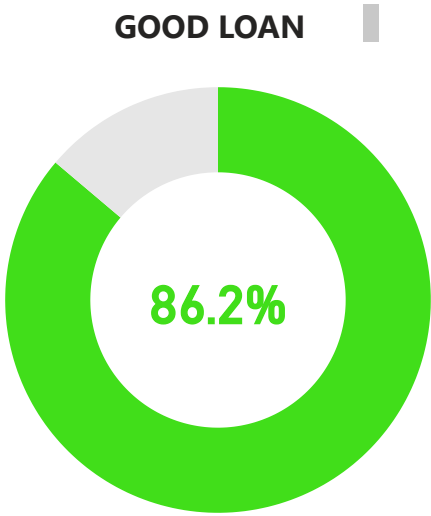
Grade

All

Purpose

All

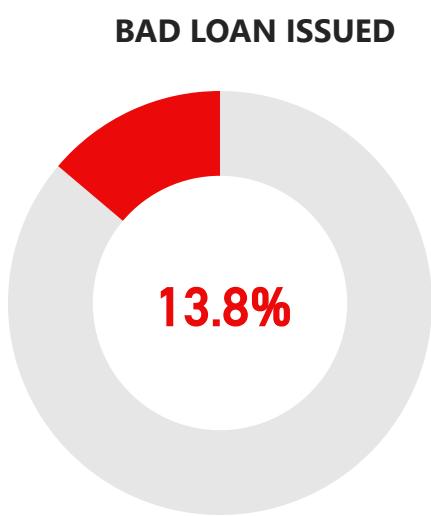
38.6K	\$435.8M	473.1M	12.0%	13.3%
Total Loan Applications	Total Funded Amount	Total Amount Received	Avg Interest Rate	Avg DTI
4.3K	\$54.0M	58.1M	12.4%	13.7%
7%	13.0%	15.8%	3.5%	2.7%
MTD	MTD	MTD	MTD	MTD
Vs Pre. Month	Vs Pre. Month	Vs Pre. Month	Vs Pre. Month	Vs Pre. Month



Good Loan Applications
33K

Good Loan Funded Amount
\$370.2M

Good Loan Total Amount Received
\$435.8M



Bad Loan Applications
5K

Bad Loan Funded Amount
\$65.5M

Bad Loan Total Amount Received
\$37.3M

loan_status	Total Loan Applications	Total Funded Amount	Total Amount Received	MTD Funded Amount	MTD Amount Received	Avg Interest Rate	Avg DTI
Current	1098	\$1,88,66,500	24199914	\$39,46,625	4934318	15.10%	14.72%
Charged Off	5333	\$6,55,32,225	37284763	\$87,32,775	5324211	13.88%	14.00%
Fully Paid	32145	\$35,13,58,350	411586256	\$4,13,02,025	47815851	11.64%	13.17%
Total	38576	\$43,57,57,075	473070933	\$5,39,81,425	58074380	12.05%	13.33%

BANK LOAN REPORT | OVERVIEW

38.6K

Total Loan Applications

4.3K

MTD

7%

Vs Pre. Month

\$435.8M

Total Funded Amount

\$54.0M

MTD

13.0%

Vs Pre. Month

473.1M

Total Amount Received

58.1M

MTD

15.8%

Vs Pre. Month

12.0%

Avg Interest Rate

12.4%

MTD

3.5%

Vs Pre. Month

13.3%

Avg DTI

13.7%

MTD

2.7%

Vs Pre. Month

Summary

Overview

Detail

Select Measure

- ☐ Total Amount Received
- ☒ Total Funded Amount
- ☐ Total Loan Applications

State

All

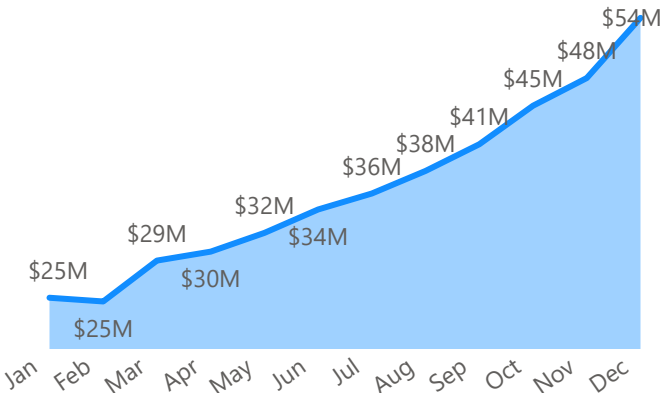
Grade

All

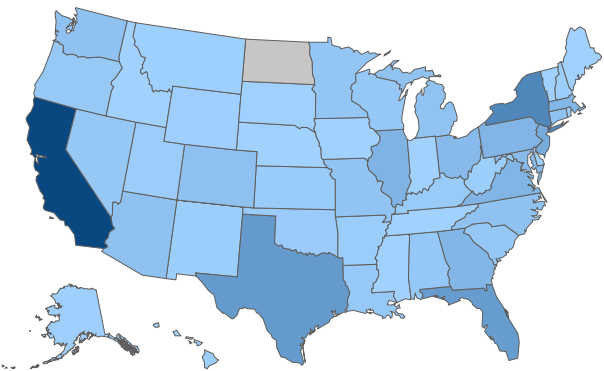
Good Vs Bad Loa...

All

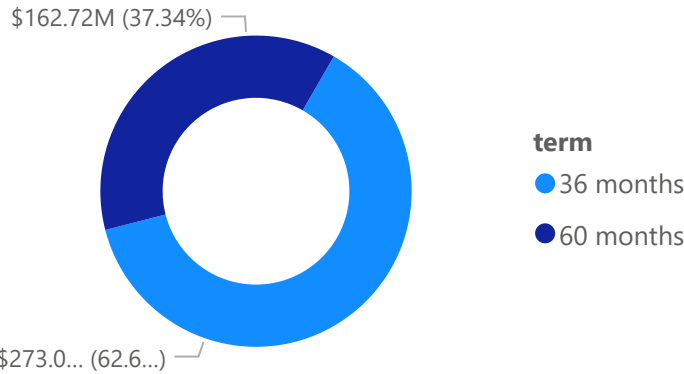
Total Funded Amount by Month



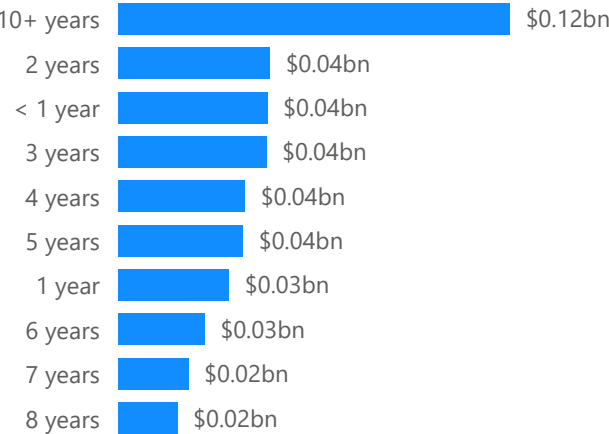
Total Funded Amount by state



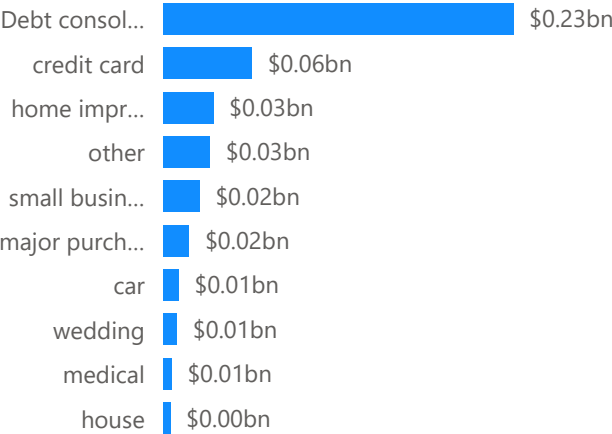
Total Funded Amount by term



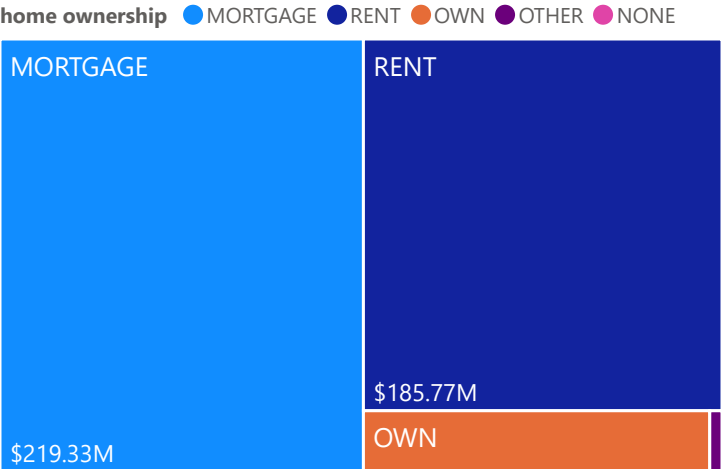
Total Funded Amount by employment length



Total Funded Amount by purpose



Total Funded Amount by home ownership



BANK LOAN REPORT | OVERVIEW

38.6K		\$435.8M		473.1M		12.0%		13.3%	
Total Loan Applications		Total Funded Amount		Total Amount Received		Avg Interest Rate		Avg DTI	
4.3K	7%	\$54.0M	13.0%	58.1M	15.8%	12.4%	3.5%	13.7%	2.7%
MTD	Vs Pre. Month	MTD	Vs Pre. Month	MTD	Vs Pre. Month	MTD	Vs Pre. Month	MTD	Vs Pre. Month

- Summary
- Overview
- Detail

- State

All
- Grade

All
- Good Vs Bad Loa...

All

id	Purpose	Home ownership	Grade	Sub Grade	Issue Date	Total Funded Amount	Sum of int_rate	Sum of installment	Total Amount Received
65426	car	MORTGAGE	B	B1	09 August 2021	\$4,000	0.11	131.22	2755
112245	car	RENT	A	A2	07 July 2021	\$5,000	0.07	155.38	5594
120525	car	RENT	C	C3	07 August 2021	\$4,000	0.11	130.79	4708
126392	car	MORTGAGE	A	A4	07 September 2021	\$10,000	0.08	313.67	10435
196380	car	RENT	A	A4	08 January 2021	\$11,000	0.08	345.06	12247
206181	car	RENT	A	A1	08 January 2021	\$3,500	0.07	108.27	3863
207910	car	MORTGAGE	A	A2	08 January 2021	\$2,225	0.07	69.14	2508
211723	car	OWN	C	C2	08 January 2021	\$8,000	0.11	262.26	2135
219000	car	RENT	B	B1	08 January 2021	\$5,500	0.09	175.42	6320
219070	car	RENT	B	B5	08 February 2021	\$6,000	0.10	194.91	6982
226154	car	MORTGAGE	E	E1	08 January 2021	\$5,000	0.14	170.72	6146
243406	car	MORTGAGE	B	B2	08 February 2021	\$6,000	0.10	192.93	6945
253727	car	OWN	A	A5	08 February 2021	\$4,500	0.09	142.33	5096
253987	car	RENT	C	C1	08 February 2021	\$3,000	0.11	98.26	3498
266282	car	MORTGAGE	B	B2	08 February 2021	\$8,000	0.10	257.24	9149
Total						\$43,57,57,075	4,647.96	1,26,09,065.75	473070933