



Manufacturing Dashboard

Total WO QTY

172.6M

Filters

Buyer

All

EMP Code

All

WO Status

All

Operation N...

All

Total Manufacture QTY

86.8M



Total Rejected QTY

524.7K



Total Produced QTY

124.7M



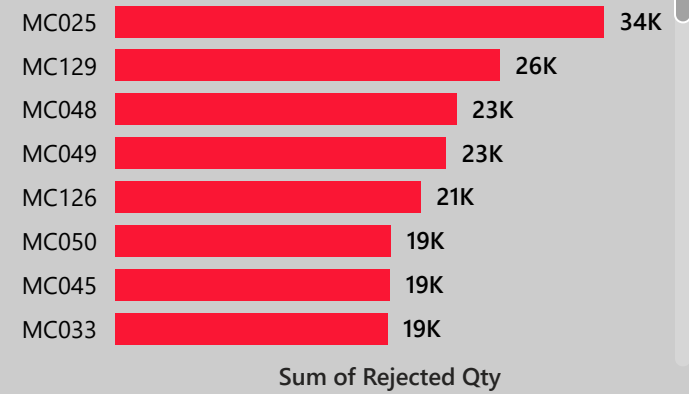
Wastage %

0.61%

Employee wise Rejected QTY

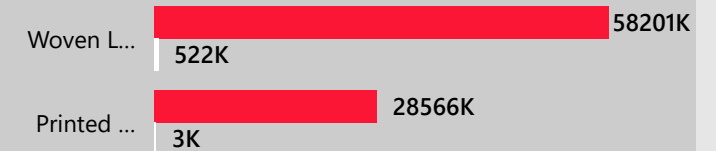


Machine wise Rejected QTY

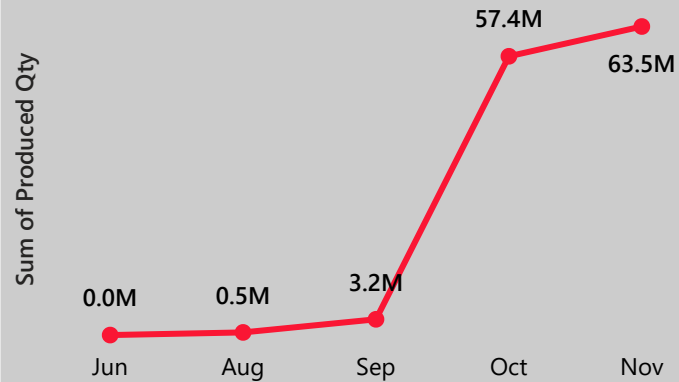


Department wise Rejected Vs Manufacture QTY

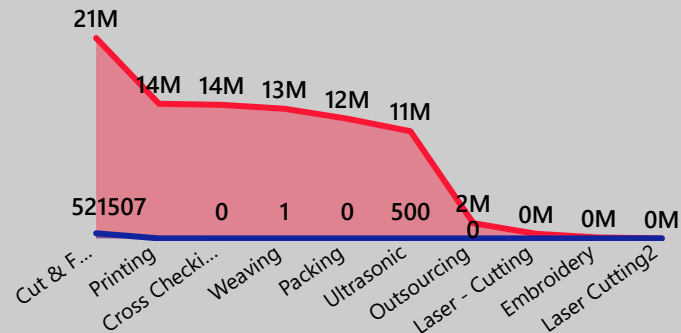
● Sum of Manufactured Qty ● Sum of Rejected Qty



Month wise Production Trend



Operation wise Man Vs Rej QTY



WO QTY wise Delivery Period

