



\$175.3K

\$7.2M

SALE

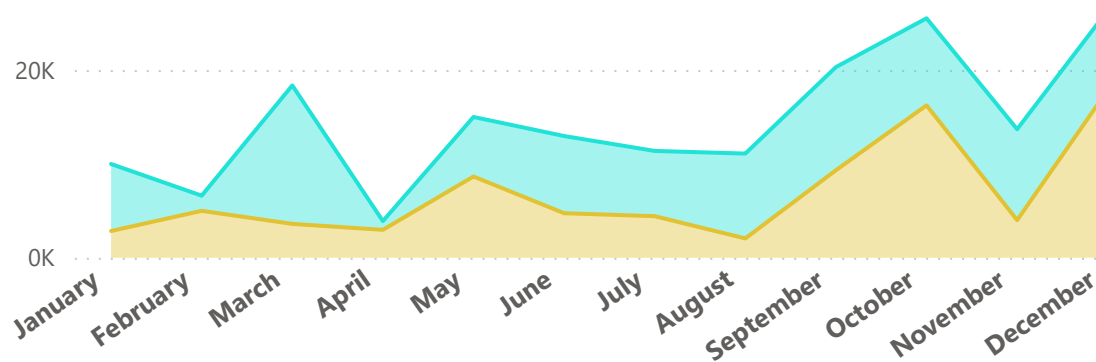
22.3K

QUANTITY

0.4%

RETURN RATE %

Year ● 2019 ● 2020



Phones	197K
Chairs	182K
Binders	175K

Office Supplies	644K
Technology	471K
Furniture	452K

A donut chart illustrating the distribution of passengers by class. The chart is divided into four segments: a large cyan segment representing Standard Class at 58%, a black segment representing Second Class at 20%, a yellow segment representing First Class at 16%, and a small pink segment representing an unlabeled category at 6%.

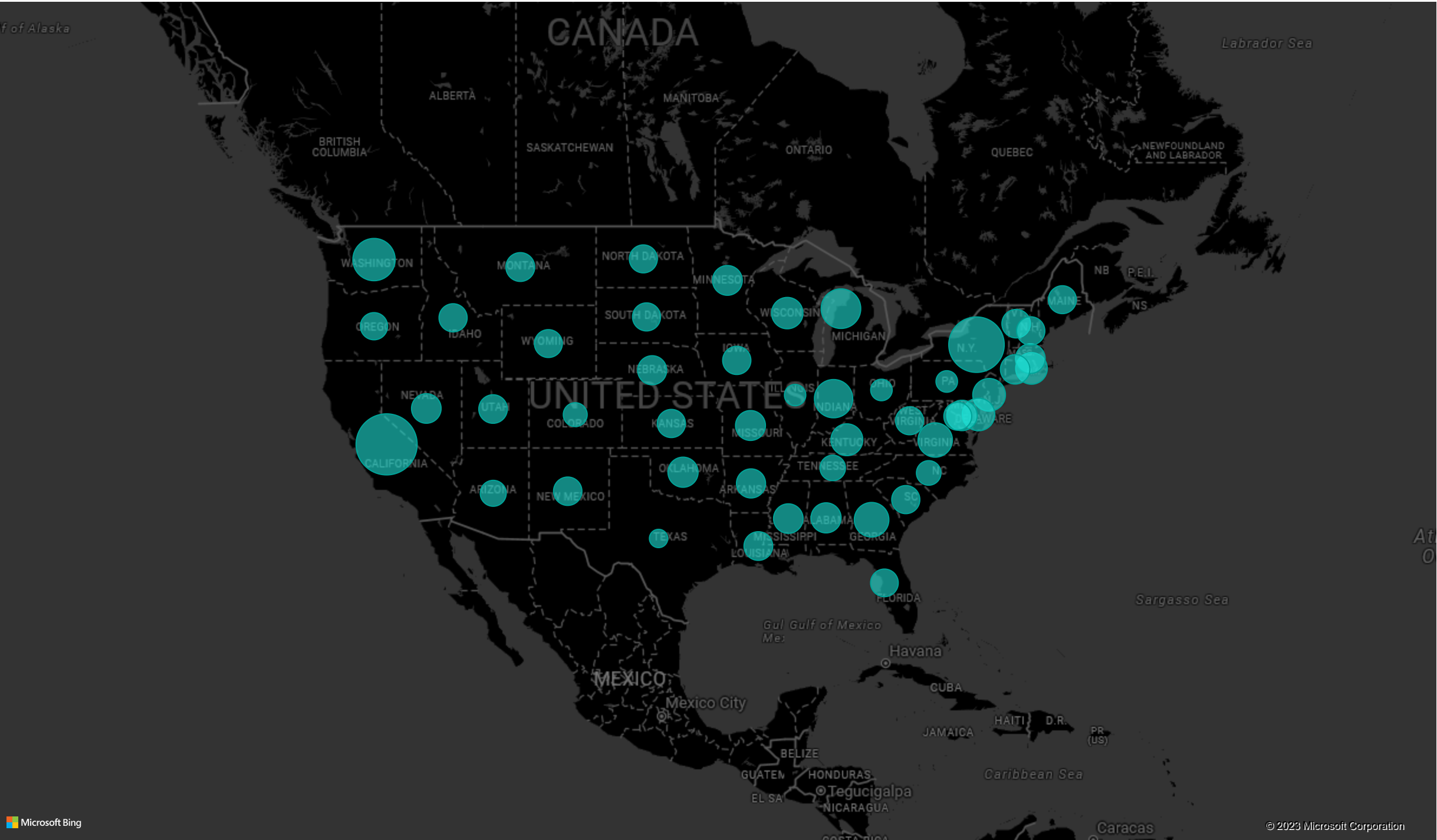
Class	Percentage
Standard Class	58%
Second Class	20%
First Class	16%
Unlabeled	6%

A donut chart illustrating the distribution of the UK population across three sectors. The chart is divided into three segments: a large cyan segment for 'Consumer' at 48%, a black segment for 'Corporate' at 33%, and a yellow segment for 'Home Office' at 19%. Each segment is labeled with its category name and percentage, with a line pointing to the corresponding slice.

Sector	Percentage
Consumer	48%
Corporate	33%
Home Office	19%

Product Name	Quantity	Sales	Profit
Canon imageCLASS 2200 Advanced Copier	20	14,077	25,200
Hewlett Packard LaserJet 3310 Copier	31	13,838	6,408
3D Systems Cube Printer, 2nd Generation, Magenta	11	14,335	3,718
GBC DocuBind TL300 Electric Binding System	21	12,890	2,754
Plantronics CS510 - Over-the-Head monaural Wireless Headset System	25	7,665	2,062
Hon Deluxe Fabric Upholstered Stacking Chairs, Rounded Back	38	7,304	1,732
Samsung Galaxy Mega 6.3	34	12,371	1,697
Logitech P710e Mobile Speakerphone	35	8,883	1,506
Bady BDG101FRU Card Printer	11	7,386	1,112
Okidata MB760 Printer	7	7,834	881
Global Troy Executive Leather Low-Back Tilter	25	10,218	777
GBC DocuBind P400 Electric Binding System	16	12,577	762
Apple iPhone 5	15	7,735	552
Total	448	2,04,560	41,047





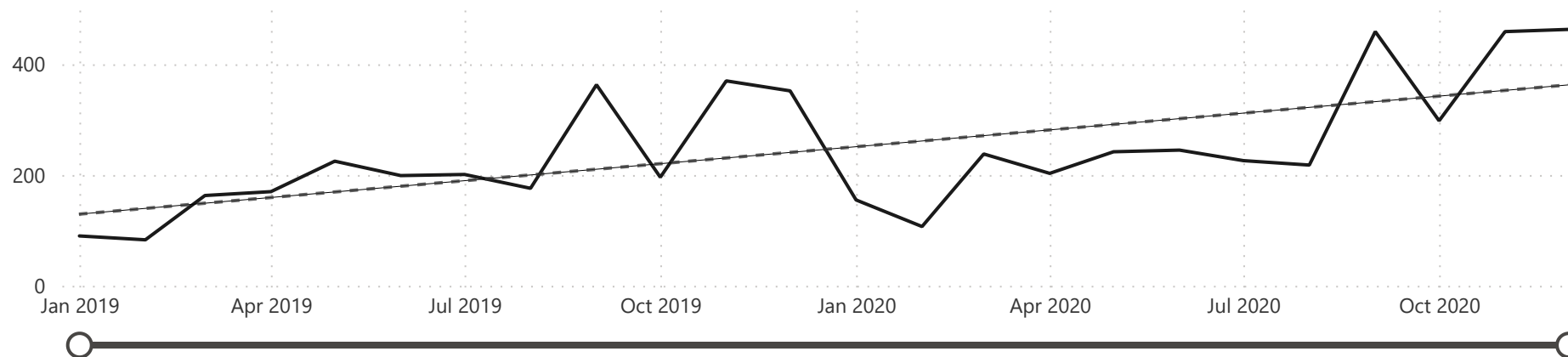
5.9K

UNIQUE CUSTOMER

\$29.7

REVENUE PER CUSTOMER

Total Customer



Year

Select all

2019

2020

Top Customer (by Revenue) :

Tamara Chand

Order :

20

Revenue :

\$8,764.9

Top 100 Customer

Customer Name	Quantity	Sales	Profit
Adam Bellavance	54	8,167	2,046
Adam Hart	71	3,900	278
Adrian Barton	44	6,277	5,089
Alan Dominguez	27	5,925	1,867
Alex Avila	19	4,920	-651
Amy Cox	20	5,108	1,258
Andy Reiter	22	6,354	2,617
Ann Chong	53	5,080	331
Anna Gayman	48	3,874	-220
Anna Häberlin	47	5,765	1,144
Anne McFarland	44	3,970	599
Anthony Rawles	46	4,805	475
Bart Watters	54	4,470	818
Ben Peterman	61	4,370	297
Bill Eplett	35	4,468	1,488
Bill Shonely	18	9,200	2,405
Brenda Bowman	69	6,184	1,093
Brian Moss	50	3,956	1,936
Total	5043	5,58,906	82,839