



HR ATTRITION DASHBOARD

Employees_Count

33

Attrition_Count

1

Attrition_%

3.03%

Avg_Age

47.12

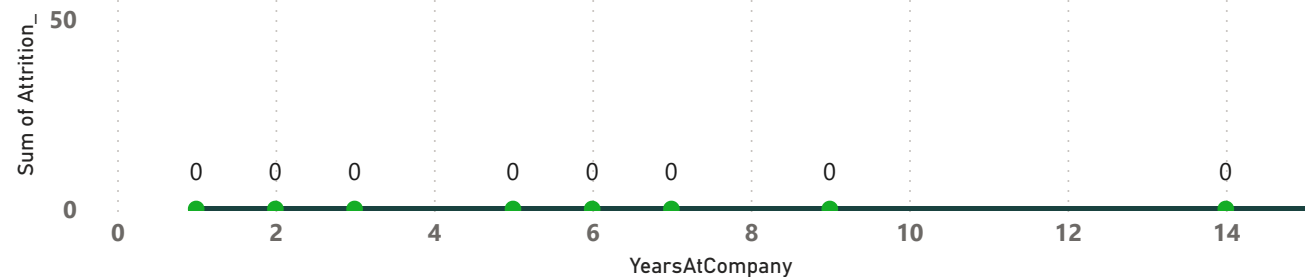
Avg_Years@Company

12.97

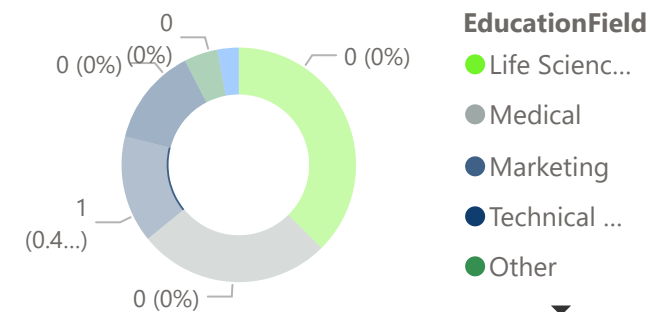
Sum of Attrition_ by JobRole



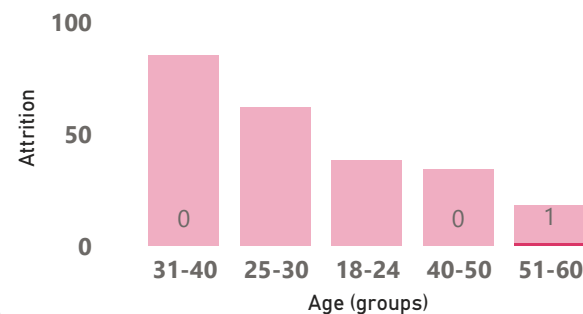
Sum of Attrition_ by YearsAtCompany



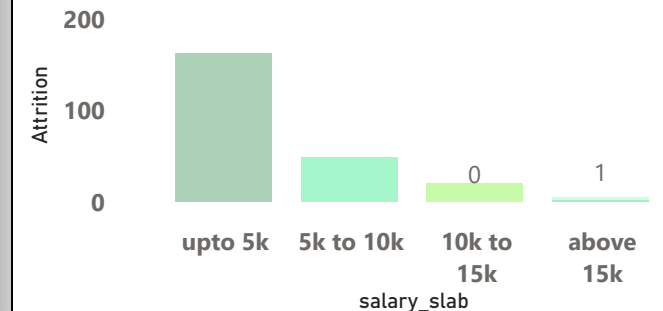
Attrition_ by EducationField



Attrition_ by Age



Attrition_ by salary



Department

All

gender

Female

Male

JobRole	1	2	3	4	Total
Sales Representative	12	21	27	23	83
Sales Executive	69	54	91	112	326
Research Scientist	54	53	90	95	292
Research Director	15	16	27	22	80
Manufacturing Director	26	32	49	38	145
Manager	21	21	27	33	102
Laboratory Technician	56	48	75	80	259
Human Resources	10	16	13	13	52
Healthcare Representative	26	19	43	43	131
Total	289	280	442	459	1470