


HR ANALYTICS DASHBOARD

Human Resources

Research & Development

Sales



Sum of Monthly Income

6.5K

Total Jobrole count

9

Count of Education Fields

6

Average Age

36.9

Count of Employee

1470

Count of Employee

237

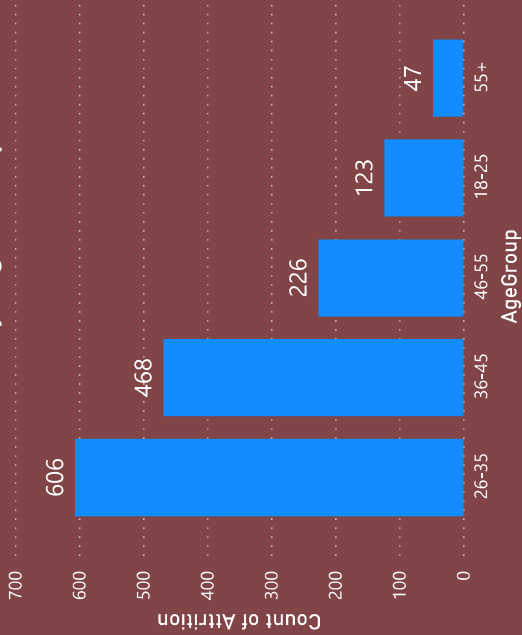
Attrition Rate

16.1%

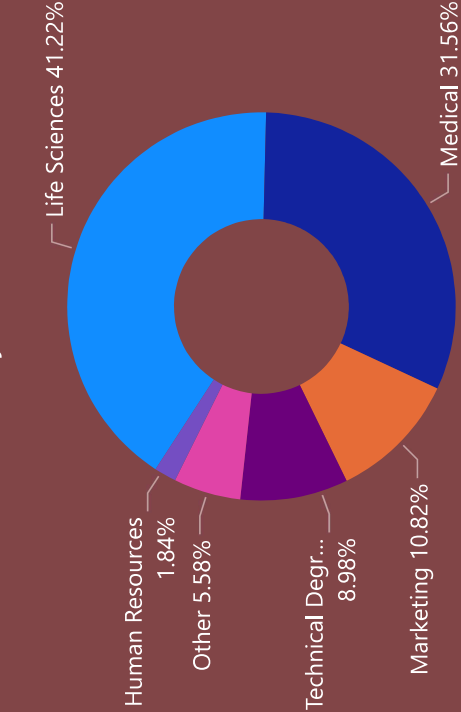
Attrition by JobRole and Satisfaction

JobRole	1	2	3	4	Total
Healthcare Representative	2	2	1	4	9
Human Resources	5	2	3	2	12
Laboratory Technician	20	8	21	13	62
Manager	1	2	1	1	5
Manufacturing Director	2	2	4	2	10
Research Director	0	1	1	0	2
Research Scientist	13	10	15	9	47
Sales Executive	16	9	18	14	57
Sales Representative	7	10	9	7	33
Total	66	46	73	52	237

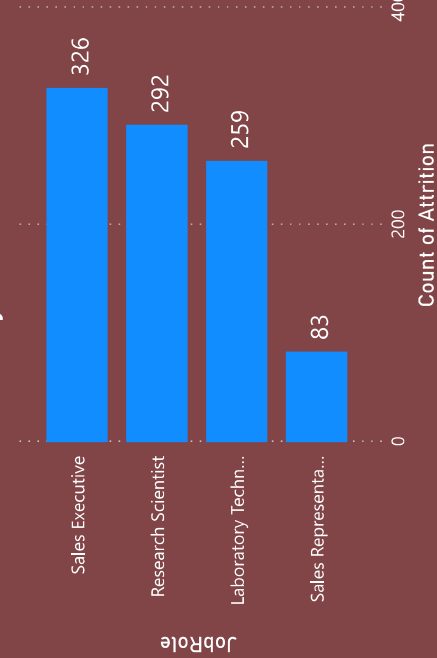
Attrition by AgeGroup



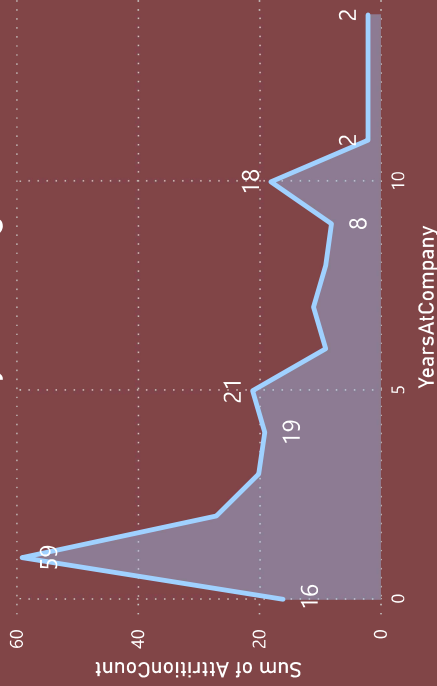
Attrition by EducationField



Attrition by JobRole



Attrition by Working Year



EmployeeNumber by SalarySlab

