



FILTERS

region All
market All
division All

Customer

Net sales performance

All values are in USD

Customer	net sales 19	net sales 20	net sales 21
Acclaimed Stores	1M	3M	11M
All-Out		0M	1M
Amazon	12M	38M	82M
Argos (Sainsbury's)	0M	1M	2M
Atlas Stores	0M	1M	3M
Atliq e Store	7M	24M	53M
AtliQ Exclusive	10M	18M	61M
BestBuy	1M	2M	6M
Boulanger	0M	1M	4M
Chip 7	1M	1M	6M
Chiptec		0M	3M
Control	1M	2M	8M
Coolblue	0M	1M	4M
Costco	1M	3M	9M
Croma	2M	2M	8M
Currys (Dixons Carphone)	0M	1M	2M
Digimarket	1M	2M	4M
Ebay	3M	6M	15M
Electricalsara Stores	0M	1M	2M
Electricalsbea Stores		0M	1M
Electricalslance Stores	0M	1M	2M
Electricalslytical	2M	3M	12M
Electricalsocity	2M	3M	12M
Electricalsquipo Stores	0M	1M	4M
Elite	0M	1M	4M
Elkjøp	0M	1M	5M
Epic Stores	0M	1M	4M
Euronics	0M	1M	4M
Expert	1M	2M	6M
Expression	2M	3M	10M
Ezone	2M	2M	8M
Flawless Stores	0M	0M	2M
Flipkart	3M	8M	19M
Fnac-Darty	1M	1M	3M
Forward Stores	1M	1M	4M
Girias	2M	2M	9M
Info Stores	0M	0M	2M
Insight	0M	1M	3M
Integration Stores		0M	1M
Leader	5M	6M	19M









































AtliQ Hardware



Logic Stores	0M	1M	5M
Lotus	1M	2M	8M
Neptune	1M	3M	16M
Nomad Stores	1M	2M	4M
Notebillig	0M	0M	1M
Nova		0M	0M
Novus	2M	4M	10M
Otto	0M	0M	1M
Premium Stores	0M	1M	4M
Propel	2M	2M	11M
Radio Popular	1M	1M	5M
Radio Shack	1M	2M	5M
Reliance Digital	2M	3M	10M
Relief	0M	1M	4M
Sage	5M	6M	21M
Saturn	0M	0M	1M
Sorefoz	1M	1M	5M
Sound	1M	2M	4M
Staples	1M	3M	9M
Surface Stores	0M	1M	2M
Synthetic	2M	4M	12M
Taobao	0M	1M	3M
UniEuro	1M	2M	7M
Vijay Sales	2M	2M	9M
Viveks	2M	2M	8M
walmart	1M	3M	10M
Zone	0M	2M	5M
Grand Total	87M	197M	599M



21 vs 20

	378.08%
	495.70%
	218.87%
	305.98%
	470.34%
	223.83%
	345.77%
	356.08%
	492.93%
	416.07%
	722.03%
	349.23%
	360.00%
	337.37%
	305.11%
	246.94%
	241.05%
	242.16%
	285.96%
	504.64%
	313.34%
	457.50%
	358.75%
	535.32%
	495.52%
	391.90%
	446.06%
	444.67%
	363.98%
	328.24%
	391.62%
	396.28%
	231.03%
	349.77%
	271.97%
	419.29%
	384.09%
	271.84%
	887.19%
	314.81%

AtliQ Hardware



- 515.17%
- 382.61%
- 471.50%
- 246.89%
- 287.39%
- 2664.92%
- 264.20%
- 298.58%
- 353.09%
- 440.64%
- 362.56%
- 311.51%
- 377.90%
- 403.57%
- 321.52%
- 310.46%
- 433.63%
- 260.26%
- 306.95%
- 398.80%
- 275.98%
- 248.66%
- 457.03%
- 397.78%
- 348.10%
- 370.45%
- 336.20%

304.48%