

# Credit Card Transaction Report

Revenue

57M

Total Interest

8.0M

Transaction  
Amount

45.5M

Transaction  
Count

667K

Q4

Q3

Q2

Q1

Gold

Silver

Blue

Platinum

Week\_Start\_Date

All

Low

Avg

High

F

M

Card_Category	Sum of Revenue	Sum of Total_Trans_Amt	Sum of Interest_Earned
---------------	----------------	------------------------	------------------------

Blue	47188612	37840749.0	6614172.6
------	----------	------------	-----------

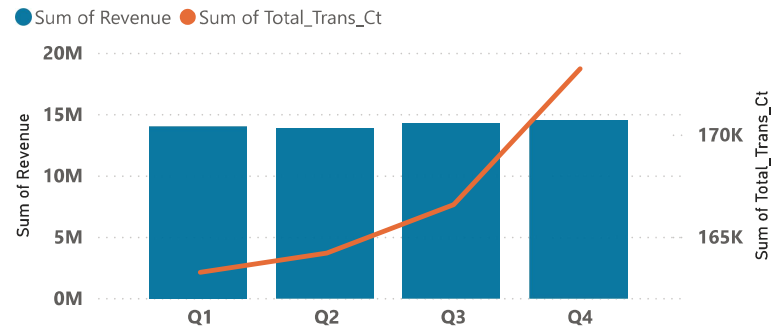
Silver	5659109	4647596.0	821923.0
--------	---------	-----------	----------

Gold	2533682	2091362.0	384755.2
------	---------	-----------	----------

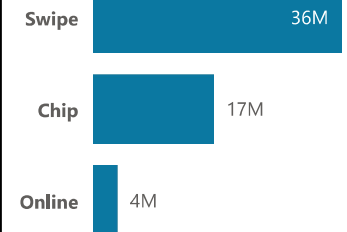
Platinum	1135608	953314.0	161629.1
----------	---------	----------	----------

Total	56517011	45533021.0	7982479.8
-------	----------	------------	-----------

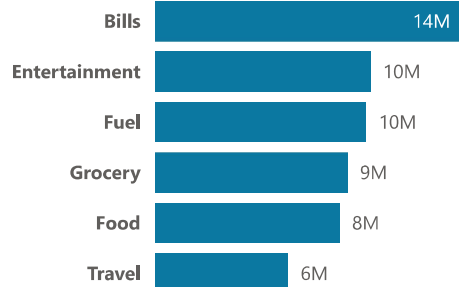
QTR Revenue and Total\_Trans\_Ct



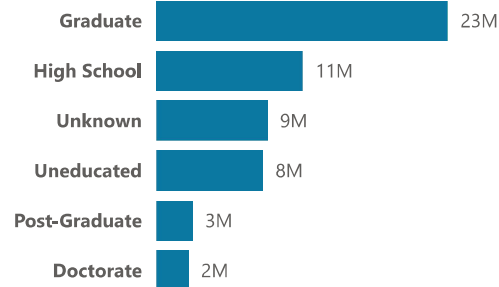
Revenue by Use Chip



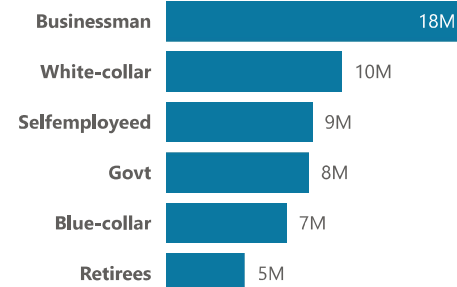
Sum of Revenue by Exp\_Type



Revenue by Education Type



Revenue by Customer Job Type



Revenue by Card Category

