

# ANALYSIS OF DEATHS IN INDIA FROM 2001-2012

State	Aids	cancer	fire	heart attack	poison	sucide	Total
A & N Islands	1407	1273	1293	1482	1385	1269	8109
Andhra Pradesh	120951	124585	155108	121826	143865	147724	814059
Arunachal Pradesh	1152	1154	933	1249	1094	1051	6633
Assam	27872	29281	26104	30487	28547	29985	172276
Bihar	6702	7357	7153	7903	8224	8875	46214
Chandigarh	952	800	775	742	1004	891	5164
Chhattisgarh	53139	47792	49614	48940	56532	46337	302354
D & N Haveli	582	568	545	659	522	554	3430
Daman & Diu	226	234	216	254	263	198	1391
Delhi (Ut)	13606	12724	13319	14579	14046	15998	84272
Goa	2978	3072	2937	2478	2967	2931	17363
Gujarat	58714	59543	52035	54771	47754	58041	330858
Haryana	25323	29869	23477	20823	22349	25335	147176
Himachal Pradesh	4487	3885	4718	4498	4550	4424	26562
Jammu & Kashmir	2871	2635	2335	2172	2572	2236	14821
Jharkhand	8148	8861	7349	8367	7963	9032	49720
Karnataka	128507	107350	136862	111001	120731	130374	734825
Kerala	91945	104620	91635	78135	85054	87557	538946
Lakshadweep	7	8	8	10	6	11	50
Madhya Pradesh	73388	74337	72624	73572	72865	84749	451535
Total	2553496	2119056	2201932	2144539	2050416	2002295	13071734

Gender

☐ Female

☐ Male

Age Group

☐ 0-100+

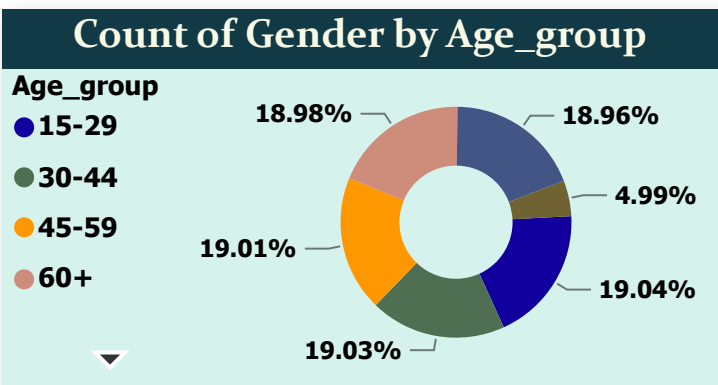
☐ 0-14

☐ 15-29

☐ 30-44

☐ 45-59

☐ 60+



Sum Of Total

13.07M

Avg. Of Total

55.03

Year

All

Death Cause

☐ Aids

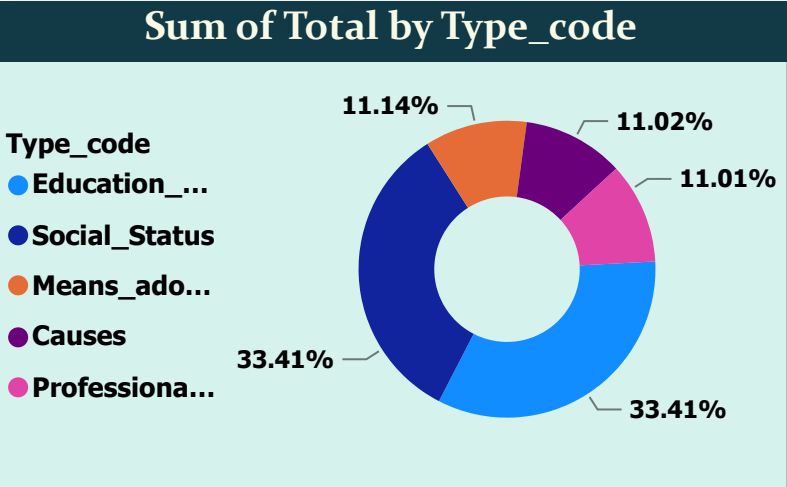
☐ cancer

☐ fire

☐ heart attack

☐ poison

☐ suicide

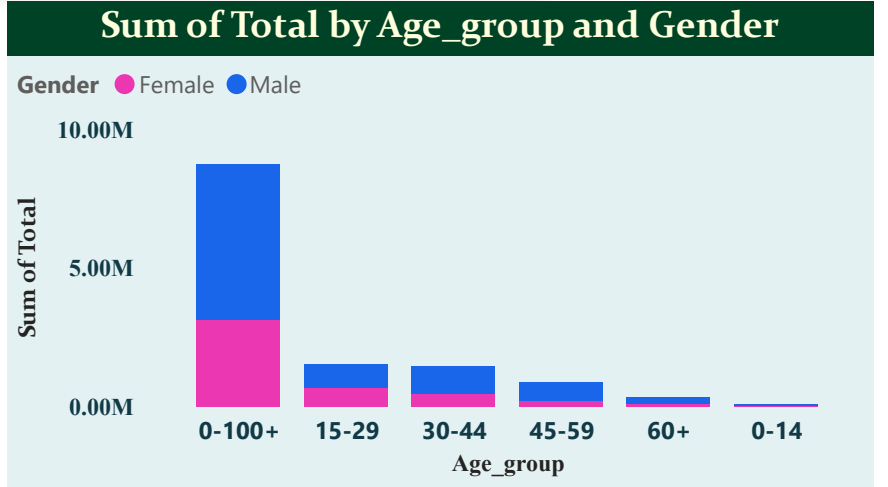


State

A & N Islands

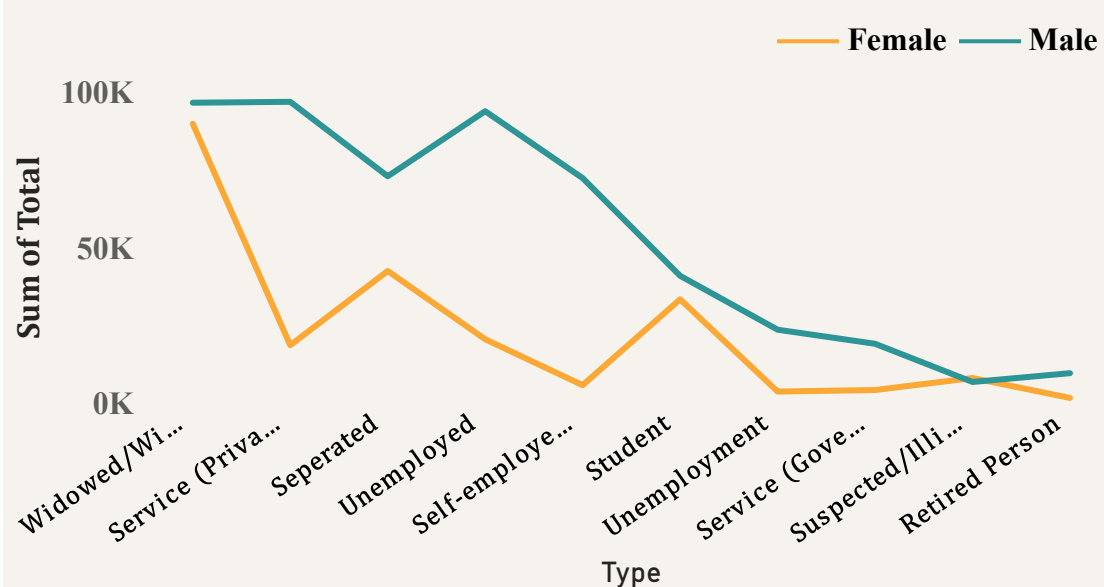
Cause Of Death

Aids

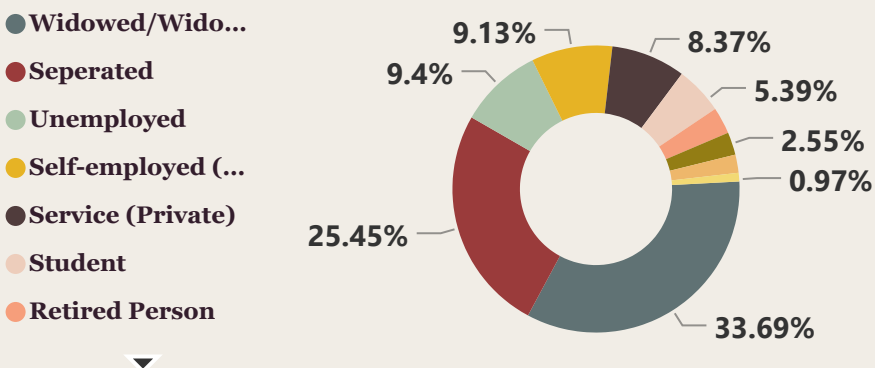


# TOP 10 CAUSES OF DEATH ANALYSIS OF DIFFERENT AGE GROUP

## Sum of Total



## Max of Total by Type



## GENDER

☒ Female  
☐ Male

## CAUSE OF DEATH

All

## CAUSE OF DEATH

Bankruptcy or Sud...

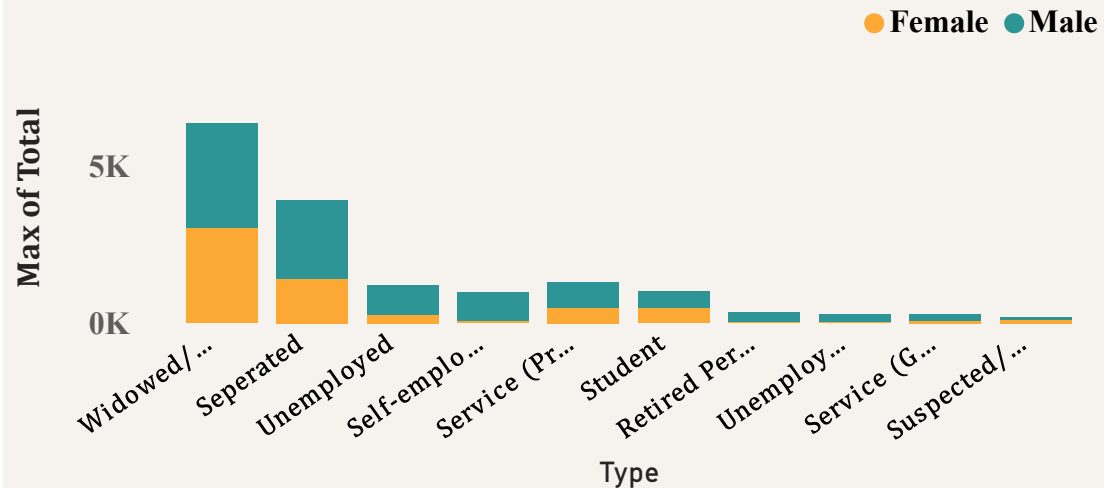
## GENDER

Female

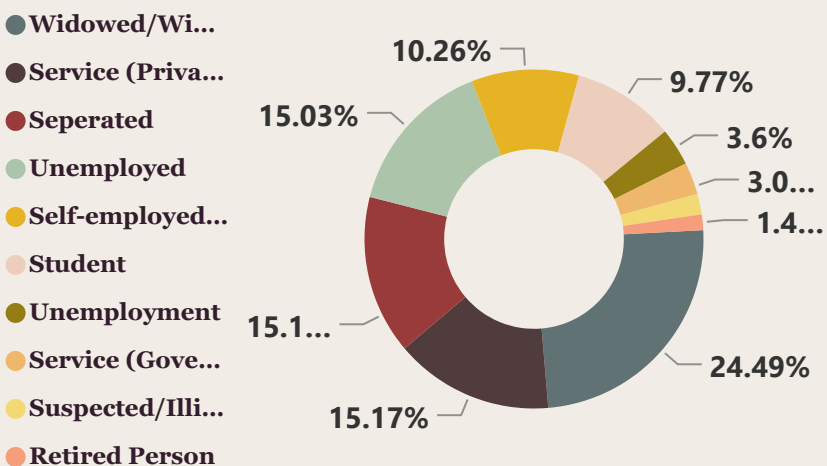
## AGE GROUP

All

## Max of Total



## Sum of Total



## SUM OF TOTAL

13M

## MAX OF TOTAL

63K

# DEATH ANALYSIS ACCORDING TO YEAR AND DEATH TYPE

Count of Type\_Code and Death by Year

