

Controls

CSV path

data/sentiment\_analysis.csv

Load dataset

Trend options

☒ Apply smoothing to trend

Rolling window size (points)

5

Drilldown & simulation

☒ Show drilldown table

☒ Enable short simulated stream

Stream delay (s)

0.40

Filters

Platform

Facebook × Instagram × Twitter ×

Twitter × Facebook ×

Sentiment

Positive × Neutral × Negative ×

Export

Download filtered CSV (all)

Quick stats

Rows: 499

Platforms: 5

499

Total comments

33.3%

Positive

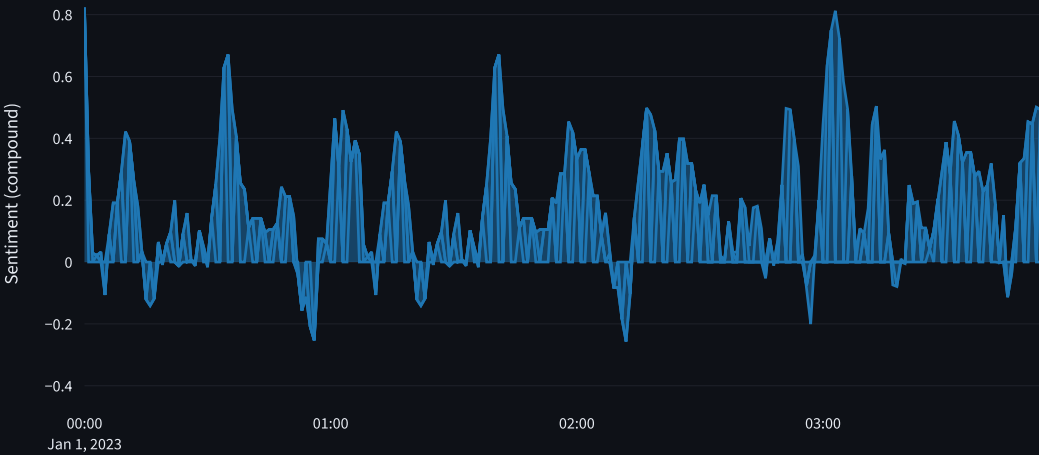
39.9%

Neutral

26.9%

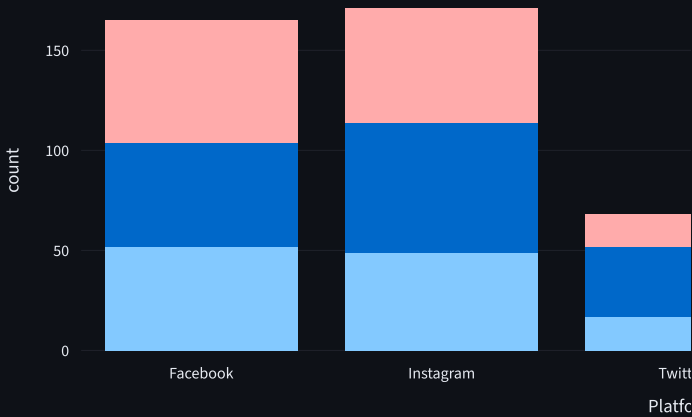
Negative

Sentiment Trend

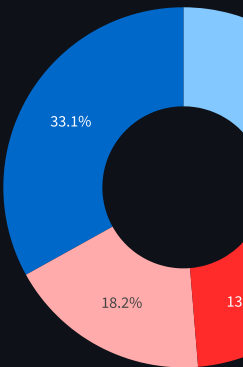


Platform Insights

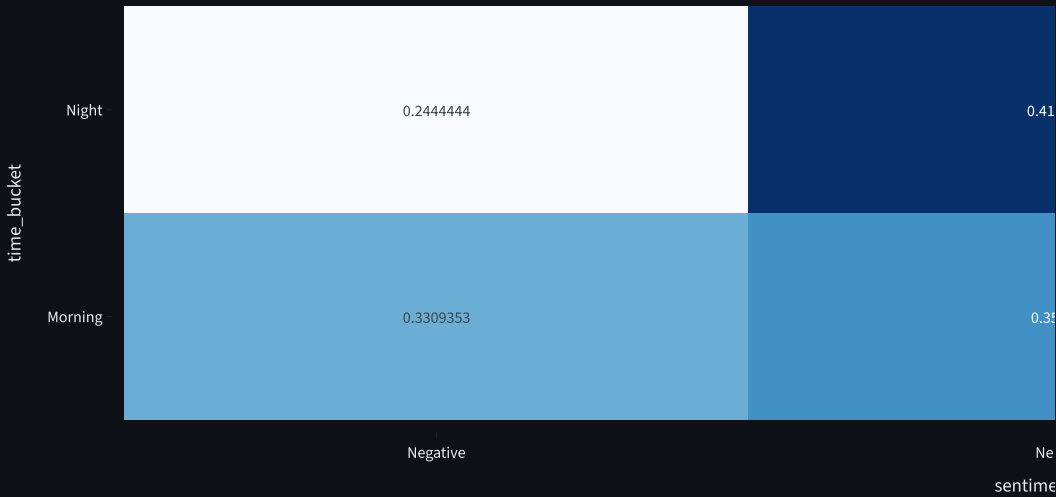
Sentiment distribution by platform



Platform volume

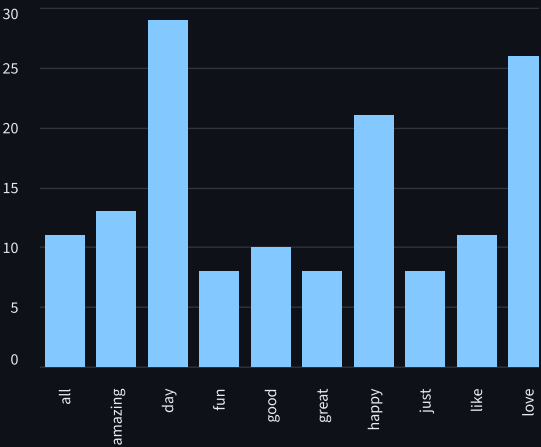


Time of Day vs Sentiment

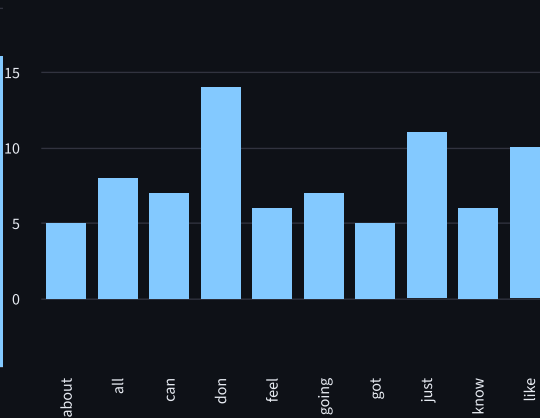


Keyword & Theme Insights

Top positive keywords



Top negative keywords



Comment Drilldown (click to expand)

Search text (contains)

Showing 499 rows (top 200)

	ts	Platform	sentiment_norm
498	2023-01-01 08:18:00	Instagram	Negative
497	2023-01-01 08:17:00	Twitter	Positive
496	2023-01-01 08:16:00	Facebook	Neutral
495	2023-01-01 08:15:00	Instagram	Negative
494	2023-01-01 08:14:00	Twitter	Negative
493	2023-01-01 08:13:00	Instagram	Neutral
492	2023-01-01 08:12:00	Facebook	Negative
491	2023-01-01 08:11:00	Instagram	Negative
490	2023-01-01 08:10:00	Twitter	Negative
489	2023-01-01 08:09:00	Instagram	Neutral
488	2023-01-01 08:08:00	Facebook	Negative

### Simulated Stream (developer drilldown)

\*\* Facebook \*\* — Positive — Haha I know, I cant handle the fame! and thank you!...

