

HR Attendance Dashboard

April, 2022

May, 2022

June, 2022

92.11%

Attendance %

26.77%

WFH %

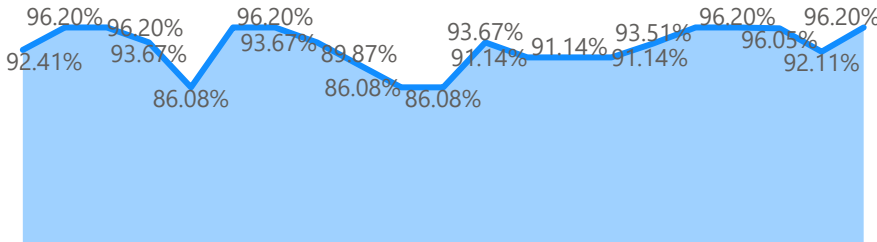
1.22%

SL %

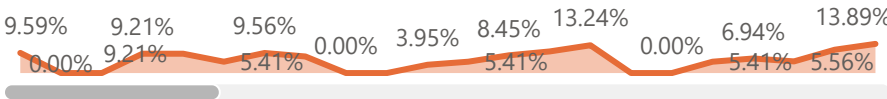
| Employee Code | Attendance % | Present Days | WFH % | SL % |
|---------------|--------------|--------------|---------|-------|
| Atq -485 | 52.38% | 11 | 100.00% | 0.00% |
| Atq -484 | 97.69% | 127 | 18.90% | 0.00% |
| Atq -476 | 93.18% | 41 | 43.90% | 3.41% |
| Atq -475 | 96.92% | 126 | 19.84% | 1.54% |
| Atq -472 | 91.74% | 100 | 21.00% | 1.83% |
| Atq -470 | 98.46% | 64 | 48.44% | 0.00% |
| Atq -468 | 93.85% | 61 | 16.39% | 3.08% |
| Atq -467 | 90.77% | 118 | 16.10% | 1.92% |
| Atq -462 | 100.00% | 65 | 13.85% | 0.00% |
| Atq -461 | 89.66% | 78 | 29.49% | 1.72% |
| Atq -459 | 96.55% | 81 | 29.29% | 1.15% |

| Employee Code | 1 | 2 | 3 | 4 | 5 | 6 | 7 | 8 | 9 | 10 |
|---------------|-----|------|-----|-----|-----|-----|-----|-----|-----|-----|
| Atq -485 | WFH | WO | WO | WFH | WFH | WFH | WFH | WFH | WO | WO |
| Atq -484 | P | P | P | P | P | HPL | P | P | P | P |
| Atq -476 | P | P | HSL | WFH | WFH | P | P | P | P | P |
| Atq -475 | P | P | P | P | P | P | P | P | P | P |
| Atq -472 | P | HWFH | BL | P | P | P | P | P | P | LWP |
| Atq -470 | LWP | P | P | P | P | P | P | P | WFH | P |
| Atq -468 | P | P | P | P | P | P | P | P | P | P |
| Atq -467 | HSL | P | P | HSL | P | P | P | P | P | P |
| Atq -462 | P | P | P | P | P | P | P | P | P | P |
| Atq -461 | HPL | P | HSL | HPL | HPL | HPL | HPL | HPL | P | P |
| Atq -459 | P | P | P | P | P | P | P | P | P | P |

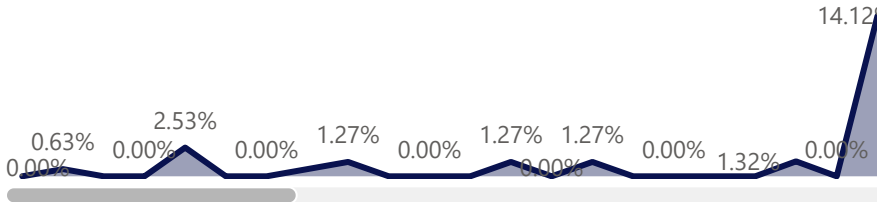
Attendance % by Date



WFH % by Date



SL % by Date



| Attendance Key | Full Form |
|----------------|---------------------------------|
| WFH | Work from home |
| WO | Weekly Off |
| SL | Sick Leave |
| P | Present |
| PL | Paid Leave |
| ML | Menstrual Leave |
| LWP | Leave without pay |
| HO | Holiday Off |
| HWFH | Half Work From Home |
| HSL | Half day SL |
| HPL | Half day PL |
| HML | Half Day ML |
| HLWP | Half day Leave without pay |
| HFFL | Half Day Floting festival leave |
| HBRL | Half Bereavement Leave |
| FFL | Floting festival leave |
| BL | Birthday Leave |
| BRL | Bereavement Leave |