



BANKING DASHBOARD

Loan Analysis

Deposit Analysis

Summary

1995 1996 1999 2000 2001 2002 2003 2004 2005 2006 >

Female

Male

Total Clients

3000



Total Loan

4.38bn



Total Deposit

3.77bn



Total Fees

513.92M



Total CC Amount

9.53M



Saving Account Amount

698.73M



1995	1996	1999	2000	2001	2002	2003	2004	2005	2006	2007	2008	2009	2010	2011	2012	2013	2014	2015	2016	>
------	------	------	------	------	------	------	------	------	------	------	------	------	------	------	------	------	------	------	------	---

Total Loan

4.38bn 

Bank Loan

1.77bn 


Business Lending

2.60bn 

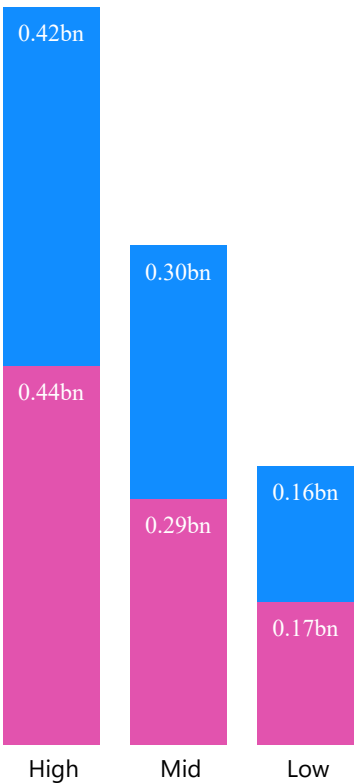
Credit Cards

4391 

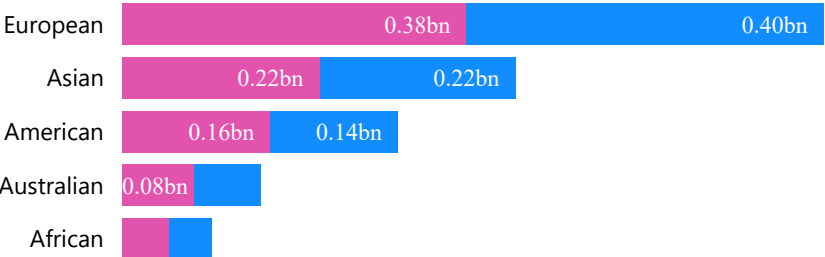
Bank Loans by Income Group



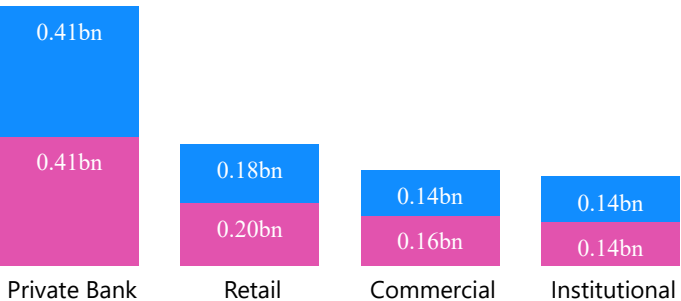
Bank Loans by Fee Category



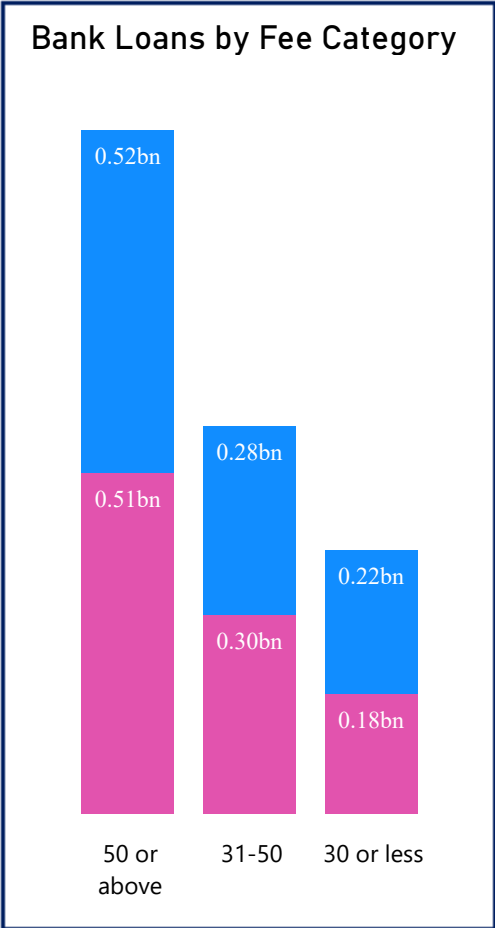
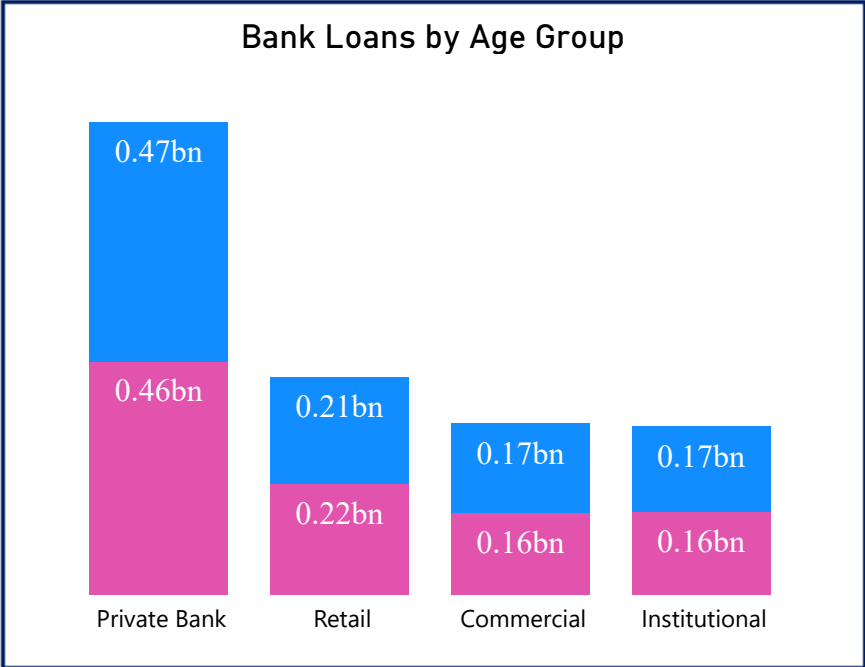
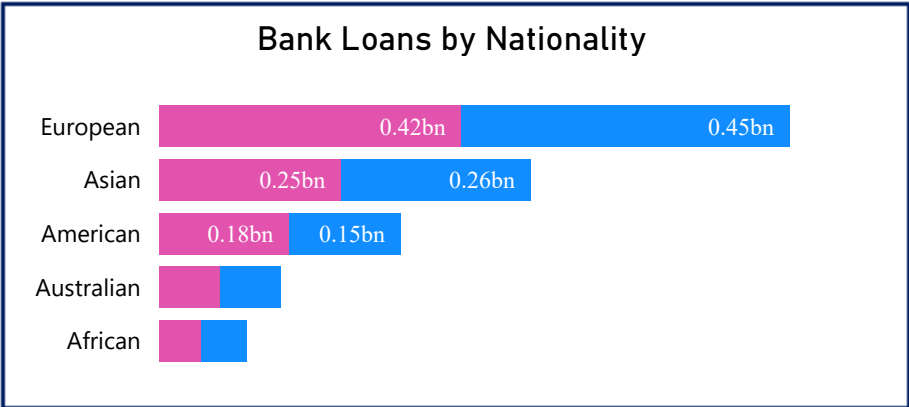
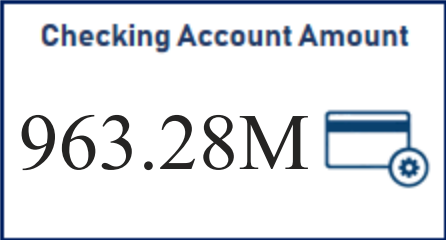
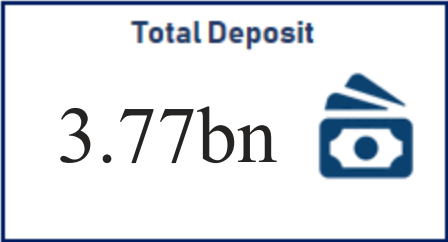
Bank Loans by Nationality



Bank Loans by BR



1995	1996	1999	2000	2001	2002	2003	2004	2005	2006	2007	2008	2009	2010	2011	2012	2013	2014	2015	2016	>
------	------	------	------	------	------	------	------	------	------	------	------	------	------	------	------	------	------	------	------	---



[Home](#)[Loan Analysis](#)[Deposit Analysis](#)[Summary](#)[Male](#)[Female](#)

1995

1996

1999

2000

2001

2002

2003

2004

2005

2006

2007

2008

2009

2010

2011

2012

2013

2014

2015

2016

>

Total Clients

3000



Total Loan

4.38bn



Bank Loan

1.77bn



Business Lending

2.60bn



Total Deposit

3.77bn



Total Fees

513.92M



Bank Deposit

2.01bn



Checking Account Amount

963.28M



Total CC Amount

9.53M



Saving Account Amount

698.73M



Foreign Currency Amount

89.65M



Average Age

51.04

