

Super Store Sales Dashboard

Furniture

Office Supplies

Technology

Cards

COD

Online

5901

Total Orders

175K

Total Profit

22K

Sold Quantity

2M

Total Sales

17

Total Products

287

Total Return

5%

Return Rate

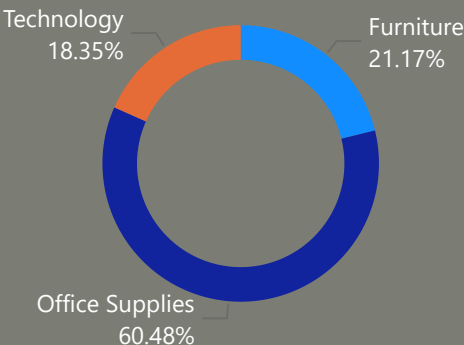
Central

South

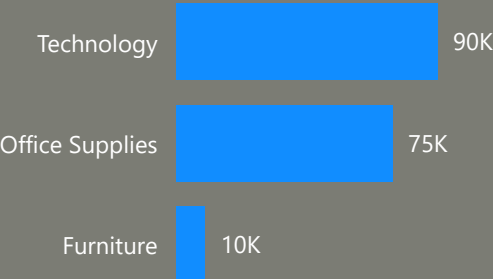
East

West


Orders by Category



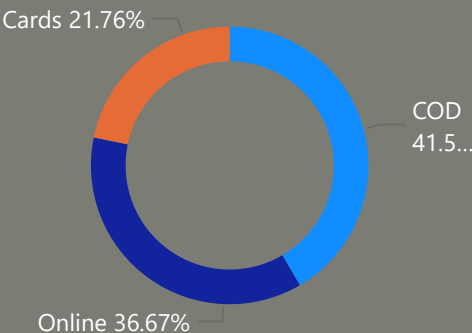
Profit by Category



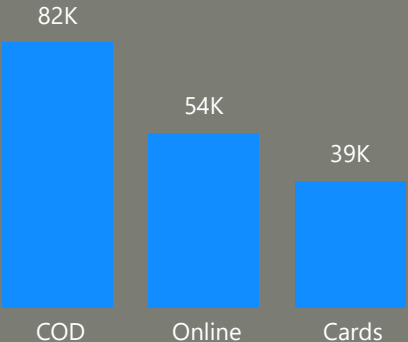
Sales by Category



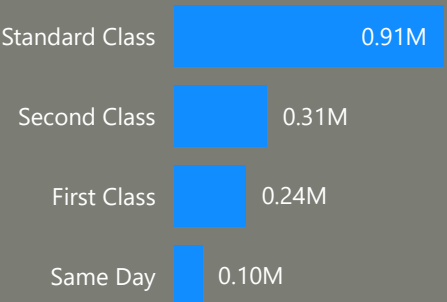
Orders by Payment Mode



Profit by Payment Mode

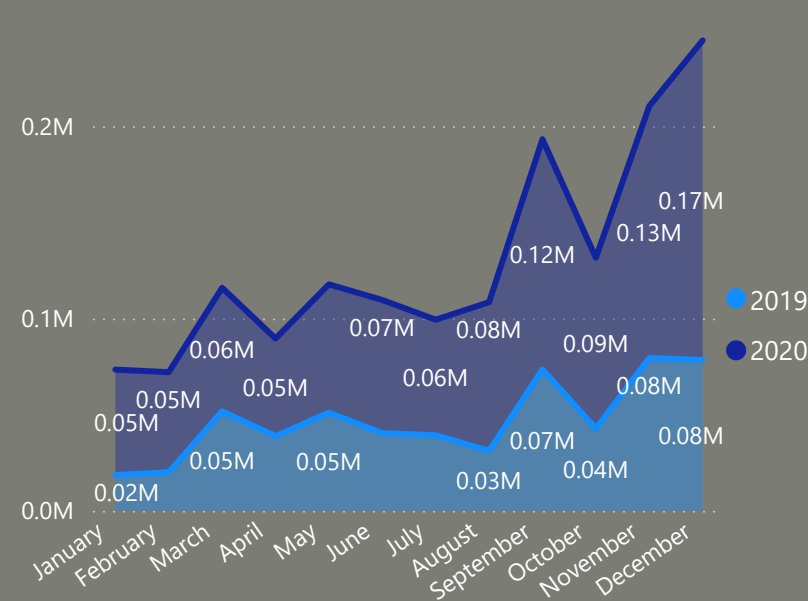


Sales by Ship Mode

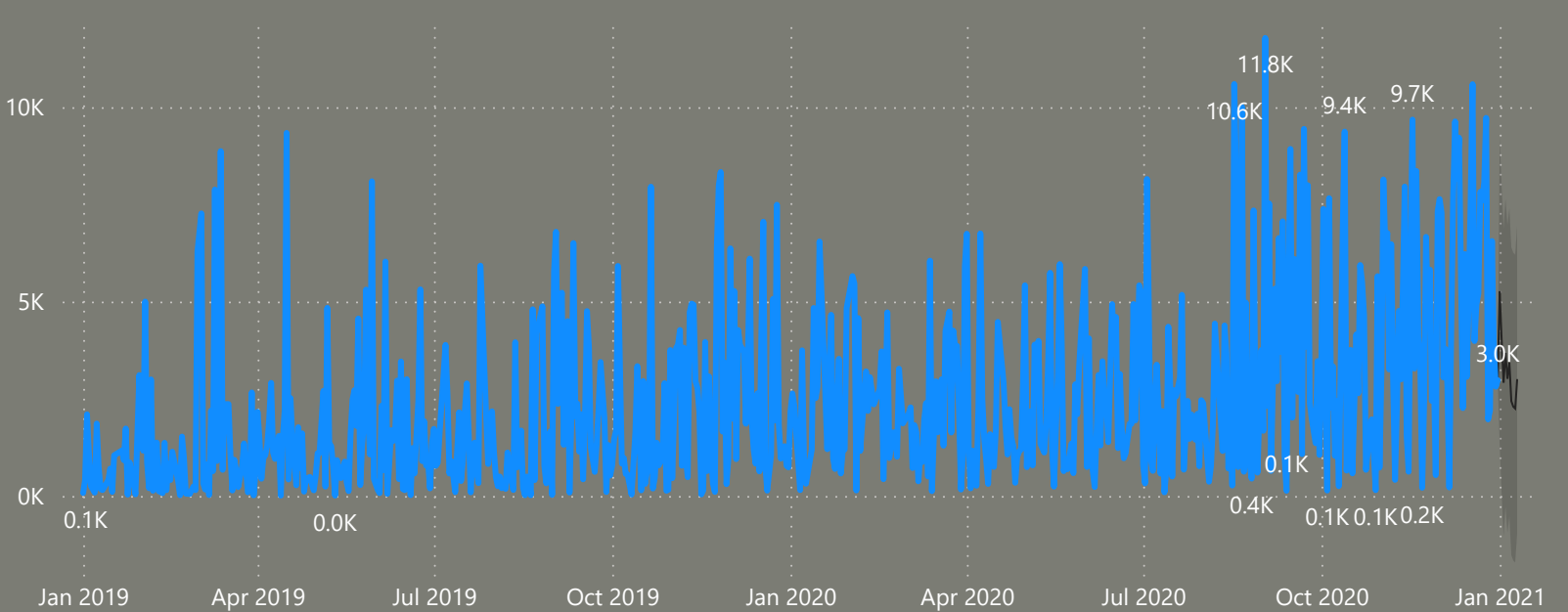


Category	Quantity	Profit	Return Rate
☐ Furniture	4631	10,006.61	70
Bookcases	474	-342.89	7
Chairs	1288	13,406.70	19
Furnishings	2133	8,034.43	32
Tables	736	-11,091.64	12
☐ Office Supplies	13625	74,797.25	165
Appliances	1050	13,166.61	18
Art	1779	3,635.93	17
Binders	3670	17,885.38	46
Envelopes	463	3,508.51	7
Fasteners	540	598.42	6
Labels	811	2,937.22	10
Paper	3074	21,112.38	35
Storage	1830	13,607.09	21
Supplies	408	-1,654.28	5
☐ Technology	4061	90,458.25	52
Accessories	1761	25,336.65	18
Copiers	142	42,774.58	2
Machines	250	38.10	3
Phones	1908	22,308.92	29
Total	22317	175,262.11	287

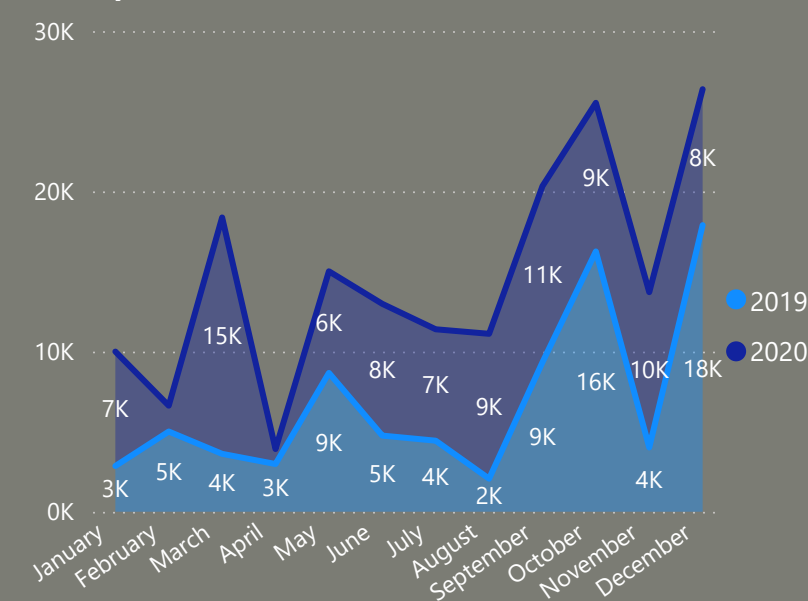
Sales by Year



Day Wise Sales Forecasting



Profit by Year



Sales Forecasting

