




Select all

Canada

Mexico

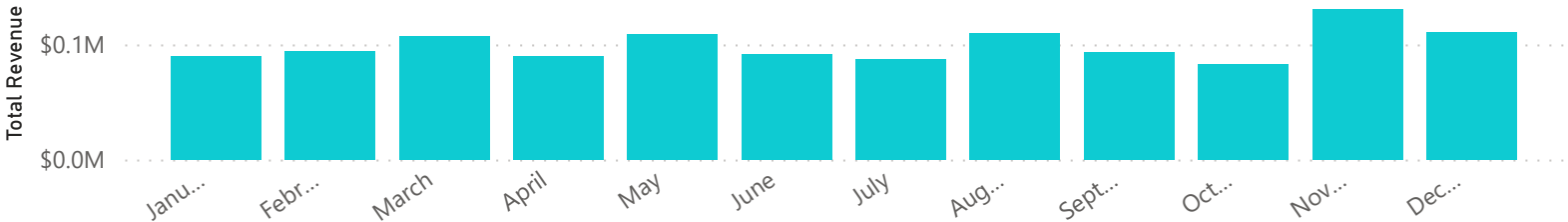
USA

store\_city ● Salem ● Tacoma ● Seattle ● Portland ● Los Angeles

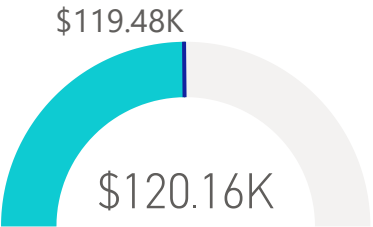


product_brand	Total Transactions	Total Profit	Profit Margin	Return Rate
Hermanos	8071	\$33,167.27	58.54%	1.11%
Tell Tale	7694	\$29,925.59	58.04%	1.00%
Ebony	7685	\$29,749.45	59.82%	0.95%
Tri-State	7438	\$29,064.76	58.90%	1.02%
High Top	7153	\$28,502.83	60.39%	1.01%
Nationeel	6499	\$27,446.16	60.47%	1.11%
Fast	6188	\$24,746.78	61.05%	1.09%
Fort West	6175	\$23,951.11	59.79%	0.92%
Horatio	6121	\$25,589.28	58.44%	1.25%
Best Choice	6000	\$25,901.32	60.60%	0.84%
Sunset	5856	\$20,802.99	60.49%	1.04%
Red Wing	5806	\$23,623.72	59.37%	1.09%
Big Time	5797	\$23,710.27	60.26%	0.97%
Carrington	5622	\$21,467.59	59.52%	0.89%
Cormorant	5382	\$22,502.22	61.52%	0.90%
High Quality	5323	\$24,007.67	60.00%	1.03%
BBB Best	5254	\$19,374.93	62.10%	0.90%
Imagine	5225	\$21,741.70	61.51%	0.98%
Denny	5223	\$23,049.58	58.07%	0.91%
Golden	5218	\$19,403.25	58.71%	0.91%
PigTail	5180	\$17,338.44	60.68%	0.96%
Super	5120	\$19,600.20	60.66%	0.94%
Landslide	4951	\$15,986.58	58.63%	0.97%
Plato	4912	\$18,502.64	63.55%	1.04%
CDR	4574	\$18,007.91	59.03%	1.00%
Better	4073	\$13,192.66	61.14%	1.04%
Just Right	3906	\$14,248.77	59.54%	0.87%
Pleasant	3757	\$14,965.64	60.19%	0.98%
Carlson	3724	\$15,266.33	61.09%	1.08%
Bravo	3689	\$16,321.52	59.01%	0.85%
Total	167616	\$661,159.16	59.93%	0.99%

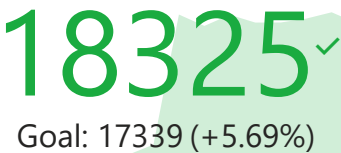
Weekly Revenue Trending



Revenue vs. Target



Current Month Transaction



Current Month Profit



Current Month Return



## PERFORMANCE NOTES:

- 🔖 **Overall** Performance
- 🔖 **Portland** hits 1,000 sales in December!
- 🔖 **Mexico** has the worst Return Rate in December (27% increase)
- 🔖 **Plato** has the highest Profit Margin in **Canada**