

57M

Total Revenue

8M

Interest Earned

Credit Card Transaction Report

667K

Trans Count

46M

Trans Amount

Q4

Q3

Q2

Q1

Gold

Silver

Blue

Platinum

Low

Med

High

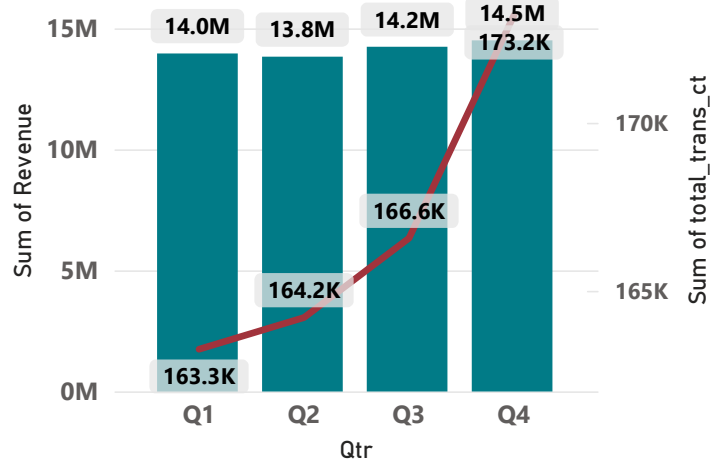
F

M

Week start date

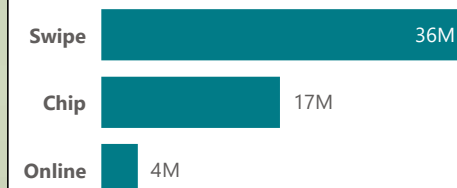
All

Qtr Revenue and Total Trans Count

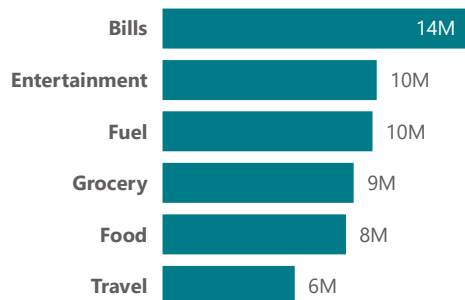


Card Category	Revenue	Total Trans Amt	Interest Earned
Blue	4,71,88,733	3,78,40,749	66,14,294
Silver	56,59,121	46,47,596	8,21,935
Gold	25,33,683	20,91,362	3,84,756
Platinum	11,35,608	9,53,314	1,61,629
Total	5,65,17,145	4,55,33,021	79,82,614

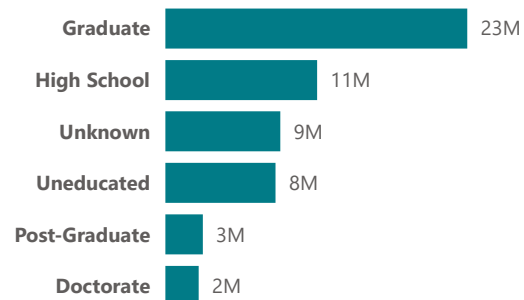
Revenue by Card Category



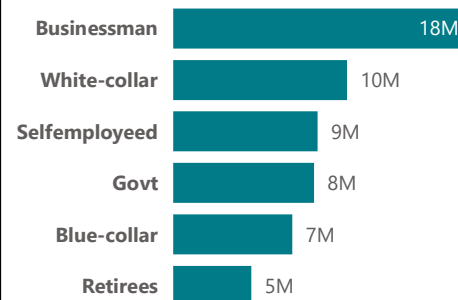
Revenue by Expenditure type



Revenue by Education



Revenue by Customer Job



Revenue by Card Category

