

Retail Sales Dashboard - Q1 2019

Customer type

- ☐ Member
- ☐ Normal

Product line

- ☐ Electronic accessories
- ☐ Fashion accessories
- ☐ Food and beverages
- ☐ Health and beauty
- ☐ Home and lifestyle
- ☐ Sports and travel

Sum of Total

322.97K

Sum of Quantity

6K

Sum of gross income

15.38K

City

- ☐ Mandalay
- ☐ Naypyitaw
- ☐ Yangon

Date

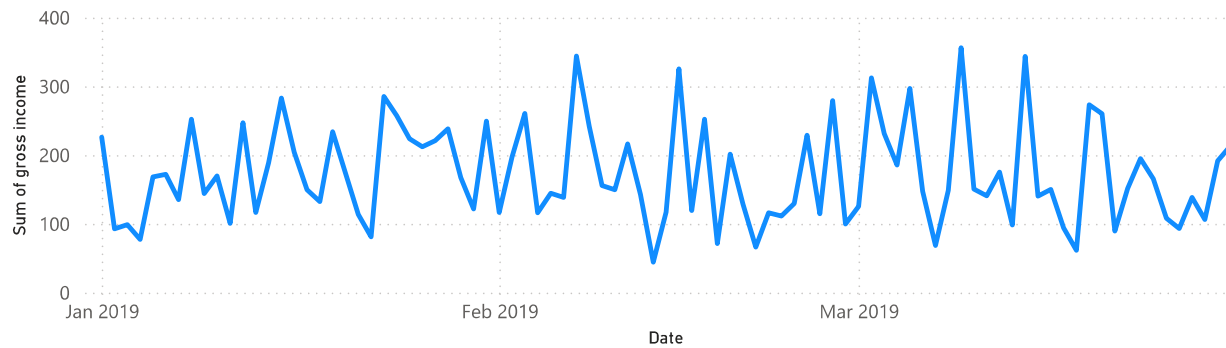
1/1/2019

3/30/2019

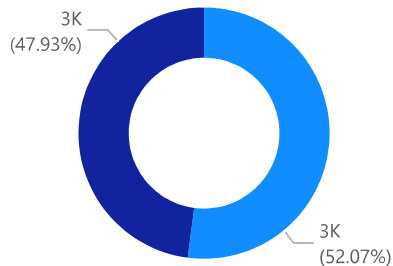
Branch

- ☐ A
- ☐ B
- ☐ C

Sum of gross income by Date

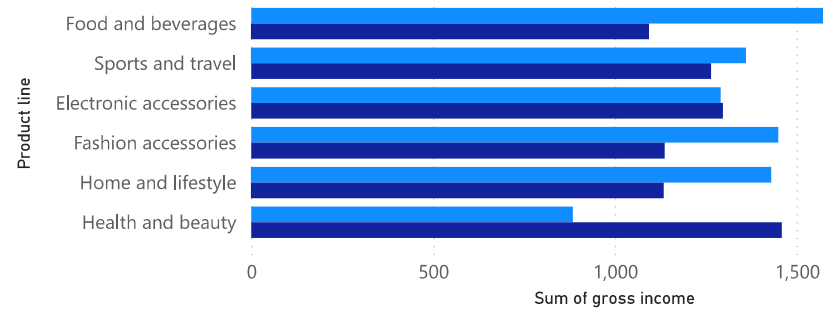


Sum of Quantity by Gender



Sum of gross income by Product line and Gender

Gender ● Female ● Male



Sum of gross income by Branch

