



BANK LOAN REPORT | SUMMARY

Summary

OverView

Details

State

All

Grade

All

Purpose

All

Total Loan Applications

38.6K

MTD
4.3K

MOM
6.9%

Total Funded Amount

\$435.8M

MTD
\$54.0M

MOM
13.0%

Total Amount Received

\$473.1M

MTD
\$58.1M

MOM
15.8%

Average Interest Rate

12.0%

MTD
12.4%

MOM
3.5%

Average DTI

13.3%

MTD
13.7%

MOM
2.7%

GOOD LOAN ISSUED

86.2%

Good Loan Application

33.2K

Good Loan Funded Amount

\$370.2M

Good Loan Received Amount

\$435.8M

BAD LOAN ISSUED

13.8%

Bad Loan Application

5.3K

Bad Loan Funded Amount

\$65.5M

Bad Loan Received Amount

\$37.3M

LOAN STATUS

Loan Status	Total Loan Applications	Total Funded Amount	Total Amount Received	MTD Funded Amount	MOM Total Amount Received	Average Interest Rate	Avg DTI
Current	1098	\$1,88,66,500	\$2,41,99,914	\$39,46,625	32.73%	15.10%	14.72%
Charged Off	5333	\$6,55,32,225	\$3,72,84,763	\$87,32,775	33.30%	13.88%	14.00%
Fully Paid	32145	\$35,13,58,350	\$41,15,86,256	\$4,13,02,025	12.72%	11.64%	13.17%
Grand Total	38576	\$43,57,57,075	\$47,30,70,933	\$5,39,81,425	15.84%	12.05%	13.33%





BANK LOAN REPORT | OVERVIEW

Summary


OverView

Details


Select Measure 

Total Amount Re... 


State

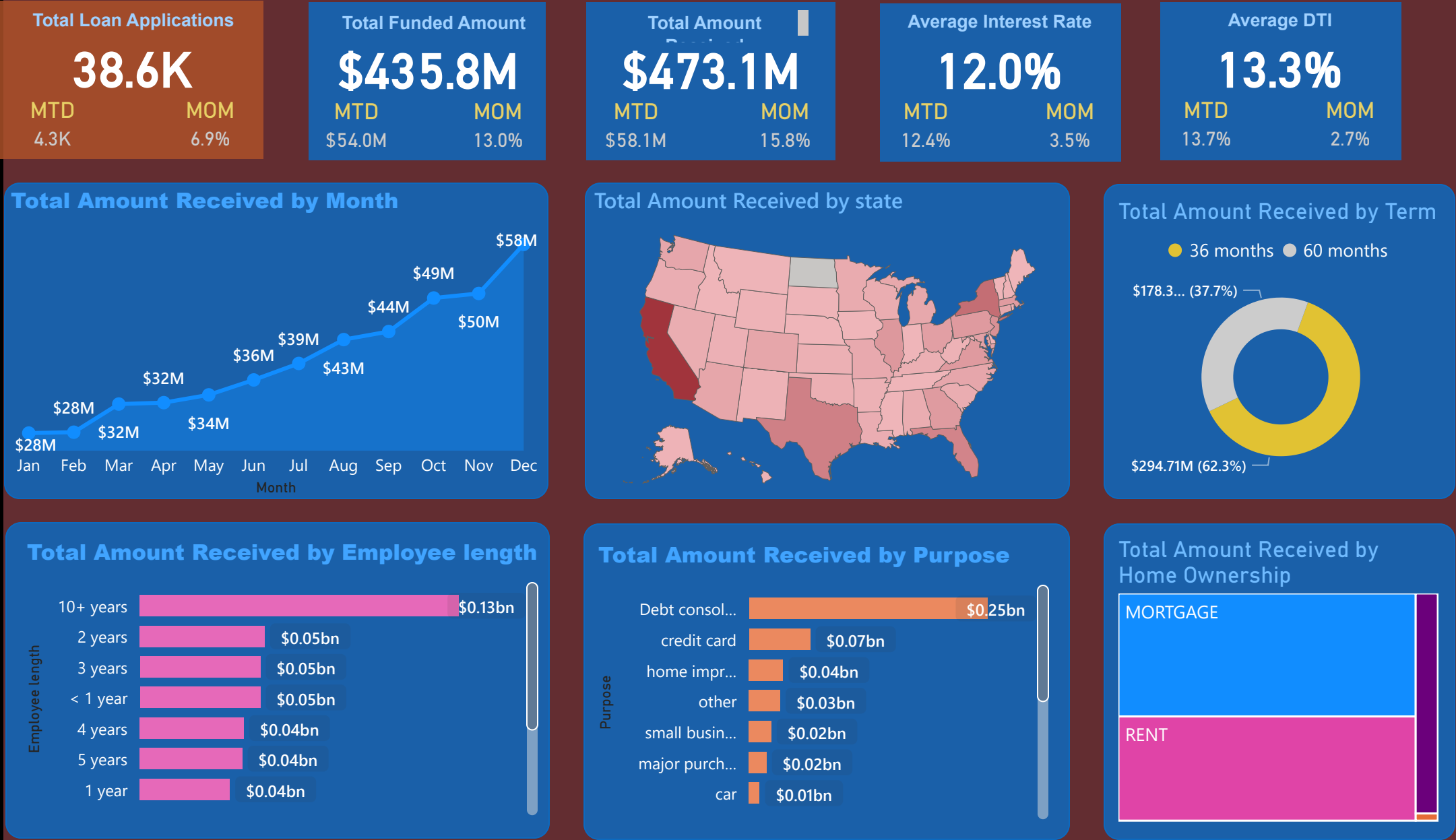
All 

Grade

All 

Good Vs Bad Loan

All 





BANK LOAN REPORT | DETAILS

Total Loan Applications

38.6K

MTD

4.3K

MOM

6.9%

Total Funded Amount

\$435.8M

MTD

\$54.0M

MOM

13.0%

Total Amount

\$473.1M

MTD

\$58.1M

MOM

15.8%

Average Interest Rate

12.0%

MTD

12.4%

MOM

3.5%

Average DTI

13.3%

MTD

13.7%

MOM

2.7%

Summary

OverView

Details

State

All

Grade

All

Good Vs Bad Loan

All

id	Purpose	Home_Ownership	Grade	Sub_Grade	Issue_Date	Funded Amount	Intrate	Installment	Amount Received
61390	credit card	MORTGAGE	A	A5	10 February 2021	\$4,000	0.08	125.13	\$4,452
67503	Debt consolidation	MORTGAGE	A	A4	09 October 2021	\$10,000	0.09	316.11	\$11,280
68163	small business	MORTGAGE	A	A3	10 February 2021	\$3,000	0.07	92.82	\$3,342
68381	Debt consolidation	RENT	A	A5	08 March 2021	\$6,625	0.09	209.54	\$7,542
69001	credit card	MORTGAGE	A	A5	09 September 2021	\$15,000	0.09	476.58	\$17,136
69251	other	MORTGAGE	A	A3	08 May 2021	\$6,000	0.08	188.02	\$6,784
69828	other	OWN	A	A5	08 March 2021	\$15,000	0.09	474.42	\$17,208
69990	credit card	RENT	A	A5	10 February 2021	\$15,500	0.08	484.85	\$17,438
84918	other	MORTGAGE	A	A2	07 September 2021	\$5,000	0.07	155.38	\$5,200
88854	house	RENT	A	A2	07 August 2021	\$5,000	0.07	155.38	\$5,174
90376	other	MORTGAGE	A	A2	07 July 2021	\$5,000	0.07	155.38	\$5,174
90395	Debt consolidation	MORTGAGE	A	A4	07 July 2021	\$5,000	0.08	156.84	\$5,272
90966	home improvement	MORTGAGE	A	A2	07 July 2021	\$5,000	0.07	155.38	\$5,174
92187	home improvement	MORTGAGE	A	A4	07 July 2021	\$2,500	0.08	78.42	\$2,823
92440	vacation	MORTGAGE	A	A2	07 July 2021	\$5,000	0.07	155.38	\$5,594
92507	credit card	OWN	A	A2	07 July 2021	\$5,000	0.07	155.38	\$5,594
92676	home improvement	MORTGAGE	A	A4	07 July 2021	\$5,000	0.08	156.84	\$5,646
93061	Debt consolidation	MORTGAGE	A	A2	07 July 2021	\$5,000	0.07	155.38	\$5,594