

blink*i*

indias last minute app

\$1.20M

Total Sales



\$141

Average Sales



8523

No of Items



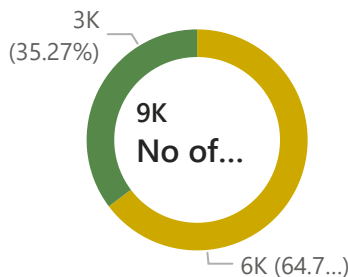
3.9

Avg Rating



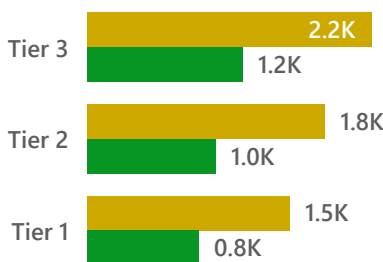
No of Items by Item Fat Content

Fat... ● Low Fat ● Regular



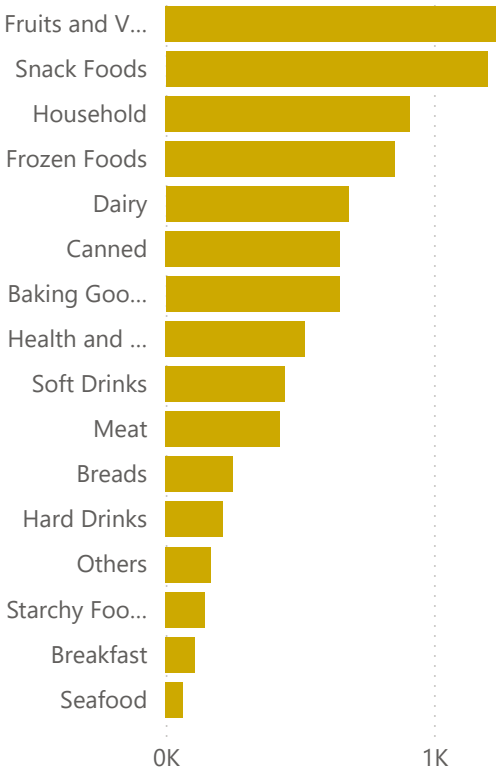
FAT BY OUTLET

Item ... ● Low Fat ● Regular



ITEM TYPE

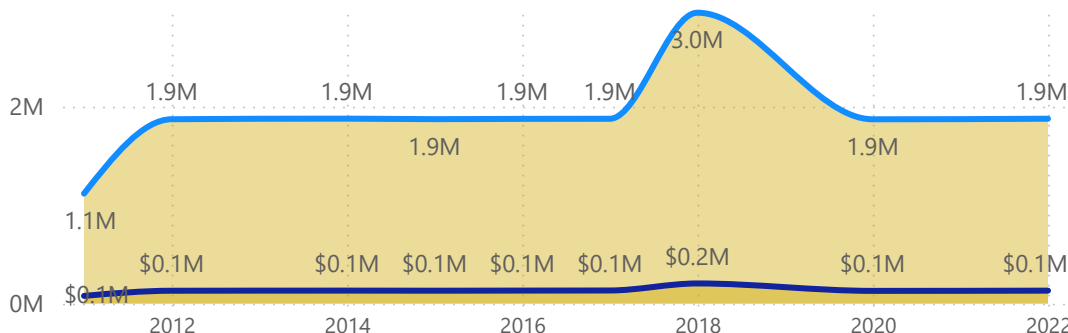
Item Type



No of Items

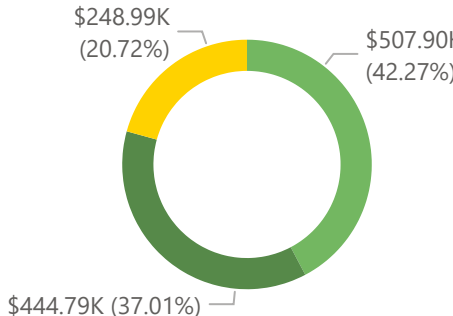
OUTLET ESTABLISHMENT

● Sum of Outlet Establishment Year ● Total Sales

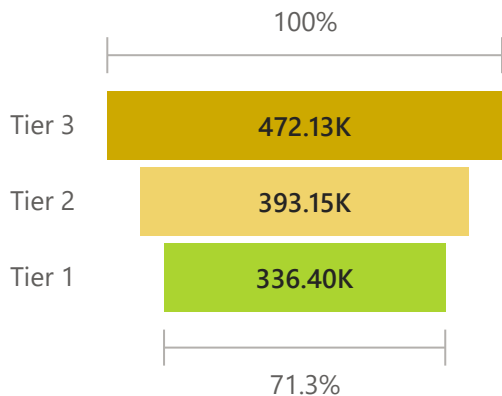


Outlet Size

Fat C... ● Medium ● Small ● High



Outlet Location



Outlet Type	Total Sales	ITEM VISIBILITY	Average Sales	No of Items	Avg Rating
Supermarke t Type2	\$1,31,477.78	56.62	\$141.678638362069	928	3.93
Supermarke t Type1	\$7,87,549.89	338.65	\$141.2138950690335	5577	3.92
Grocery Store	\$1,51,939.15	113.57	\$140.2946897506925	1083	3.93
Supermarke t Type3	\$1,30,714.67	54.80	\$139.8017910160428	935	3.91
Total	\$12,01,681.47	563.64	\$140.9927833861317	8523	3.92