

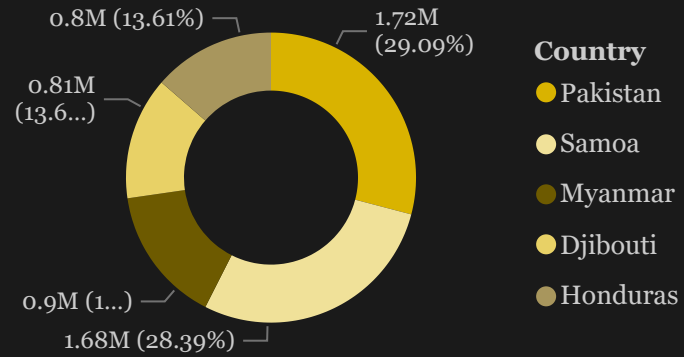
NEXT




# Analyzing Amazon Sales Data



## Top 5 Countries By Average Of Total Profit



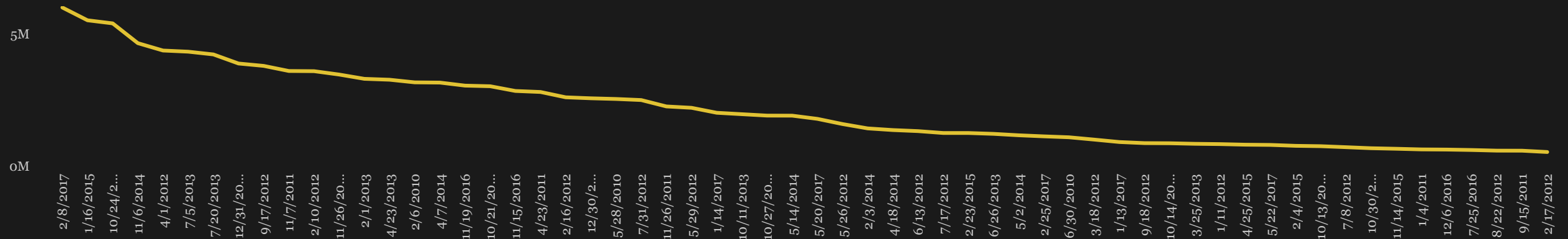
## Average of Total Profit by Sales Channel



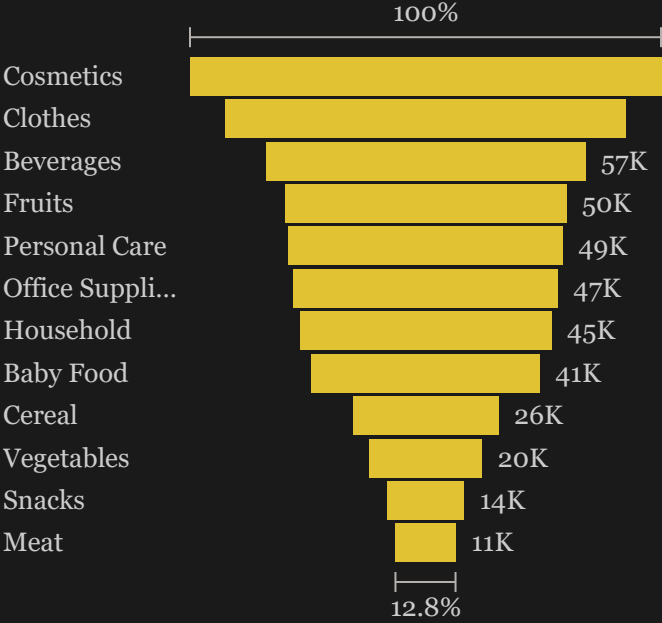
### Region

- ☐ Asia
- ☐ Australia and Oceania
- ☐ Central America and the Caribbean
- ☐ Europe
- ☐ Middle East and North Africa
- ☐ North America
- ☐ Sub-Saharan Africa

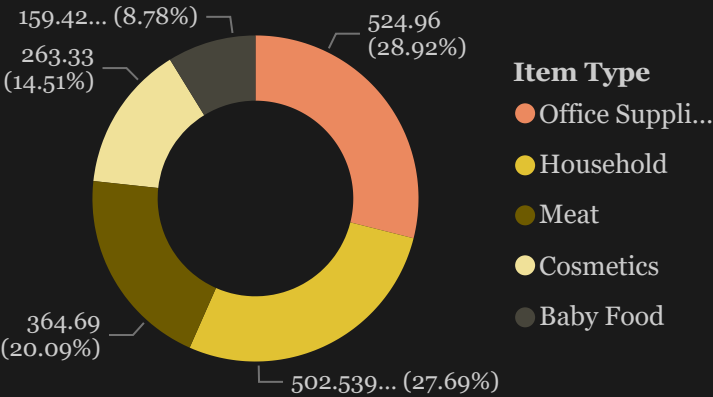
## Average of Total Revenue by Order Date



### Most Sold Items



### Top 5 Costly Items

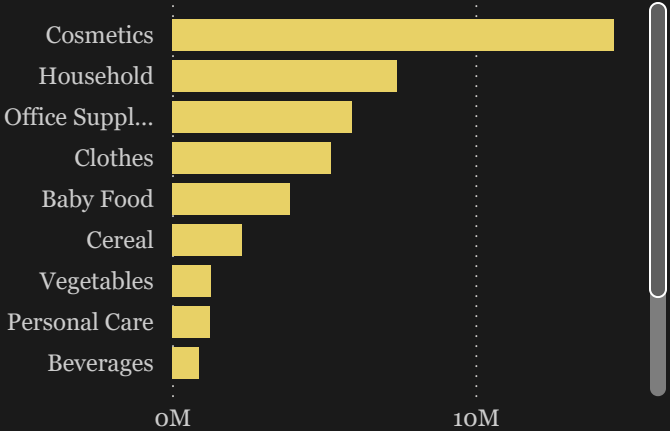


Total Units Sold  
**513K**

Distinct Item Types  
**12**

Total Profit  
**44.17M**

### Most Profitable Items



### Region

- ☐ Asia
- ☐ Australia and Oceania
- ☐ Central America and the Caribbean
- ☐ Europe
- ☐ Middle East and North Africa
- ☐ North America
- ☐ Sub-Saharan Africa

### Top 5 Countries Selling Max Units

