

blinkit

India's Last Minute

Outlet Location Ty...

All

Outlet Size

All

Item Type

All

\$1.20M

TOTAL SALES



\$141

AVERAGE SALES



8523

NUMBER OF ITEMS



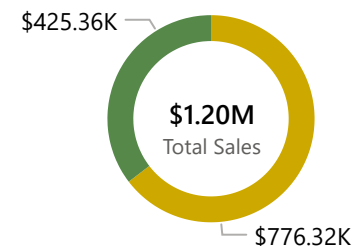
3.9

AVERAGE RATING



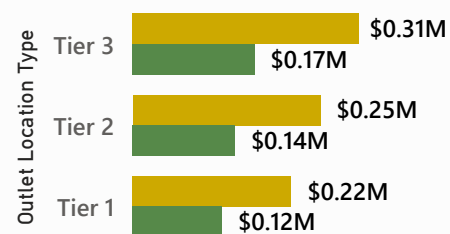
FAT CONTENT

Low Fat Regular

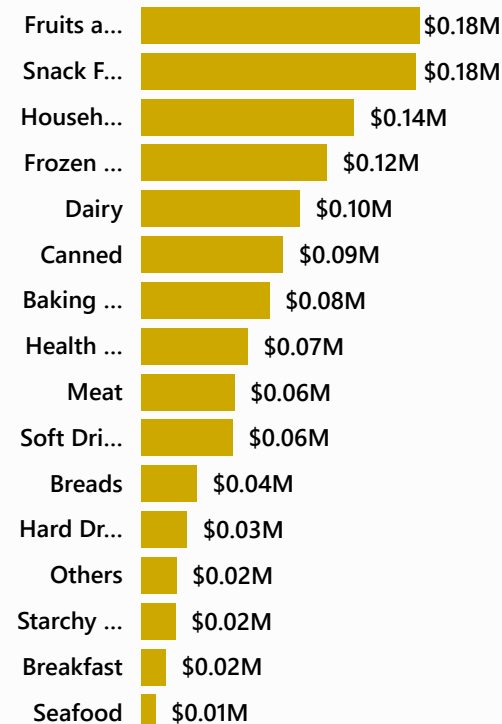


FAT BY OUTLET

Low Fat Regular



ITEM TYPE



OUTLET ESTABLISHMENT

\$250K

\$200K

\$150K

\$100K

\$50K

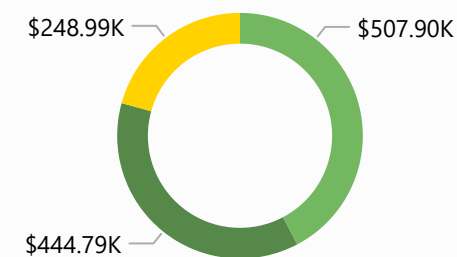
2010

2015

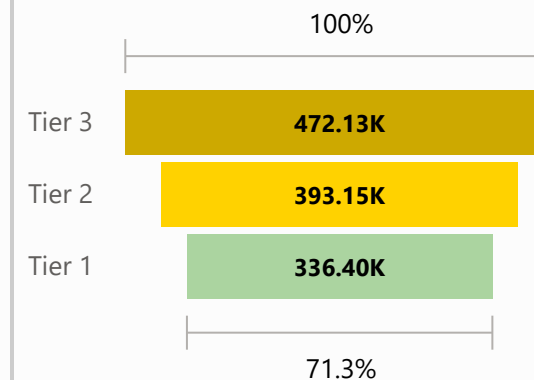
2020

OUTLET SIZE

Medium Small High



OUTLET LOCATION



OUTLET TYPE

| Outlet Type | Total Sales | Number of Items | Average Sales | Average Rating | Item Visibility |
|-------------------|-------------|-----------------|---------------|----------------|-----------------|
| Grocery Store | \$151.94K | 1083 | \$140 | 3.93 | 113.57 |
| Supermarket Type1 | \$787.55K | 5577 | \$141 | 3.92 | 338.65 |
| Supermarket Type2 | \$131.48K | 928 | \$142 | 3.93 | 56.62 |
| Supermarket Type3 | \$130.71K | 935 | \$140 | 3.91 | 54.80 |