

## GENERAL REPAIR FIRM ANALYSIS REPORT

On the first page you can find general information about this report file.

From the second page to seventh you can find fact table with all main data in Repair Firm Storage.

From the eighth to the eleventh page you can find simplified data tables for all three business tasks.

From the twelfth to eighteenth page you can find diagrams for business analysis task 1.

From the nineteenth to twentieth page you can find diagrams for business analysis task 2.

On the twenty one page you can find diagram for business analysis task 3.

## ALL REPAIRS TABLE

Start Date	End Date	Name	Repair Count	Total Hours	Service Total Price	Relation To Total Contract Hours	Relation To Total Contract Price	Employee Count
2023-02-26	2023-03-03	Minimal stair repair	1	120	7500	0,0893	2	4
2022-12-31	2023-01-04	Minimal window frame repair	3	96	43500	0,0714	9	1
2022-12-31	2023-01-06	Entrance door lock repair	3	144	3000	0,0632	0	4
2022-12-30	2023-01-04	Kitchen plumbing system repair	5	120	25000	0,0862	3	2
2023-02-19	2023-02-23	Lamp installation	2	96	3000	0,0690	0	2
2023-01-03	2023-01-04	Air conditioner installation	1	24	2500	0,0172	0	2
2023-02-13	2023-02-14	Bedroom renovation	1	24	12000	0,0104	5	2
2023-03-15	2023-03-22	Cosmetic kitchen renovation	4	168	20000	0,0473	5	2
2023-02-10	2023-02-17	Kitchen unit renovation	1	168	12500	0,0473	3	2
2023-01-28	2023-02-03	High-tech room renovation	5	144	177500	0,0405	42	2
2022-12-30	2022-12-30	Ceiling renovation in the master bedroom	3	0	28500	0,0000	32	4
2022-12-24	2022-12-27	Ceiling renovation in the master bedroom	4	72	38000	0,0400	42	4
2023-01-11	2023-01-11	Ceiling renovation in the master bedroom	5	0	47500	0,0000	4	2
2023-02-27	2023-03-06	Balcony renovation	4	168	98000	0,0625	7	2

2022-12-26	2022-12-31	New wallpaper installation in the bedroom	5	120	15000	0,0446	1	4
2023-02-18	2023-02-24	High-tech room renovation	1	144	35500	0,0714	10	2
2023-01-28	2023-02-03	New wallpaper installation in the bedroom	5	144	15000	0,0750	10	2
2023-01-31	2023-02-04	Office renovation	1	96	25000	0,0500	17	2
2023-02-20	2023-02-22	Air conditioner installation	5	48	12500	0,0323	4	4
2023-02-02	2023-02-03	Living room renovation	2	24	40000	0,0161	13	4
2023-03-13	2023-03-15	Standard window frame repair	4	48	14000	0,0215	6	2
2023-01-10	2023-01-18	Bathroom renovation	5	192	100000	0,0860	44	2
2023-03-07	2023-03-15	Cosmetic kitchen renovation	4	192	20000	0,0860	9	2
2022-12-30	2023-01-07	Cosmetic bathroom renovation	5	192	50000	0,0860	22	2
2022-12-31	2023-01-07	Cosmetic bathroom renovation	5	168	50000	0,1000	11	2
2023-01-31	2023-02-01	Kitchen plumbing system repair	2	24	10000	0,0143	2	2
2023-02-23	2023-02-28	Standard window frame repair	4	120	14000	0,0714	3	2
2023-03-20	2023-03-25	Minimal window frame repair	2	120	29000	0,0735	10	4
2023-02-12	2023-02-16	Bedroom renovation	2	96	24000	0,0449	3	2
2023-02-26	2023-03-04	Kitchen plumbing system repair	3	144	15000	0,0674	2	2

2022-12-31	2023-01-07	Video intercom installation	5	168	10000	0,0787	1	2
2022-12-25	2023-01-01	Bathroom renovation	4	168	80000	0,0787	9	4
2023-03-09	2023-03-10	Kitchen renovation	4	24	60000	0,0112	7	2
2023-01-27	2023-01-28	Minimal stair repair	3	24	22500	0,0152	4	2
2023-02-15	2023-02-19	Office renovation	3	96	75000	0,0449	30	4
2022-12-29	2023-01-04	Living room renovation	2	144	80000	0,0652	8	2
2023-03-20	2023-03-26	Ceiling renovation in the master bedroom	3	144	28500	0,0652	3	4
2023-02-13	2023-02-18	Living room renovation	5	120	100000	0,0420	7	4
2023-02-04	2023-02-11	Lamp installation	3	168	4500	0,0588	0	2
2023-01-27	2023-01-29	Balcony renovation	3	48	15000	0,0168	1	2
2023-02-24	2023-02-27	Air conditioner installation	3	72	7500	0,0252	1	2
2023-01-24	2023-01-31	Entrance door lock repair	4	168	4000	0,0642	1	4
2023-01-03	2023-01-07	Bedroom renovation	1	96	12000	0,0444	1	2
2023-01-27	2023-01-28	Cosmetic kitchen renovation	4	24	20000	0,0111	1	4
2023-03-18	2023-03-20	Minimal stair repair	1	48	7500	0,0167	2	2
2023-03-10	2023-03-17	New wallpaper installation in the bedroom	4	168	12000	0,0583	3	2
2023-02-25	2023-03-05	Cosmetic kitchen renovation	1	192	5000	0,0734	1	6
2023-03-21	2023-03-23	Kitchen renovation	2	48	30000	0,0150	17	4

2023-02-08	2023-02-15	Minimal window frame repair	5	168	72500	0,0526	41	2
2023-02-27	2023-02-27	Cosmetic bathroom renovation	3	0	30000	0,0000	7	6
2023-03-15	2023-03-23	Kitchen plumbing system repair	5	192	25000	0,0684	14	4
2023-02-18	2023-02-25	Office renovation	1	168	25000	0,0598	14	4
2023-03-15	2023-03-18	Lamp installation	1	72	1500	0,0319	1	2
2023-01-06	2023-01-07	Kitchen renovation	1	24	15000	0,0106	5	2
2023-02-08	2023-02-14	Kitchen plumbing system repair	5	144	25000	0,0638	8	2
2023-03-03	2023-03-09	Entrance door lock repair	5	144	5000	0,0638	2	4
2023-02-03	2023-02-08	Balcony renovation	3	120	73500	0,0472	33	2
2022-12-28	2023-01-05	Entrance door lock repair	4	192	4000	0,1000	1	6
2023-03-07	2023-03-12	New heating system installation	3	120	60000	0,0376	40	2
2023-02-20	2023-02-22	New wallpaper installation in the bedroom	5	48	15000	0,0150	10	2
2023-02-17	2023-02-23	Capital apartment renovation	4	144	600000	0,0600	100	2
2023-02-20	2023-02-20	Kitchen renovation	1	0	15100	0,0000	2	1
2023-01-24	2023-02-01	Kitchen renovation	1	192	15100	0,0541	4	1
2023-02-03	2023-02-10	Video intercom installation	1	168	2100	0,1029	1	1
2023-01-11	2023-01-19	Video intercom installation	1	192	2100	0,1176	1	1
2023-01-04	2023-01-07	Office renovation	1	72	25100	0,0326	2	1

2023-03-02	2023-03-10	Air conditioner installation	2	192	5200	0,0889	0	1
2023-03-01	2023-03-07	Video intercom installation	1	144	2100	0,0706	1	1
2023-03-17	2023-03-24	Kitchen renovation	1	168	15100	0,0583	4	1
2023-01-07	2023-01-09	Minimal stair repair	4	48	30400	0,0213	10	1
2023-02-10	2023-02-15	Air conditioner installation	5	120	13000	0,0472	6	1
2022-12-26	2022-12-28	Living room renovation	5	48	200500	0,0150	134	1

## POPULARITY OF REPAIR TYPES (IN HOW MANY CONTRACTS IT IS PRESENT)

Repair Type	Repair Count
Balcony	3
Bathroom	1
Euro-repair	2
Window replacement	7
Hallway	6
Kitchen	4
Wall painting	13
Turnkey	15
Floor repair	6
Plumbing repair	15

## THE NUMBER OF SIGNED CONTRACTS BY CITY

City Name	Services Count
Berdyansk	2
Zaporizhzhia	3
Kyiv	4
Kryvyi Rih	2
Mariupol	1
Mykolaiv	1
Odesa	7
Poltava	2
Sumy	3
Kharkiv	6
Kherson	2
Cherkasy	3
Chernihiv	3

## TOTAL NUMBER OF WORKERS FOR SERVICES

Repair Type	Employee Count
Balcony	7
Bathroom	2
Euro-repair	3
Window replacement	16
Hallway	22
Kitchen	10
Wall painting	33
Turnkey	37
Floor repair	18
Plumbing repair	32

## COST OF CONTRACTS IN THE CITY ODESA

Contract Number	Contract Price
1 contract	6800
2 contract	13500
3 contract	4500
4 contract	3000
5 contract	1000

6 contract	10500
7 contract	5600

#### COST OF CONTRACTS IN THE CITY KHARKIV

Contract Number	Contract Price
1 contract	7300
2 contract	3500
3 contract	4000
4 contract	750
5 contract	3750
6 contract	1500

#### COST OF CONTRACTS IN THE CITY KYIV

Contract Number	Contract Price
1 contract	2400
2 contract	4400
3 contract	7500
4 contract	6000

#### NUMBER AND TYPES OF SERVICES PROVIDED IN THE CITY POLTAVA

Repair Type	Repair Count
Turnkey	1
Balcony	3
Window replacement	5
Wall painting	1

#### NUMBER AND TYPES OF SERVICES PROVIDED IN THE CITY ODESA

Repair Type	Repair Count
Hallway	7
Plumbing repair	11
Floor repair	5
Wall painting	6
Window replacement	6
Balcony	2
Euro-repair	2
Turnkey	1

#### NUMBER AND TYPES OF SERVICES PROVIDED IN THE CITY KHARKIV

Repair Type	Repair Count
Window replacement	5
Turnkey	6
Wall painting	1
Kitchen	1
Floor repair	9
Hallway	4
Plumbing repair	1
Euro-repair	5

#### NUMBER AND TYPES OF SERVICES PROVIDED IN THE CITY KYIV

Repair Type	Repair Count
Turnkey	1



Plumbing repair	4
-----------------	---

#### NUMBER AND TYPES OF SERVICES PROVIDED IN THE CITY ZAPORIZHZHIA

Repair Type	Repair Count
Turnkey	4
Wall painting	6
Kitchen	5
Plumbing repair	3
Balcony	5
Hallway	3

#### NUMBER AND TYPES OF SERVICES PROVIDED IN THE CITY CHERKASY

Repair Type	Repair Count
Plumbing repair	7
Floor repair	5
Turnkey	8
Bathroom	3
Wall painting	5

#### NUMBER AND TYPES OF SERVICES PROVIDED IN THE CITY SUMY

Repair Type	Repair Count
Floor repair	5
Wall painting	1

#### NUMBER AND TYPES OF SERVICES PROVIDED IN THE CITY KHERSON

Repair Type	Repair Count
Wall painting	5
Floor repair	2

#### NUMBER AND TYPES OF SERVICES PROVIDED IN THE CITY CHERNIHIV

Repair Type	Repair Count
Window replacement	4
Kitchen	5
Turnkey	7
Wall painting	8

#### NUMBER AND TYPES OF SERVICES PROVIDED IN THE CITY MARIUPOL

Repair Type	Repair Count
Turnkey	2
Window replacement	3
Plumbing repair	9
Kitchen	4

#### NUMBER AND TYPES OF SERVICES PROVIDED IN THE CITY BERDYANSK

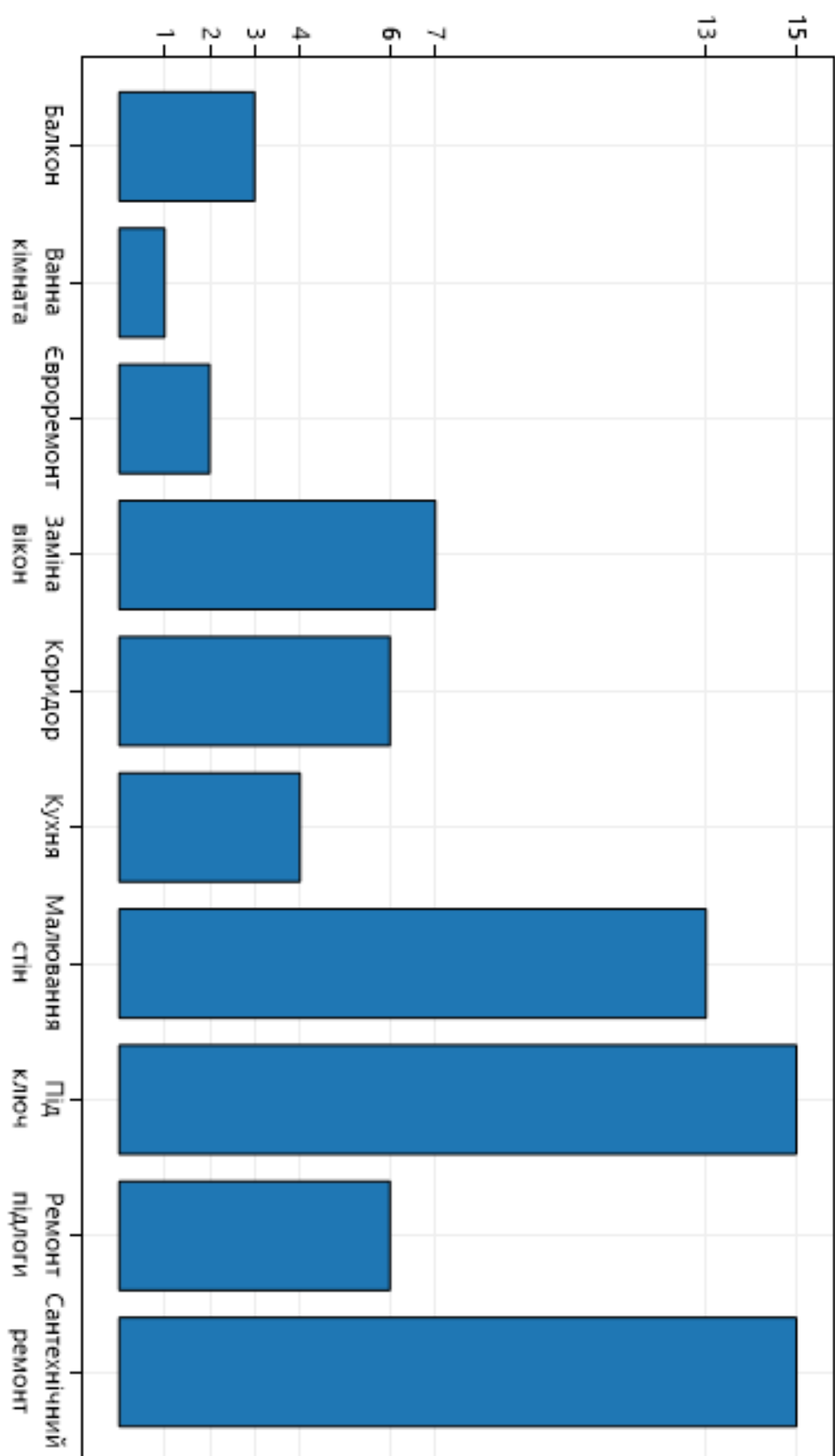
Repair Type	Repair Count
Wall painting	3
Plumbing repair	1

#### NUMBER AND TYPES OF SERVICES PROVIDED IN THE CITY KRYVYI RIH

Repair Type	Repair Count
Hallway	9

Turnkey	5
Plumbing repair	1
Window replacement	5

## POPULARITY OF REPAIR TYPES

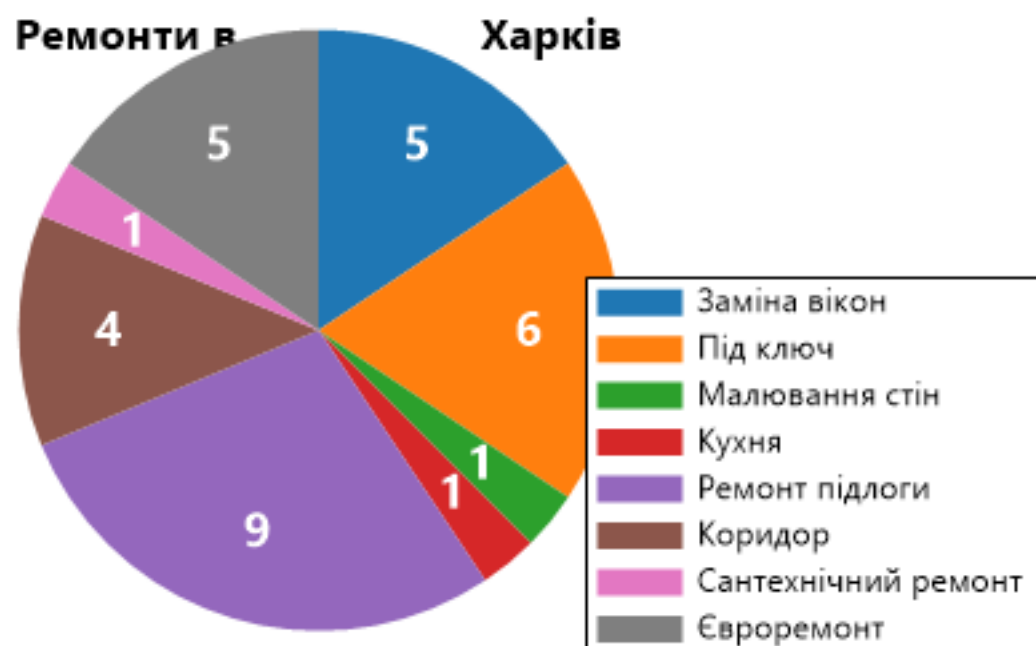


Ремонти в Полтава



Ремонти в Одеса



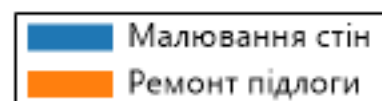
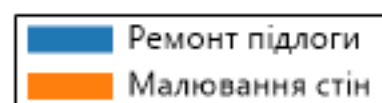


Ремонти в Запоріжжя

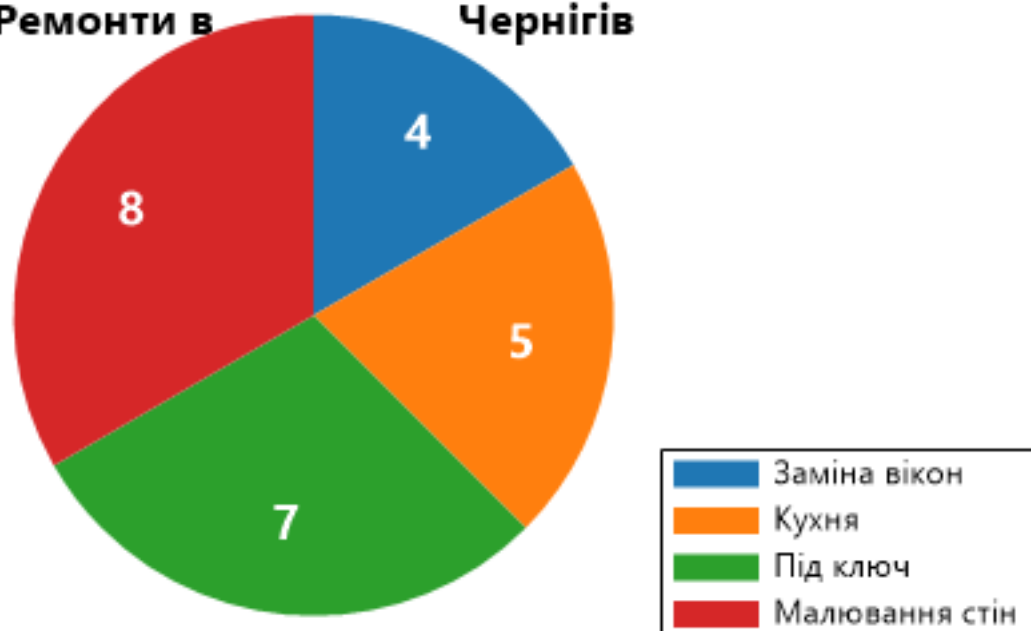


Ремонти в Черкаси





Ремонти в Чернігів




Ремонти в Маріуполь

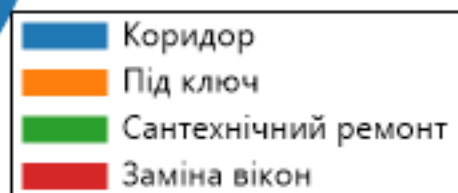




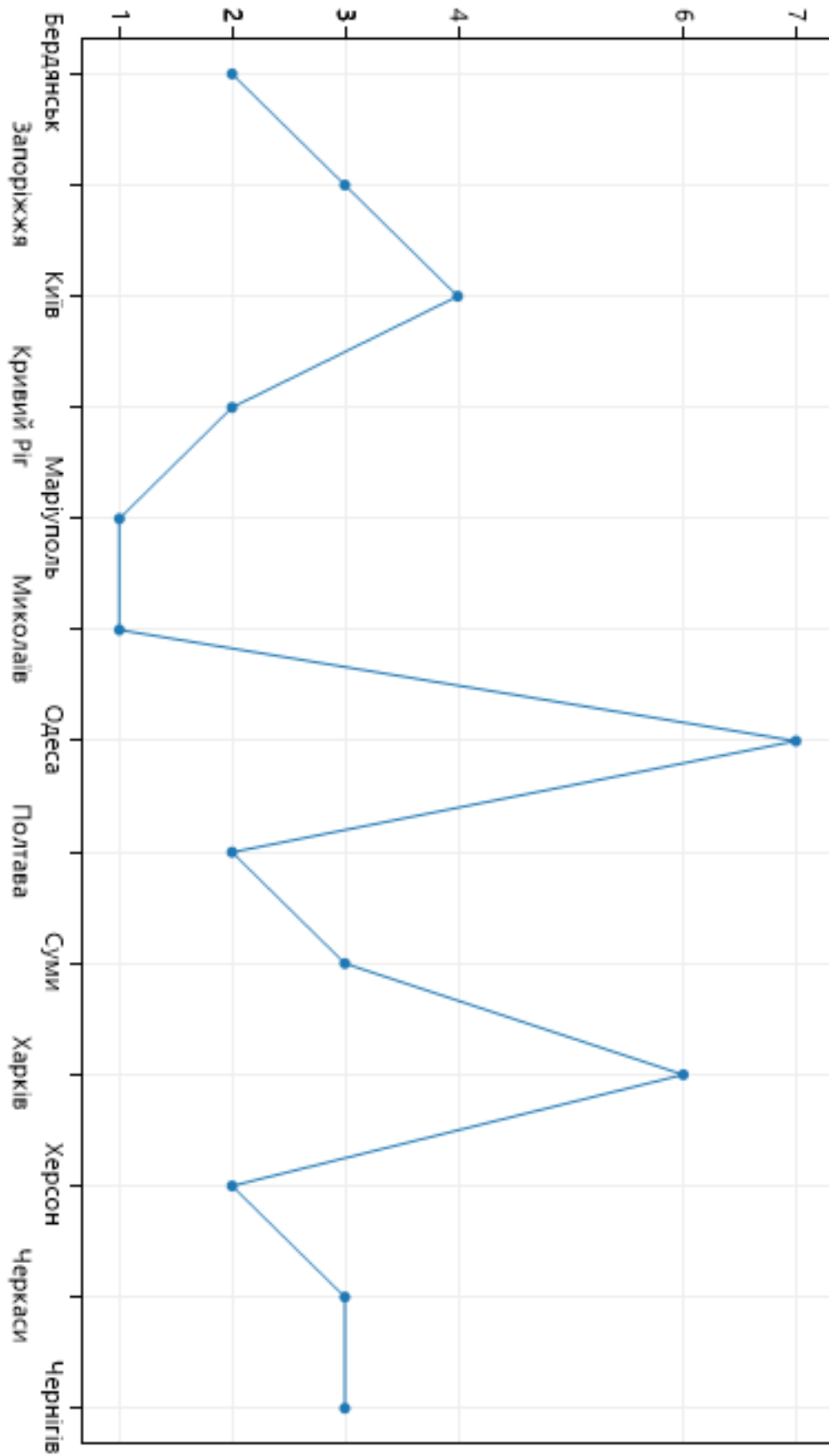
Ремонти в Бердянськ



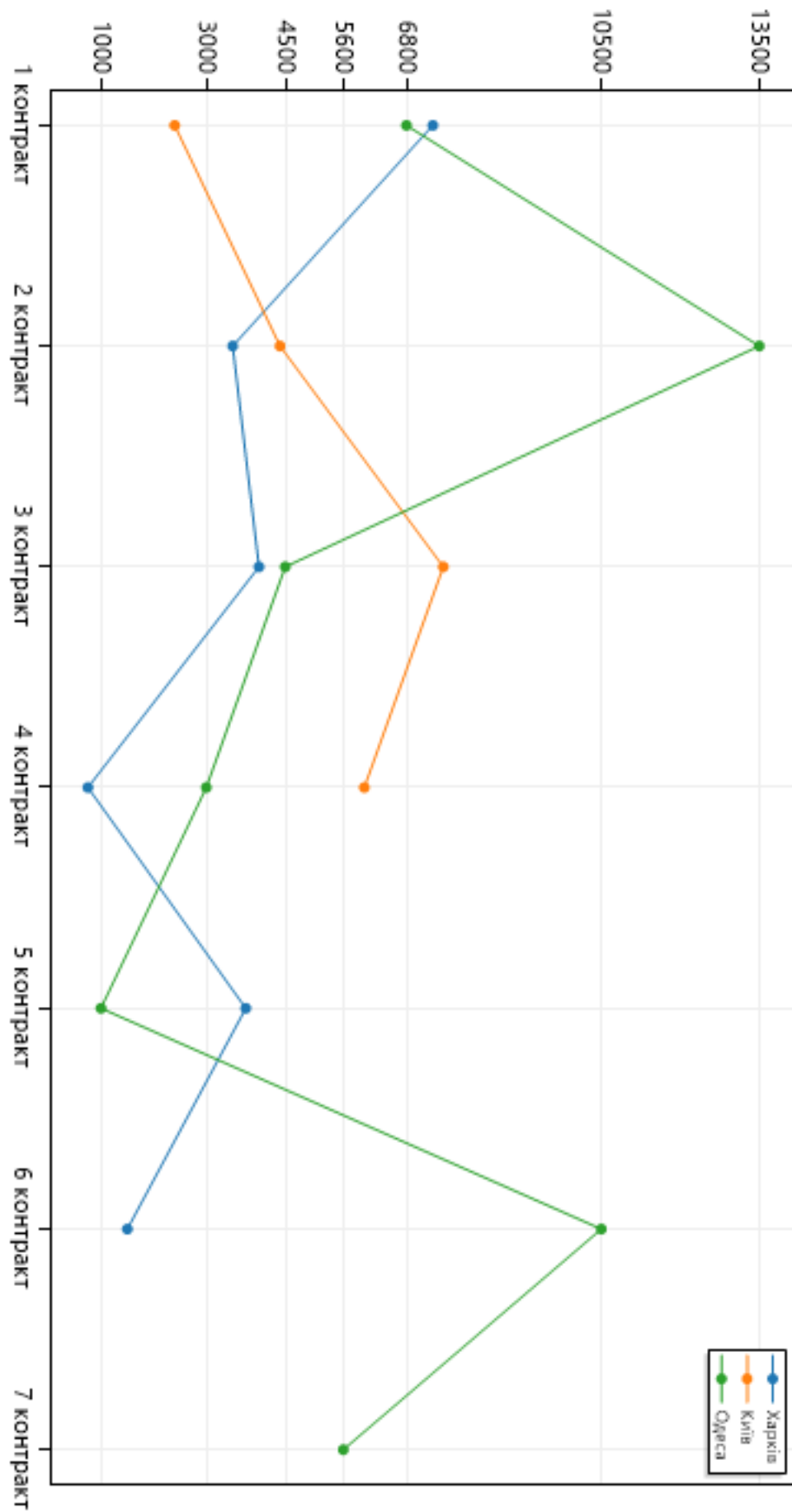
Ремонти в Кривий Ріг



AMOUNT OF CONTRACTS IN EACH CITY



COUNTRACT PRICE IN THE MOST POPULAR DEPARTMENTS



EMPLOYEE COUNT FOR REPAIR TYPES

