



Player ANALYSIS

Power Hitter

Middleware

Finisher

All Rounder

Bowler

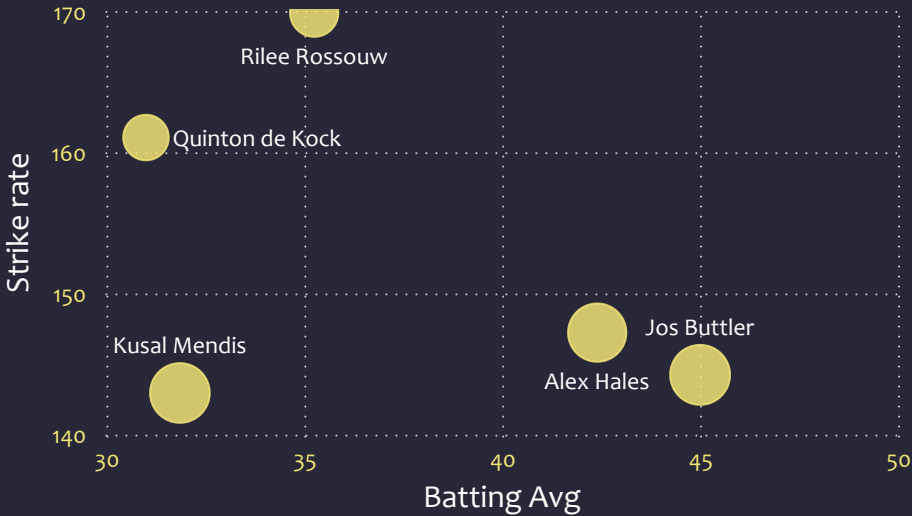
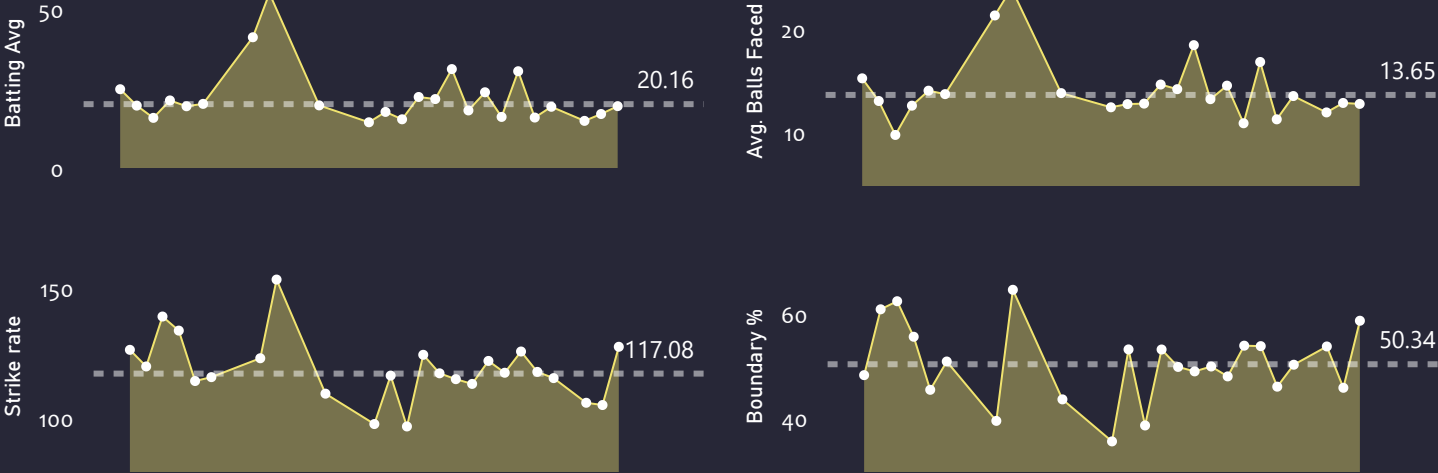
Power Hitter

Qualifier

Super12

Select Player(s)

Name	Team	BattingStyle	Innings Batted	Runs	Balls faced	Batting S/R	Batting Avg	Boundary %
Jos Buttler	England	Right hand Bat	6	225	156	144.23	45.00	61.33
Kusal Mendis	Sri Lanka	Right hand Bat	8	223	156	142.95	31.86	57.40
Alex Hales	England	Right hand Bat	6	212	144	147.22	42.40	64.15
Rilee Rossouw	South Africa	Left hand Bat	4	141	83	169.88	35.25	63.83
Quinton de Kock	South Africa	Left hand Bat	5	124	77	161.04	31.00	75.81





Player ANALYSIS

Power Hitter

Middleware

Finisher

All Rounder

Bowler

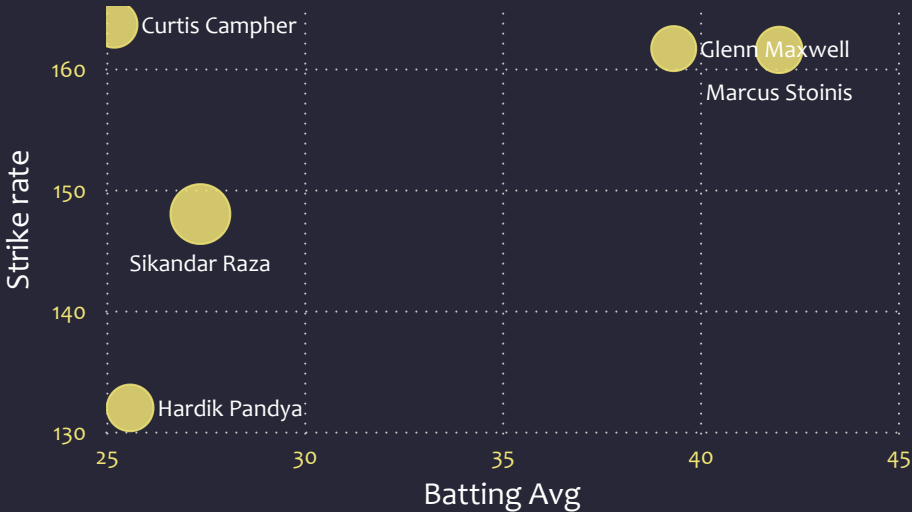
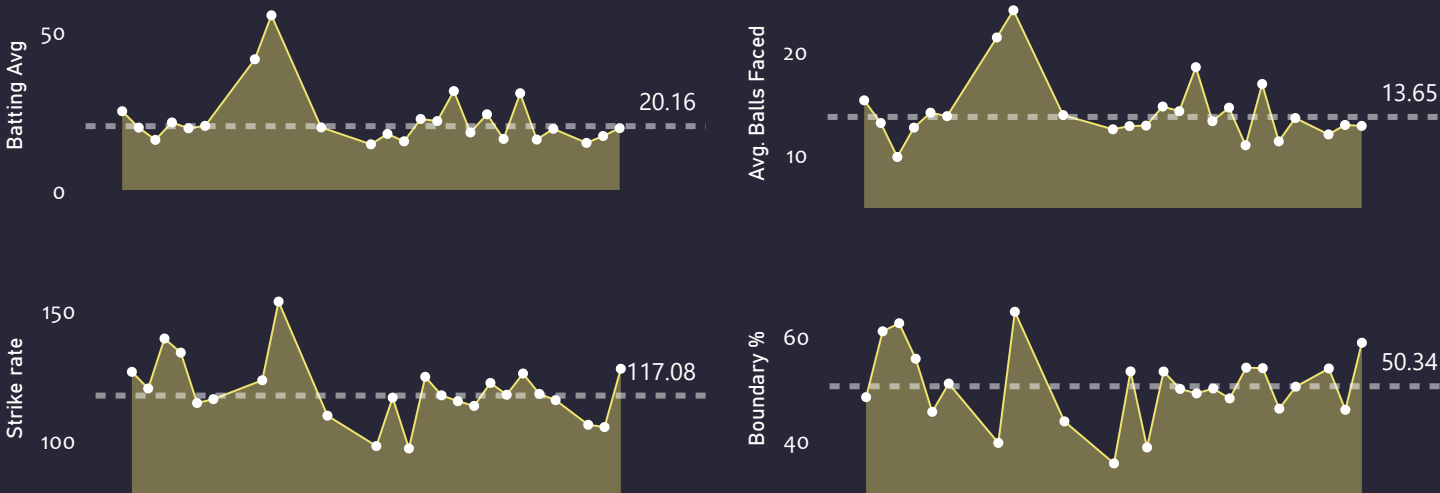
Finisher

Qualifier

Super12

Select Player(s)

Name	Team	BattingStyle	Innings Batted	Runs	Balls faced	Batting S/R	Batting Avg	Boundary %
Sikandar Raza	Zimbabwe	Right hand Bat	8	219	148	147.97	27.38	59.36
Hardik Pandya	India	Right hand Bat	5	128	97	131.96	25.60	54.69
Curtis Campher	Ireland	Right hand Bat	6	126	77	163.64	25.20	47.62
Marcus Stoinis	Australia	Right hand Bat	4	126	78	161.54	42.00	65.08
Glenn Maxwell	Australia	Right hand Bat	4	118	73	161.64	39.33	67.80





Player ANALYSIS

Power Hitter

Middleware

Finisher

All Rounder

Bowler

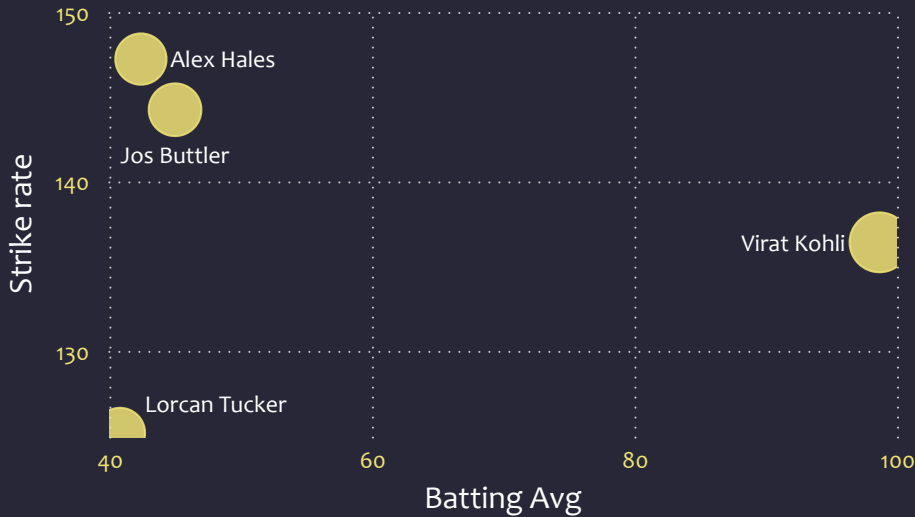
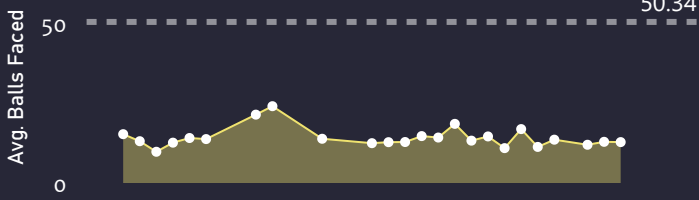
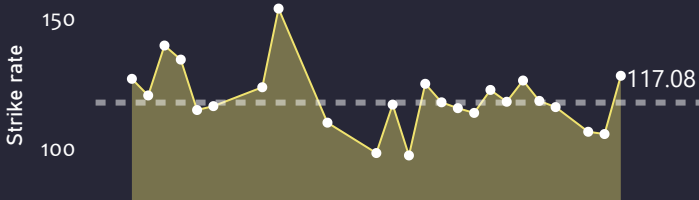
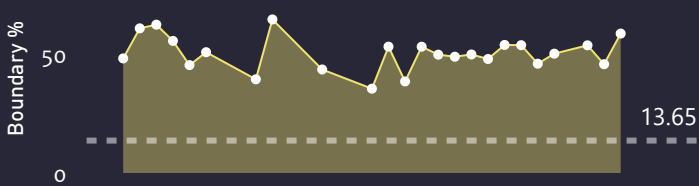
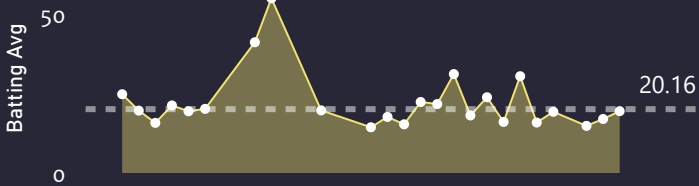
Middleware

Qualifier

Super12

Select Player(s)

Name	Team	BattingStyle	Innings Batted	Runs	Balls faced	Batting S/R	Batting Avg	Boundary %
Virat Kohli	India	Right hand Bat	6	296	217	136.41	98.67	50.00
Suryakumar Yadav	India	Right hand Bat	6	239	126	189.68	59.75	66.11
Lorcan Tucker	Ireland	Right hand Bat	7	204	163	125.15	40.80	49.02
Glenn Phillips	New Zealand	Right hand Bat	5	201	127	158.27	40.20	61.69
Marcus Stoinis	Australia	Right hand Bat	4	126	78	161.54	42.00	65.08





Player ANALYSIS

Power Hitter

Middleware

Finisher

All Rounder

Bowler

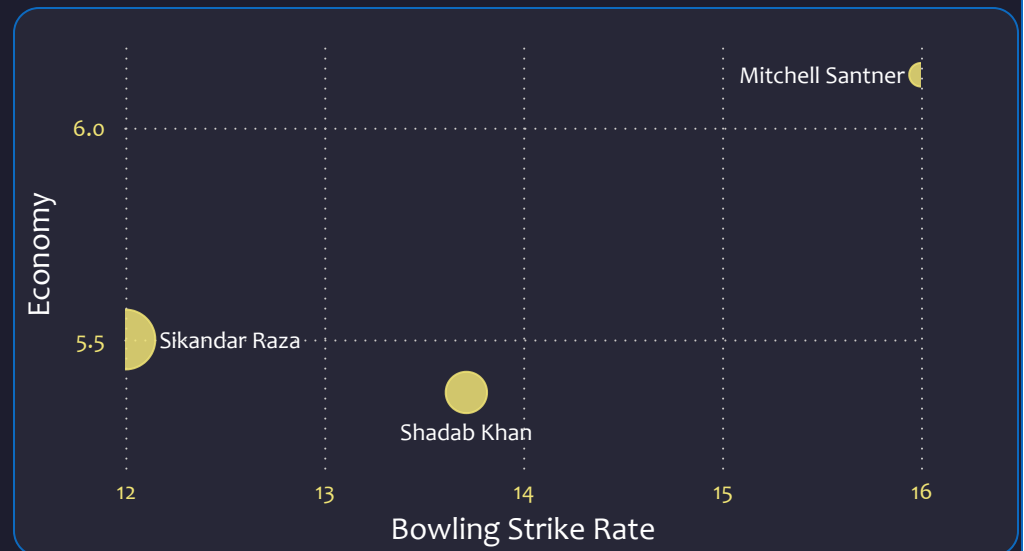
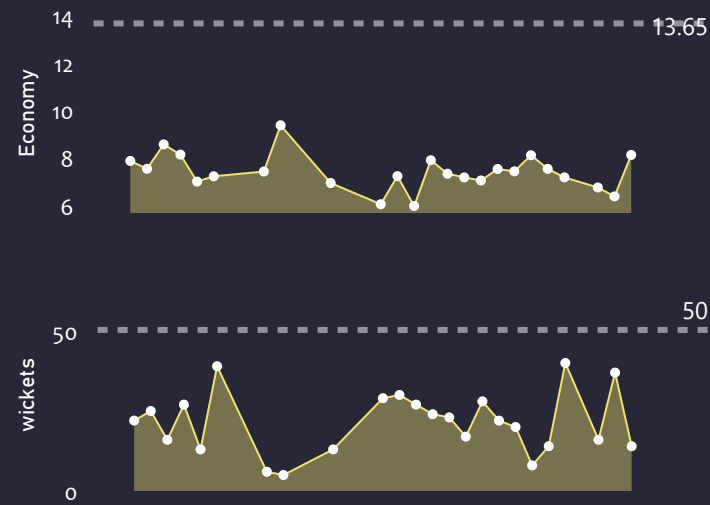
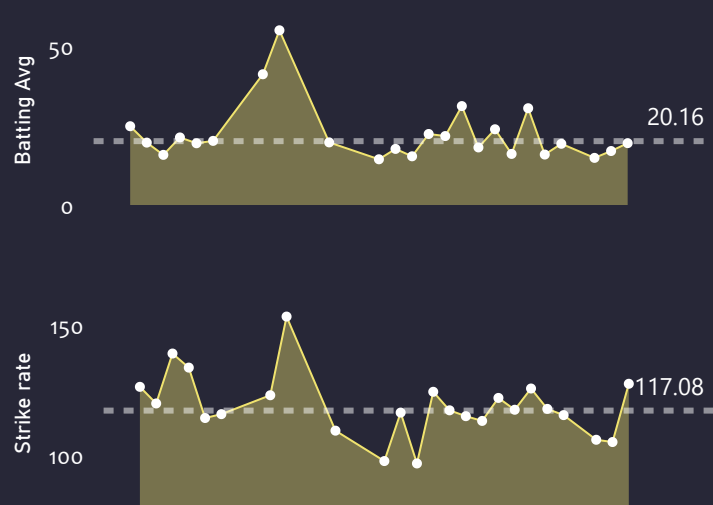
All Rounder

Qualifier

Super12

Select Player(s)

Name	Team	BattingStyle	bowlingStyle	Innings Batted	Runs	Total Innings Bowled	Battin g S/R	Batting Avg	wickets	Economy	balls Bowled	Bowling Strike Rate	Sum of maiden
Sikandar Raza	Zimbabwe	Right hand Bat	Right arm Offbreak	8	219	8	147.97	27.38	10	6.50	144	14.40	0
Shadab Khan	Pakistan	Right hand Bat	Legbreak	6	98	7	168.97	24.50	11	6.35	156	14.18	0
Rashid Khan	Afghanistan	Right hand Bat	Legbreak Googly	3	57	3	178.13	28.50	4	6.42	72	18.00	0
Mitchell Santner	New Zealand	Left hand Bat	Slow Left arm Orthodox	3	27	5	168.75	27.00	9	6.45	120	13.33	0





Player ANALYSIS

Power Hitter

Middleware

Finisher

All Rounder

Bowler

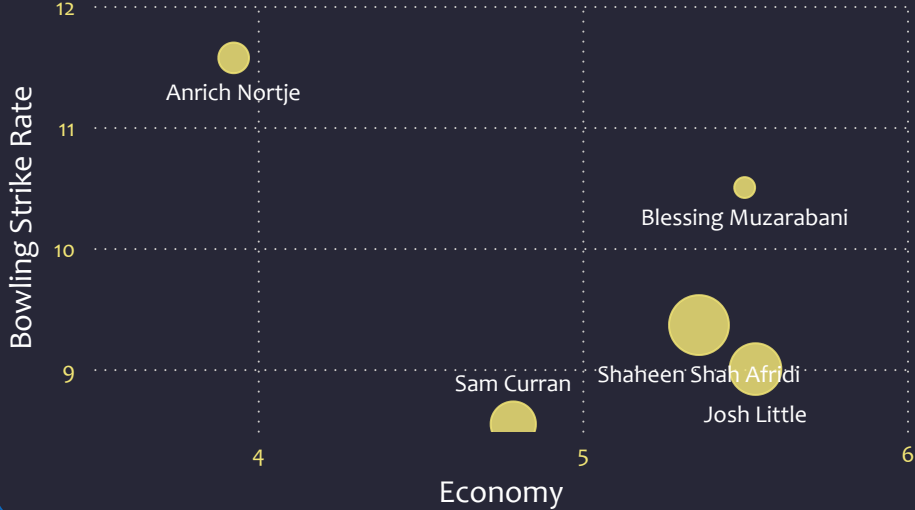
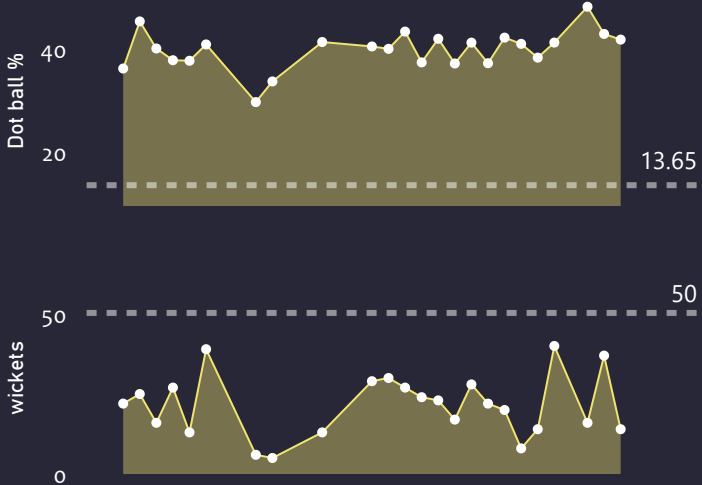
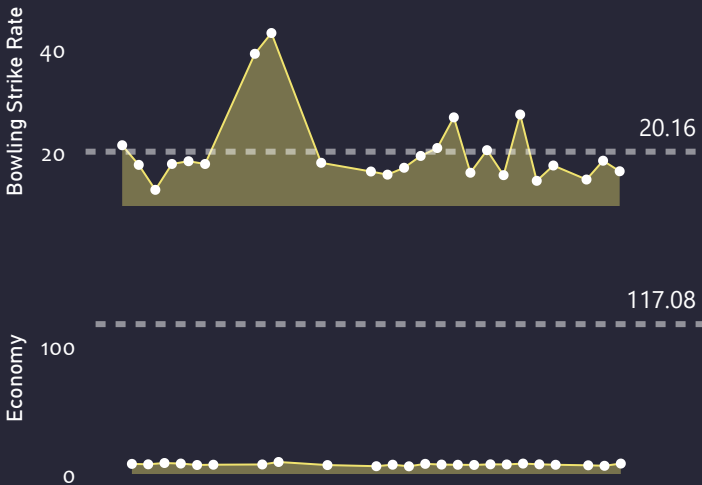
Bowlers

Qualifier

Super12

Select Player(s)

Name	Team	BattingStyle	bowlingStyle	Innings Batted	Runs	Total Innings Bowled	Batting S/R	Batting Avg	wickets	Economy	balls Bowled	Bowling Strike Rate	Sum of maiden
Shaheen Shah Afridi	Pakistan	Left hand Bat	Left arm Fast	3	22	7	183.33	11.00	11	6.16	151	13.73	0
Sam Curran	England	Left hand Bat	Left arm Medium fast	2	12	6	85.71	12.00	13	6.53	136	10.46	0
Anrich Nortje	South Africa	Right hand Bat	Right arm Fast	2	5	5	83.33	5.00	11	5.37	105	9.55	0
Tim Southee	New	Right hand Bat	Right arm	2	5	5	166.67	0.00	7	6.58	104	14.86	1



Aaron Finch

Allrounder

Aaron Finch

Afghanistan

20.16

Batting Avg

13.65

Avg. Balls Faced

117.08

Batting S/R

50.34

Boundary %

T20I # 1839 T20I # 1840 T20I # 1841 T20I # 1842 T20I # 1843 T20I # 1844 T20I # 1845

23.31 13.73 28.22 21.14 14.33 22.60 30.16

Batting Avg

T20I # 1839 T20I # 1840 T20I # 1841 T20I # 1842 T20I # 1843 T20I # 1844 T20I # 1845

135.87 90.75 120.95 122.82 107.05 150.67 125.00

Batting S/R

T20I # 1839 T20I # 1840 T20I # 1841 T20I # 1842 T20I # 1843 T20I # 1844 T20I # 1845

13.94 12.61 16.15 13.39 11.48 9.38 16.67

Avg Balls Faced

T20I # 1839 T20I # 1840 T20I # 1841 T20I # 1842 T20I # 1843 T20I # 1844 T20I # 1845

57.43 38.83 42.52 52.70 48.84 65.49 53.33

Boundary %

Select Your Final 12

☐ Aaron Finch

☒ Aayan Afzal Khan

☐ Adam Zampa

☒ Adil Rashid

☐ Afif Hossain

☒ Ahmed Raza

☐ Aiden Markram

☐ Akeal Hosein

☒ Alex Hales

☐ Alishan Sharafu

☐ Alzarri Joseph

☐ Andy Balbirnie

☒ Anrich Nortje

☒ Arshdeep Singh

☒ Aryan Lakra

☐ Ashton Agar

☐ Asif Ali

☐ Axar Patel

☐ Azmatullah Omarzai

☐ Babar Azam

☒ Barry McCarthy

☐ Bas de Leede


☒ Basil Hameed

☐ Ben Shikongo

☐ Ben Stokes

Player ANALYSIS

Player ANALYSIS



name	Batting Avg	Team	playingRole	battingStyle	bowlingStyle	Batting S/R	Economy	Bowling S/R	Bowling Avg	Batting Position
Arshdeep Singh	0.00	India	Bowler	Left hand Bat	Left arm Medium fast	200.00	7.80	12.00	15.60	11.00
Alex Hales	42.40	England	Opening Batter	Right hand Bat	Right arm Medium	147.22				2.00
Basil Hameed	15.50	U.A.E.	Middle order Batter	Right hand Bat	Right arm Offbreak	129.17	7.40	10.00	12.33	6.00
Barry McCarthy	18.00	Ireland	Bowler	Right hand Bat	Right arm Fast medium	109.09	9.08	30.00	45.40	10.00
Aayan Afzal Khan	12.00	U.A.E.	Bowling Allrounder	Right hand Bat	Slow Left arm Orthodox	85.71	4.75	24.00	19.00	8.00
Anrich Nortje	5.00	South Africa	Bowler	Right hand Bat	Right arm Fast	83.33	5.37	9.55	8.55	10.00
Aryan Lakra	1.00	U.A.E.	Bowler	Left hand Bat	Slow Left arm Orthodox	33.33	8.00	18.00	24.00	3.00
Adil Rashid		England	Bowler	Right hand Bat	Legbreak		6.13	36.00	36.75	
Ahmed Raza		U.A.E.	Bowler	Right hand Bat	Slow Left arm Orthodox		9.00	0.00	0.00	
Total	23.92	England	Bowler	Left hand Bat	Left arm Medium fast	130.13	7.07	17.25	20.33	7.00