

Sales Analysis

Markets

All

Revenue

₹984,868,963

MTD/QTD/YTD

₹142,224,545

Total No. Of Products

148,395

Sales Quantity

2,429,282

2017

2018

2019

2020

Jun
17

Jul
17

Aug
17

Sep
17

Oct
17

Nov
17

Dec
17

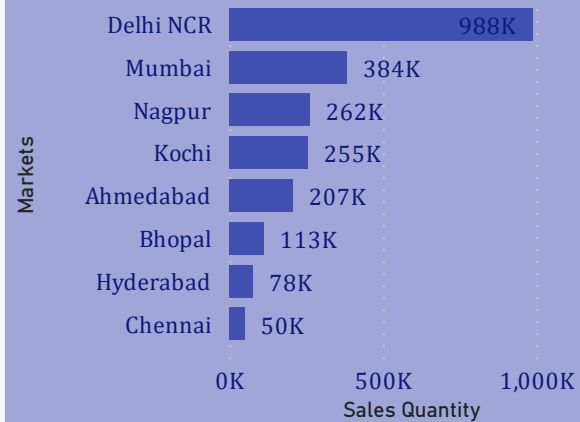
Jan
18

Feb
18

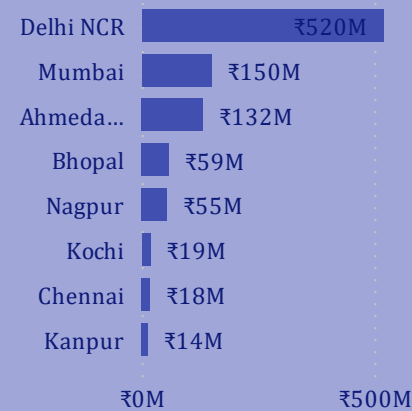
Mar
18



Sales Quantity by Markets



Revenue by markets

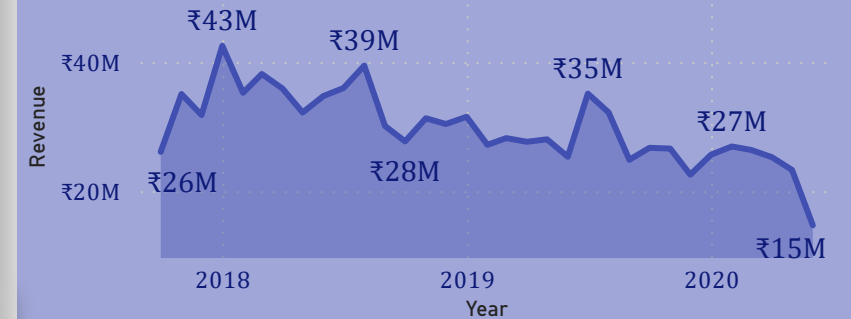


MTD

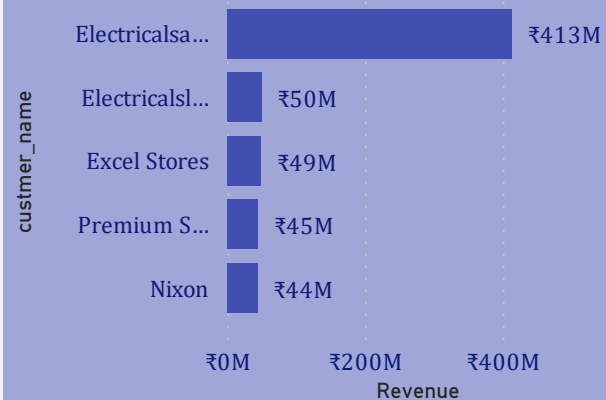
QTD

YTD

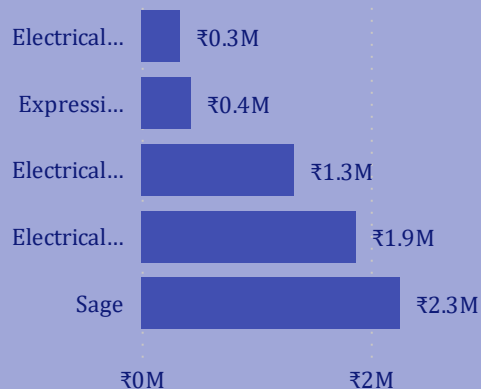
Revenue Trends by Month



Top5 Customers By Revenue



Bottom5 Customers by Revenue



Total Products by Market

