

# iXhibit

Arganza, Patrick Eugene P.

Estras, Julianne France

Date: December 3, 2021

Chaluangco, Alkian Rae D.

Varela, Chenie B.

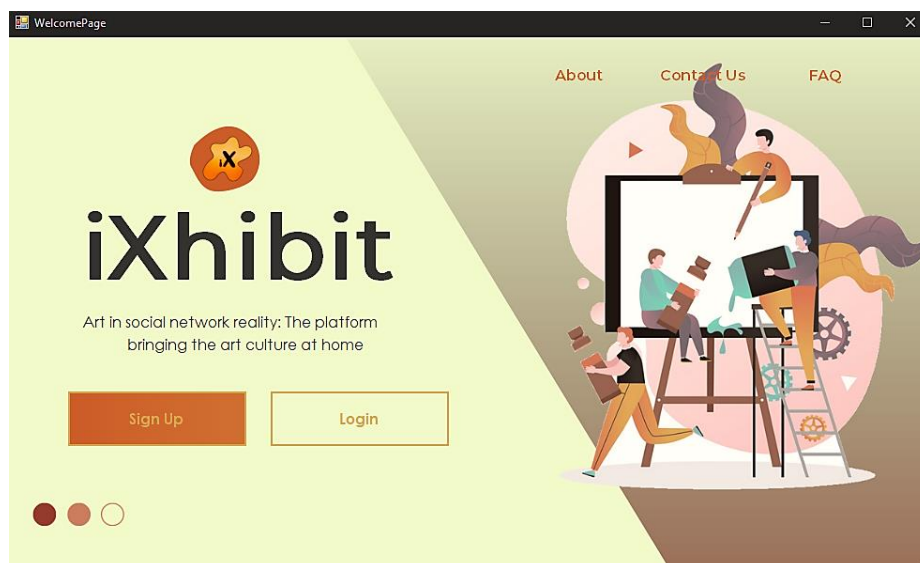
## iXhibit System Interface

### Loading Screen Page



The loading screen page initializes and load the program before proceeding to the system. This is also designed for aesthetic purposes to give the users a playful view of the system that engage, impact and attract its users.

### Welcome Page



The welcome page displays options for users to register for an account or proceed directly to log in. It also lays button tab/options about the system such as the About Us, Contact, FAQ. The user may choose to create an account to be able to use the system.

# iXhibit

Arganza, Patrick Eugene P.

Estras, Julianne France

Date: December 3, 2021

Chaluangco, Alkian Rae D.

Varela, Chenie B.

## Registration Page

Create Account - Registration

**iXhibit**

**Feeling artsy?**  
Art in social network reality: The platform bringing the art culture at home

[Sign In](#)

[Back](#)

**Create Account**

f g+ in

First Name Surname

Profession

Gender ☐ Female ☐ Male Age

Birthdate 3 Dec 2021

Email

Username

Password

Retype Password

Browse

[Sign Up](#)

The registration form is where the user will need to input their information for them to have an account. Once they have finished and filled all details, they may be able to sign-up. A message box will prompt the user, telling them that their account has been registered successfully and they can now proceed to Login their account. The registration page also validates the user input and won't proceed to successful registration if the user left at least one empty field. The user may also upload their selected artwork or their chosen photo.

# iXhibit

Arganza, Patrick Eugene P.

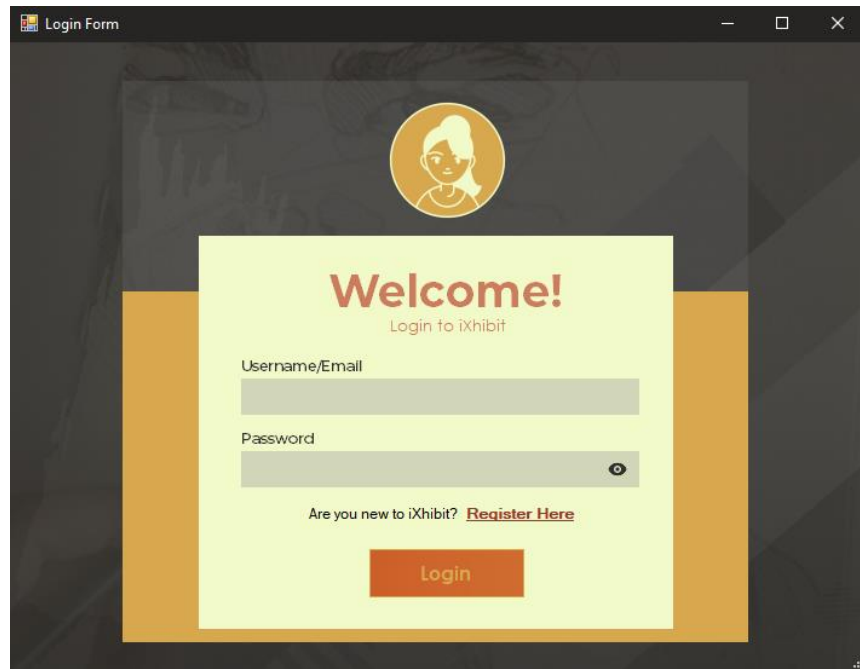
Estras, Julianne France

Date: December 3, 2021

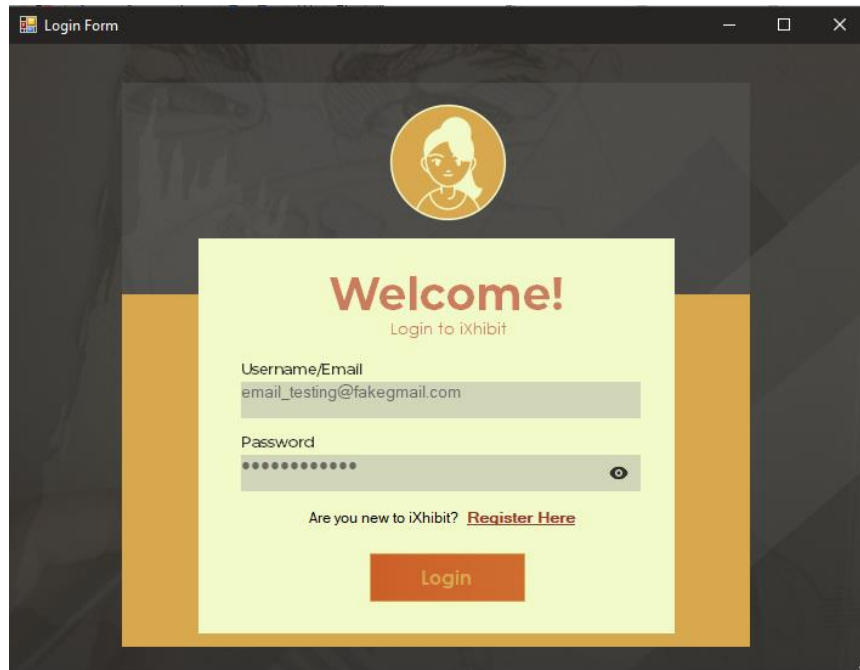
Chaluangco, Alkian Rae D.

Varela, Chenie B.

## Login Page



A screenshot of a web browser window titled "Login Form". The page has a dark background with a faint, stylized illustration of a person's face. In the center, there is a light yellow rectangular box. At the top of this box is a circular profile picture of a woman with blonde hair. Below the picture, the word "Welcome!" is written in a large, bold, orange font. Underneath that, in a smaller font, is "Login to iXhibit". There are two input fields: "Username/Email" and "Password". The "Password" field has a small eye icon to its right. Below the input fields, there is a line of text: "Are you new to iXhibit? [Register Here](#)". At the bottom of the yellow box is an orange "Login" button.



A second screenshot of the same "Login Form" web browser window. The layout is identical to the first screenshot, but the input fields are now filled with text. The "Username/Email" field contains "email\_testing@fakegmail.com". The "Password" field contains a series of dots, indicating a masked password. The "Register Here" link and the "Login" button remain visible at the bottom.

This login form is where the user can now access their created account by inputting the correct and corresponding information/credentials in based from what account they registered. In case they don't have an account yet, the system also features a link labeled "Register Here," which will send them to the Registration Page for their account creation. The user may be able to login using their username or email (any of the two) that matches to their password they signed-up. It has also a show and hide password button for account security.

# iXhibit

Arganza, Patrick Eugene P.

Estras, Julianne France

Date: December 3, 2021

Chaluangco, Alkian Rae D.

Varela, Chenie B.

## Main Page

iXhibit Feed

iXhibit Search...

Draw Feed Logout

**Name Surname**  
**Profession**  
**@username**

**Male** **28** **09/11/1998**  
Gender Age Birthday

**About Me**  
Hello! Welcome to iXhibit and this is your profile. ● "Make it work, make it right, make it fast." – Kent Beck

Save Edit

Draw

Upload Artwork

My Artworks

**Art Corner - For You! >**

**My Artworks >**

This is the “Main Form”. It offers features such as; “Draw, Upload Artwork, My Artworks, Feed, Save & Edit, and Logout”. This is where artworks from different creators (as samples) are shown and can be viewed by clicking each artwork. The feed also shows the newly added artwork from uploading it or by saving an art sketch/drawing. The user profile and their information are also visible and incorporated in this page. The user may be able to save and edit about a short biographical profile of themselves in the “About Me” section.

# iXhibit

Arganza, Patrick Eugene P.

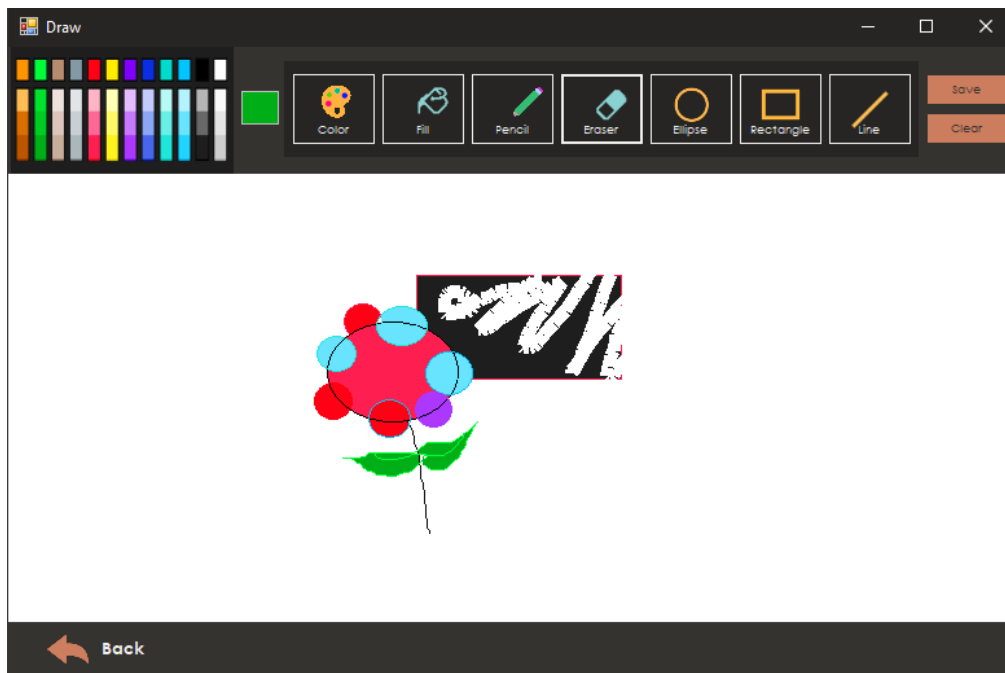
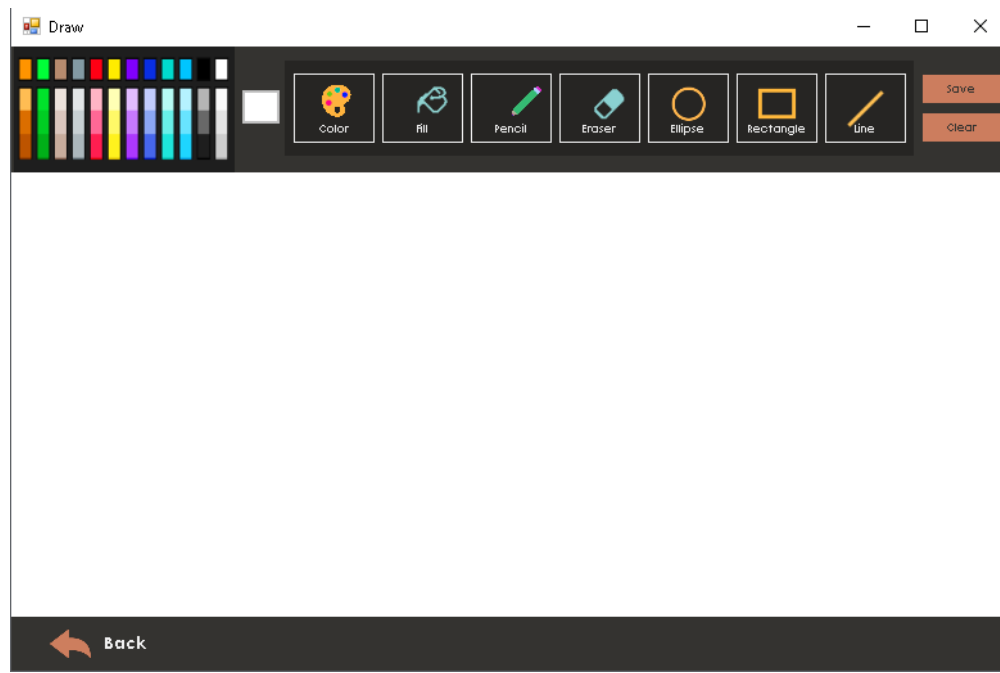
Estras, Julianne France

Date: December 3, 2021

Chaluangco, Alkian Rae D.

Varela, Chenie B.

## Draw Page



The draw feature is where users may freely draw anything they wish to draw. This aims to let all users of the system to showcase their creativity skills. In addition, they can decide if they want to save their artwork or go back to the main page by clicking the back button. The user can also insert customizable shapes into the plain canvas (white background). They may also explore and utilize all tools and change different colors from the color picker.

# iXhibit

Arganza, Patrick Eugene P.

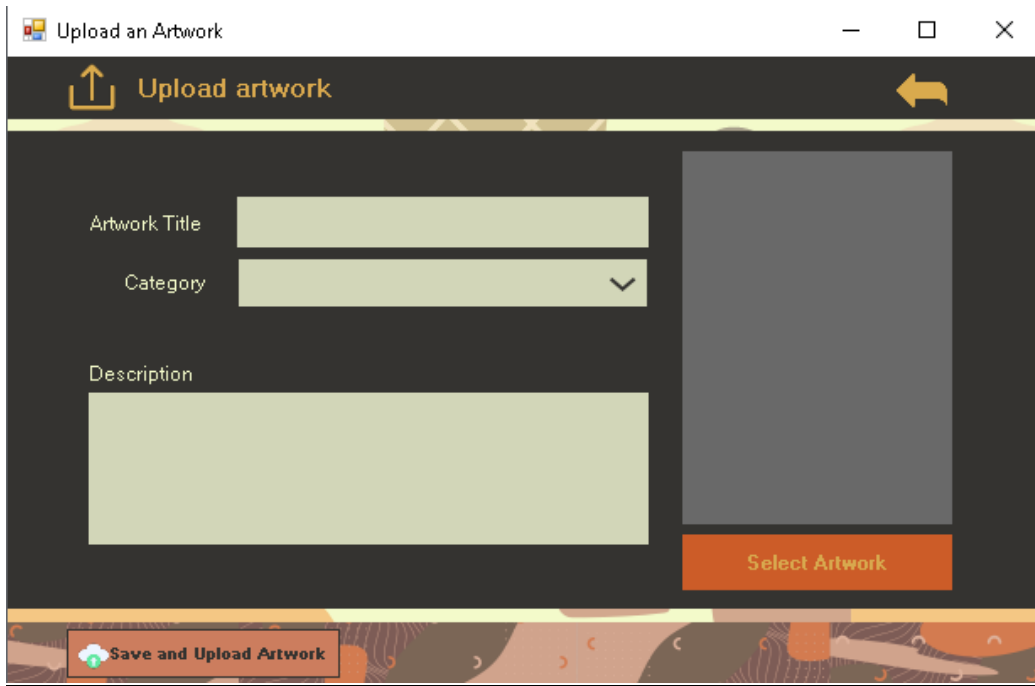
Estras, Julianne France

Date: December 3, 2021

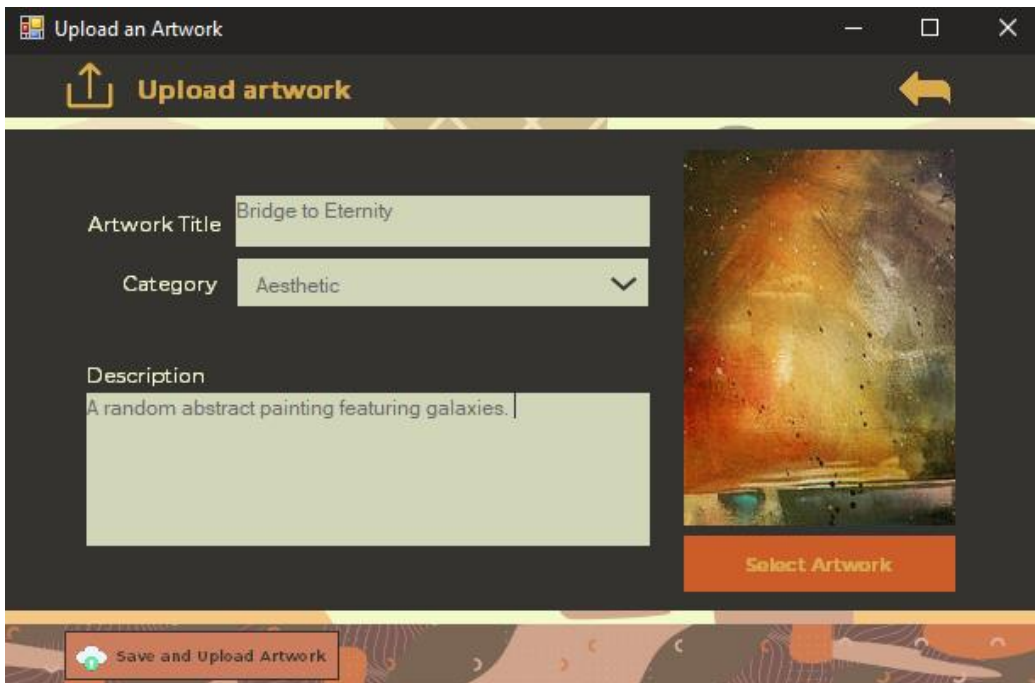
Chaluangco, Alkian Rae D.

Varela, Chenie B.

## Upload Artwork Page



The screenshot shows a web browser window titled "Upload an Artwork". The page has a dark background with a yellow header bar. The header bar contains an "Upload artwork" button with an upward arrow icon and a yellow back arrow. Below the header, there are three input fields: "Artwork Title", "Category" (with a dropdown arrow), and "Description" (a larger text area). To the right of these fields is a large gray rectangular placeholder for an artwork image. Below the image placeholder is a yellow "Select Artwork" button. At the bottom of the form is a yellow button with a cloud icon and the text "Save and Upload Artwork".



The screenshot shows the same "Upload an Artwork" form, but with the input fields filled. The "Artwork Title" field contains the text "Bridge to Eternity". The "Category" dropdown menu is open, showing "Aesthetic" as the selected option. The "Description" text area contains the text "A random abstract painting featuring galaxies." The large gray placeholder for the artwork image is now replaced by a small thumbnail of an abstract painting with warm colors (orange, yellow, red) and dark spots. The "Select Artwork" button is still present below the image. The "Save and Upload Artwork" button remains at the bottom.

This is the form for uploading artworks. In this page, the user can upload their artwork by choosing the file in their computer. They can save and upload their artwork by entering an Artwork Title, Category, and Description of the art. All uploaded artworks will be saved in their very own My Artworks gallery. The back button on the other hand, will bring back the user to the system's home page.

# iXhibit

Arganza, Patrick Eugene P.

Estras, Julianne France


Date: December 3, 2021


Chaluangco, Alkian Rae D.


Varela, Chenie B.

## View Artwork Page


View Artworks



 Love

 Wow


Loved the artwork?

Contact Artist 

Artwork Title

Artwork By: Insert Name

This is an example of artwork description.


 Category <category here>


Post Comment...


Post Comment

JOIN THE DISCUSSION


View Artworks



 Love

 Wow


Loved the artwork?

Contact Artist 

Artwork Title

Artwork By: Insert Name

This is an example of artwork description.

 Category <category here>

Post Comment...

Post Comment

JOIN THE DISCUSSION

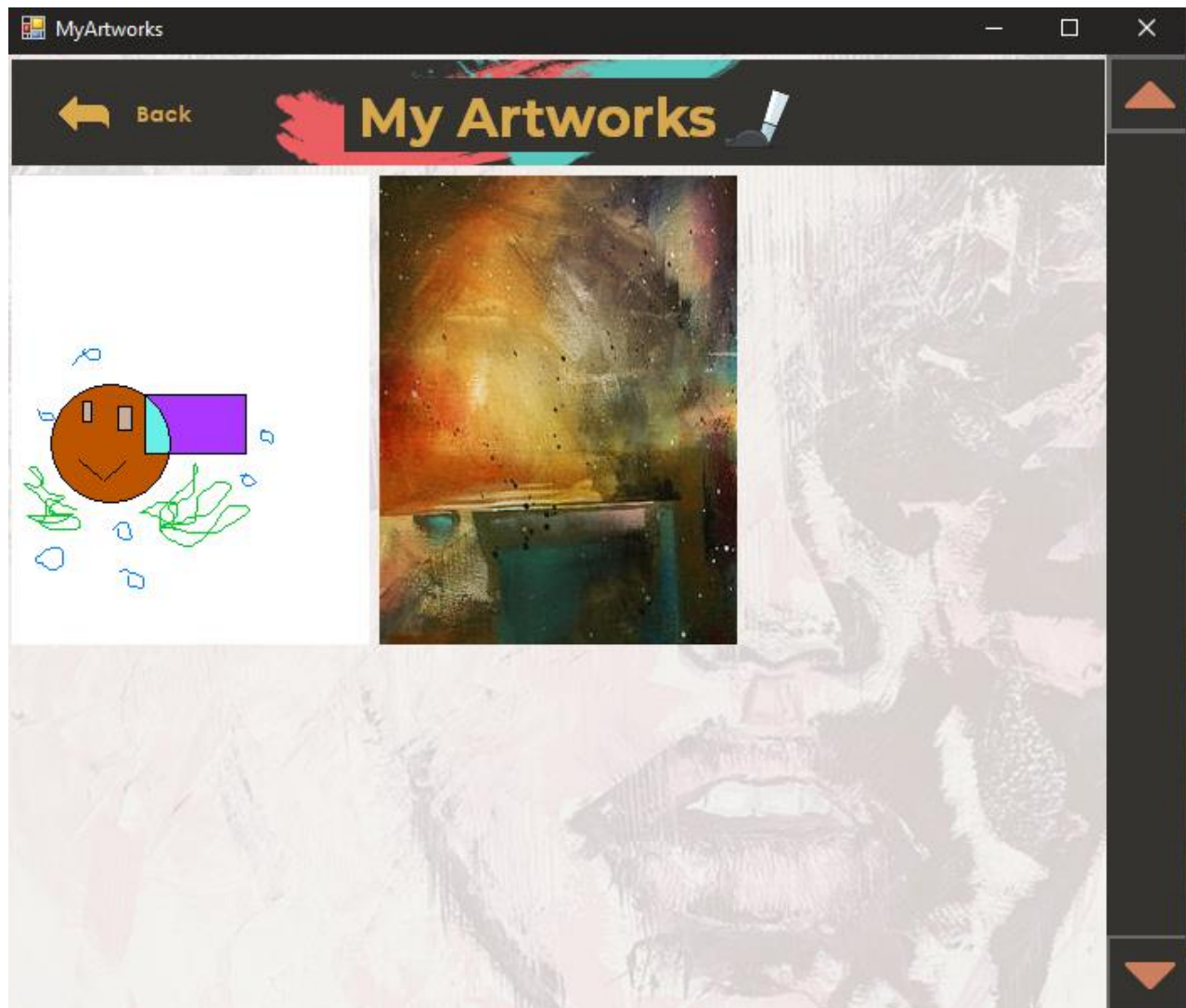
This is the "View Artworks Form". By simply clicking on their artwork itself they will be directed to this page and users can post a comment about the artwork. If a user is interested in the artwork there is a "Contact Artist" feature which they can submit a form to the system to contact its artist.



# iXhibit

Arganza, Patrick Eugene P.	Estras, Julianne France	Date: December 3, 2021
Chaluangco, Alkian Rae D.	Varela, Chenie B.	

## My Artworks



All drawings from the Draw feature and uploaded photos/artworks/paintings are saved here. This displays all the artworks that are saved. Users may be able to scroll their artworks by using the customized and designed scrollbar that adds artistic beauty to the feature.



# iXhibit

Arganza, Patrick Eugene P.	Estras, Julianne France	Date: December 3, 2021
Chaluangco, Alkian Rae D.	Varela, Chenie B.	

## Contact Artist Page

First Name Last Name

Email Phone

What type of artwork request are you interested with?

☒ Buy artwork ☐ Customized / Personalized ☐ Collaboration ☐ Others

Message / Details

Submit Message Back

**Contact the Artist!**

Fill up the form and the team will get back to you within 24 hours.

ABOUT THE ARTWORK

Insert Artwork Title

Insert Artwork Description what is all about

Insert Artist Name

First Name Last Name

Miyawaki Sakura

Email Phone

miyawaki@fakegmail.com 09991230517

What type of artwork request are you interested with?

☐ Buy artwork ☒ Customized / Personalized ☐ Collaboration ☐ Others

Message / Details

Hi! I would like to have a customized artwork featuring an apple.

Submit Message Back

**Contact the Artist!**

Fill up the form and the team will get back to you within 24 hours.

ABOUT THE ARTWORK

Insert Artwork Title

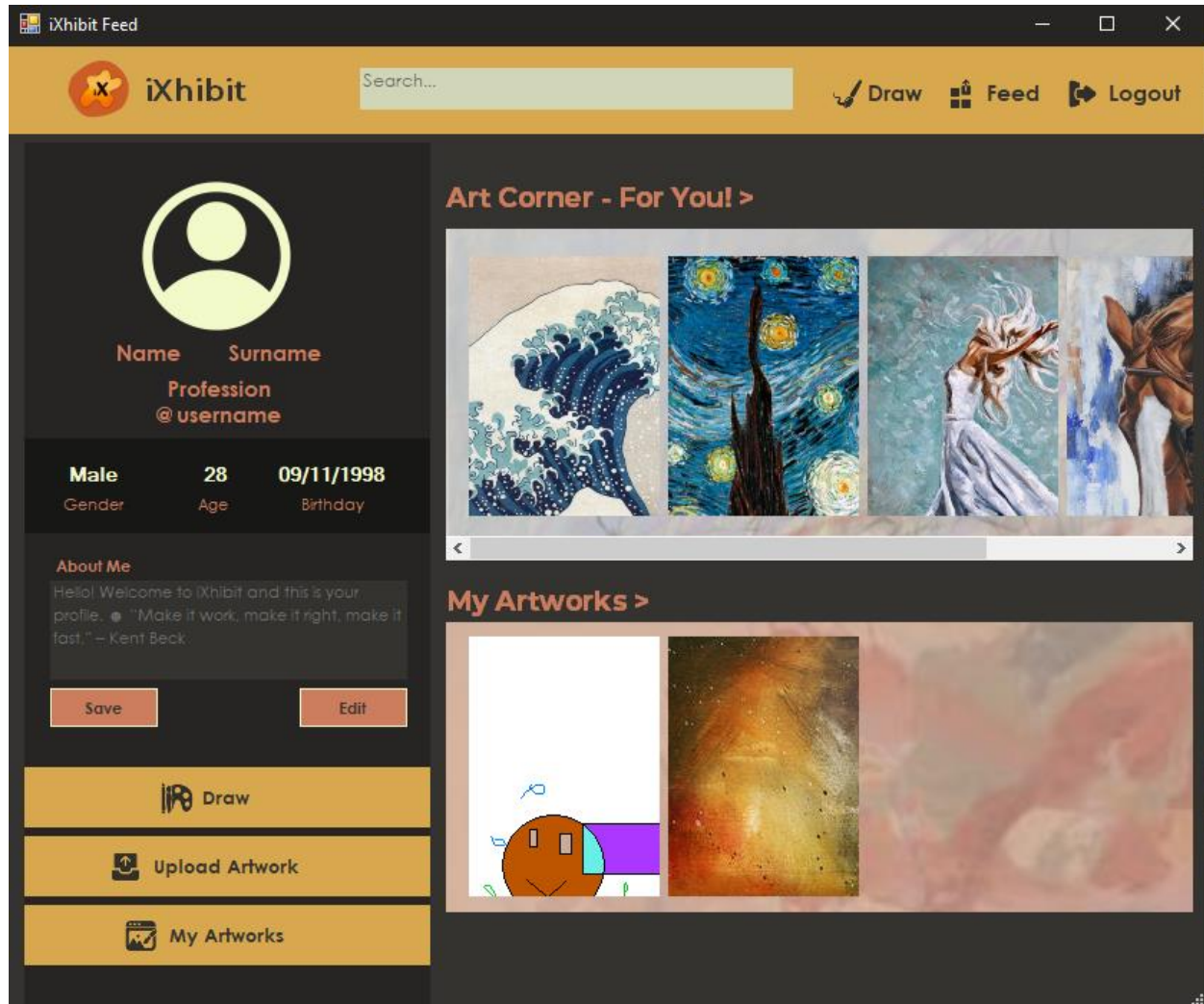
Insert Artwork Description what is all about

Insert Artist Name

This is a form for contacting the artist of the artwork selected for an interested user/client/buyer. Interested users may submit this form with their information and contact in order to notify the artist about their artwork. The contact form also displays the information about the artwork. This is still a developing feature as of now.

iXhibit		
Arganza, Patrick Eugene P.	Estras, Julianne France	Date: December 3, 2021
Chaluangco, Alkian Rae D.	Varela, Chenie B.	

### Other Screenshot Image/s from the System



Main Page Menu where newly drawn and uploaded artworks/images are saved.

# iXhibit

Arganza, Patrick Eugene P.

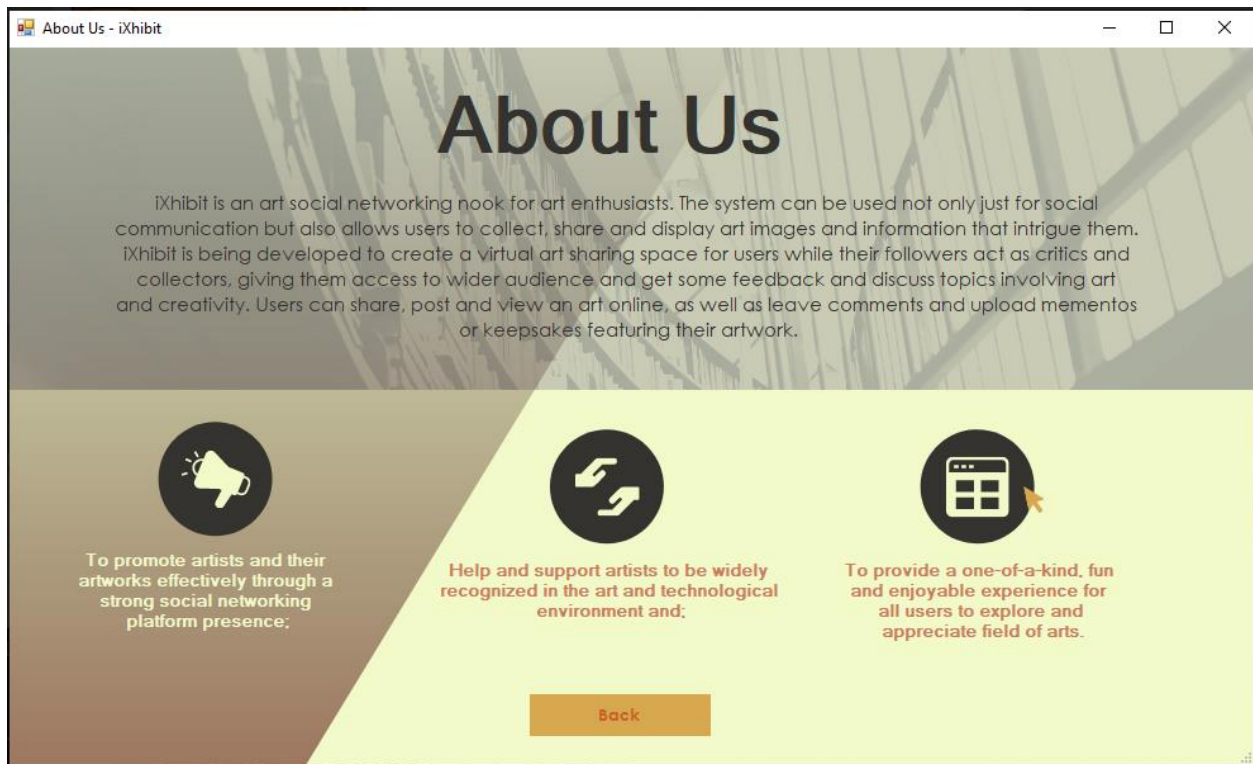
Estras, Julianne France

Date: December 3, 2021

Chaluangco, Alkian Rae D.

Varela, Chenie B.

## About us



This is the form where the objectives and attributes of the system are written. For people who are interested in knowing more about the system then this form will surely help them get their demands in the system. From the description of the system to the objectives and goals the system is aiming for.

# iXhibit

Arganza, Patrick Eugene P.

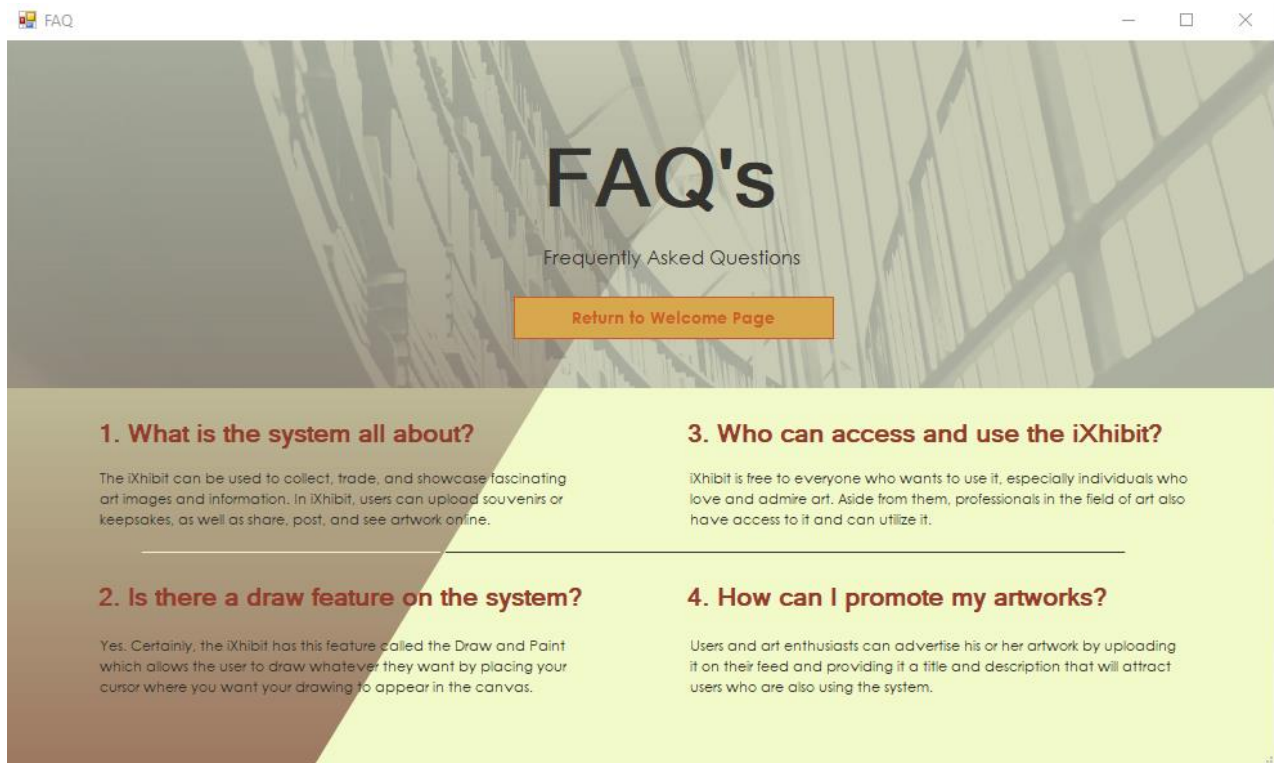
Estras, Julianne France

Date: December 3, 2021

Chaluangco, Alkian Rae D.

Varela, Chenie B.


## FAQ



This is the form for the Frequently Asked Questions are written. These are some of the questions that will surely answer most of the concerns of the user. Just like any other developers who are concern on the demands of their users. Creating such form is indeed a very helpful feature.

iXhibit		
Arganza, Patrick Eugene P.	Estras, Julianne France	Date: December 3, 2021
Chaluangco, Alkian Rae D.	Varela, Chenie B.	

### Chat Message



Just like any other social networking application, our system is also included with a chat message feature. It is where other artists can interact with each other with the use of our system. Since artist also do collaborations then communication is a must in their industry.

# iXhibit

Arganza, Patrick Eugene P.

Estras, Julianne France

Date: December 3, 2021

Chaluangco, Alkian Rae D.

Varela, Chenie B.

## Post Discussion

Post Comment...

Post Comment


JOIN THE DISCUSSION

Post Comment

JOIN THE DISCUSSION



Good Job!



This is dope!

This is the feature where you can comment on artworks and join discussions. Since we are also focusing on interactions then including a feature like this is a must to meet the objective.

# iXhibit

Arganza, Patrick Eugene P.

Estras, Julianne France

Date: December 3, 2021

Chaluangco, Alkian Rae D.

Varela, Chenie B.