

CIE

Atlantic Online

Mock Exam

Guide for

students



Online exam guidelines for students

1. Online exam Rules

- Students must have their **camera and microphone on at ALL times**.
- Students are **not allowed to get up or leave the room** during the exam.
- Students are not allowed to have **any other webpages or apps open** except for Zoom and the test platform.
- Students are not allowed to have **course books, notes or any other course material** with them.
- Students must **follow the instructions regarding materials** allowed for the exam.
- Students are **not allowed to talk to anyone** while doing the exam.
- Parents must be visible within the camera range, but **should remain behind the student and keep a proper distance**.
- Parents should make sure that their **phones are switched off** and that they **don't distract or communicate** with the student at any given time during the exam.
- If students or parents **violate ANY** of the rules, the following penalties will be applied:
 - 1st time: A warning is issued and recorded with no score deduction.
 - 2nd time: A formal warning is issued and recorded with a 25% total score deduction.
 - 3rd time: A formal warning is issued and recorded with a 50% total score deduction.
 - 4th time: Removal from the exam and receiving a zero (0) for the exam.

2. What equipment must students prepare for the exam?

- Students must be **in a quiet space with sufficient light and air**.
- There should be no noise or distractions in the room.
- Students must access the exam platform and the Zoom meeting **on a computer or laptop** with a working camera and microphone. (**Not a phone or tablet**).
- Students must be signed into the Zoom meeting for the entire duration of the exam or their score might be discounted.
- Students must complete their answers on A4 paper following the instructions listed below under point 5. **Format of exam**.
- Students' **cameras and microphones MUST both be on at ALL times** during the exam.

3. What should students prepare?

- They will need geometrical instruments (including a pair of compasses), electronic calculators and are allowed tracing paper.
- As this is a final exam it will cover all topics studied during the course and test all skills/knowledge.

4. Exam platform

- Students can access the online exams at the following website.
- ieltstest.agfivestars.vn

5. Format of exam

- The exam questions will be delivered online, but students need to complete all answers and show their working on blank A4 paper.
- There will be no space provided to enter answers online, and so students should not waste time trying to find space to do so or enter answers online – the platform will only show the questions.
- Students must write the page number at the top of each page.
- Students must write their name and class at the top of each page.
- Students must write the question number with the answer for each question below.
- Students do not need to write the question.
- Students must write their answers clearly, showing all working as necessary.
- Students should draw a line across the page after each question answered.

See example:

Write your name and the date at the top of every page. Also number the pages, i.e. Page 1, 2, 3...

Q1)

ANSWER $19\% < 0.719^5 < \sqrt{0.038} < \sin$

NOTE: ANSWERS ABOVE THE LINE!

Answers above the line

Q2)

IF NOT ANSWERED
LEAVE SPACE TO
ANSWER LATER!

ANSWER

Line after each question

Leave spaces for questions you can't answer

Q3)

$$r = 2.5 \text{ cm}$$

$$C = 2\pi r = 2\pi \times 2.5 = 15.7079...$$

$$= 15.7 \text{ 3SF}$$

ANSWER 15.7 cm


Q4)

SCORE of 4 occurs 8 TIMES.

$$\text{SECTOR ANGLE} = \frac{8}{18} \times 360^\circ = 160^\circ$$

ANSWER 160°

Q5) a)



b)

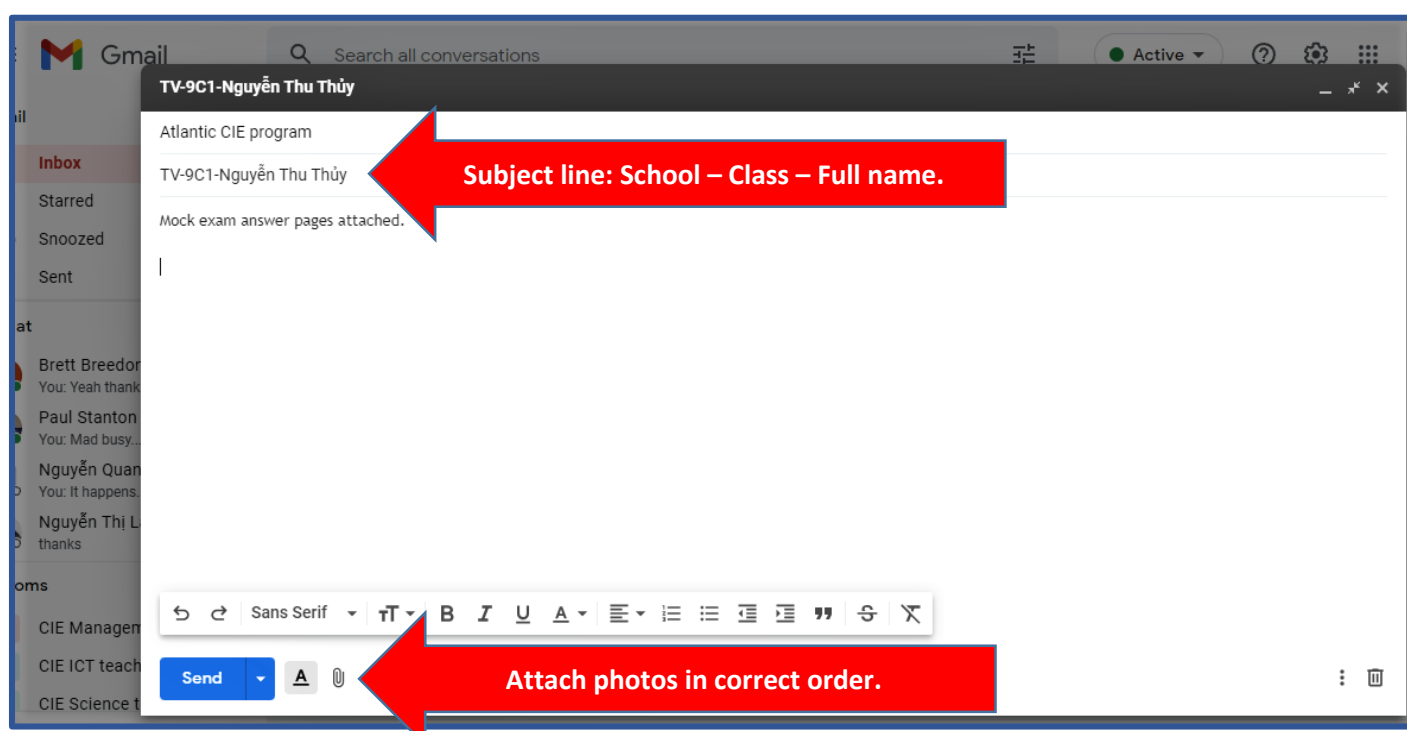
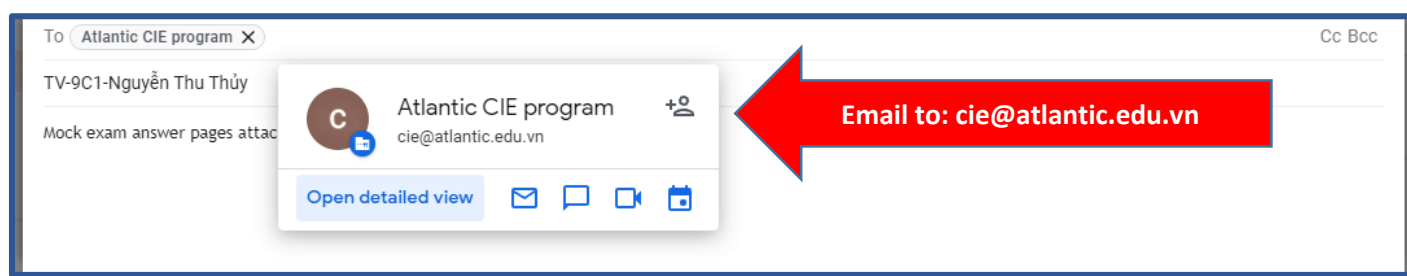


6. Submitting your answer papers

- Completed papers must be scanned or photographed clearly following Atlantic guidelines. (see example above)

Guidelines

- One (1) page per photo, with all answers clearly visible.
- Student name and class, as well as page numbers must be clearly visible too.
 - The scanned or photographed images are taken in high definition and all the working and writing is clearly visible.
 - One page per photo **ONLY**.
 - Students should send **ALL** the images of pages in the correct order, in one email to the email address:
cie@atlantic.edu.vn
 - Subject line format: **School – Class – Full name.**
Example: TV-9C1-Nguyễn Thu Thủy
 - Students can **ONLY** submit by email, and must stay in the Zoom meeting until they have submitted their paper by email and the invigilator from Atlantic has confirmed that they have received the email with the answers attached.



7. Exam duration, start time, log in time

- Students will be given a timetable of when the exam takes place.
- Students need to log in **30 minutes** before the exam.
- Maths exams will be either 90 minutes (Paper 2) or 2.5 hours (Paper 4)

8. Username/Password

- Students will be given a username and password.
- When logging onto the platform, they will see a login page.
- Students must enter their username and password.
- They will be taken that shows their class as a course.
- Click on their class code.
- Do the Practice Test to see how the platform works and what types of questions you might see.
- Read and agree to the Academic honesty pledge for Cambridge International Exams.
- They will click on the subject for which they are to take the exam.
- They will see the exam quiz.
- See the following visual guide below:

HOW TO LOG IN:

- i. Enter the web address for the online testing site.

ieltstest.agfivestar.vn

- ii. This will take you to the login page.

Login Page:

AG FIVE-STAR[®] ENGLISH
an Atlantic Group company

BRITISH COUNCIL IELTS
IELTS TEST CENTER

Welcome to IELTS Practice Test

Username here → Username / email

Password → Password

☐ Remember username

Log in

[Forgotten your username or password?](#)

- iii. Enter your username and password and click on the blue **Log in** button.

iv. You will be taken to a page that looks like this:

The screenshot shows the Atlantic Group Five-Star English dashboard. At the top, there's a navigation bar with the AG logo and 'Cambridge International Examinations' text. Below this, the dashboard is divided into sections. On the right, there's a 'Your name here' field. Below it, there's a 'BRITISH COUNCIL IELTS' logo. The main content area has a 'Recently accessed' section with 'No recent courses' and an 'Overview' section. In the 'Overview' section, there's a block for 'CIE Online Exams IGCSE Mathematics Mock Exams' with a '0% complete' progress bar. A red arrow points to this block with the text 'Click here to access the mock exam'.

v. Click on the “**IGCSE Mathematics Mock Exams**” block in the “Overview” section to access your exam. You will see:

The screenshot shows the 'Academic Honesty Pledge' page. At the top, there's a navigation bar with 'Dashboard', 'My Courses', and 'This course' links. Below this, the page title is 'Academic Honesty Pledge'. The main content area contains the text of the pledge, which states that the user affirms not to give or receive unauthorized help on the exam. Below the text, there's a list of prohibited actions: giving help to anyone else, receiving help from anyone else, searching or copying any material from the Internet, from course books or notes, or from other sources, accessing a dictionary or translation services, and sharing any information about the exam—including the questions, question types or my answers—with anyone else. At the bottom of the page, there's a 'Student agreement' button. A red arrow points to this button with the text 'Open the Student Agreement and answer “Yes” to all questions'.

There are five questions and you must answer yes to all of them or your result will not be able to be used or be valid.

Make sure to answer all the questions.

When you have done so, click on **Finish attempt...** and follow the instructions.

Student name

Please read and answer below: Marked out of 5.00 Not yet answered

I affirm that in taking this exam, I agree to:

- not give help to anyone else.
☐ Yes
☐ No
- not receive help from anyone else.
☐ Yes
☐ No
- not search or copy any material from the Internet, from course books or notes, or from other sources.
☐ Yes
☐ No
- not access a dictionary or translation services.
☐ Yes
☐ No
- not share any information about the exam—including the questions, question types or my answers—with anyone else.
☐ Yes
☐ No


Finish attempt ...

DOING THE ONLINE EXAM.

When you have completed the Student Agreement and returned to the main page, you will see the exam paper here:

Student name

Dashboard My Courses This course



Student agreement

Not attempted

IGCSE Mathematics - Mock Paper 2 - 25.09.21

IGCSE Mathematics - Mock Paper 2 - 25.09.21

Not attempted

You will see your exam here

Exam here

Follow us

CƠ SỞ 1
 Atlantic Five-Star English Lạc Trung
 33 Phố Lạc Trung, Quận Hai Bà Trưng, Hà Nội
 Tel: 024 7108 8033 | Hotline: 093.633.9009
 Email: cso-lactrung@atlantic.edu.vn

CƠ SỞ 2
 Atlantic Five-Star English Hoàng Ngân
 125 Hoàng Ngân, Quận Cầu Giấy, Hà Nội
 Tel: 024 7108 0033 | Hotline: 0903215633
 Email: cso-hoangngan@atlantic.edu.vn



When you click, you will see this page:

Student name

AG FIVE-STAR ENGLISH on Atlantic Group company

BASHBOARD MY COURSES THIS COURSE

My courses > IGCSE-Maths-G9 > IGCSE Mathematics - Mock Paper 2 - 25.09.21 > IGCSE Mathematics - Mock Paper 2 - 25.09.21

IGCSE Mathematics - Mock Paper 2 - 25.09.21

Attempts allowed: 2
Time limit: 1 hour 30 mins
Grading method: Highest grade

Attempt quiz now

Only press here when your invigilator tells you to!

Follow us
f y G+ t

CƠ SỞ 1
Atlantic Five-Star English Lạc Trung
33 Phố Lạc Trung - Quận Hai Bà Trưng - Hà Nội

CƠ SỞ 2
Atlantic Five-Star English Hoàng Ngân
125 Hoàng Ngân - Quận Cầu Giấy - Hà Nội

When you click on the

Attempt quiz now

you will be taken to this page and see an

orange box.

Student name

AG FIVE-STAR ENGLISH on Atlantic Group company

BASHBOARD MY COURSES THIS COURSE

My courses > IGCSE-Maths-G9 > IGCSE Mathematics - Mock Paper 2 - 25.09.21 > IGCSE Mathematics - Mock Paper 2 - 25.09.21

IGCSE Mathematics - Mock Paper 2 - 25.09.21

Start attempt

Timed quiz

The quiz has a time limit of 1 hour 30 mins. Time will count down from the moment you start your attempt and you must submit before it expires. Are you sure that you wish to start now?

Start attempt Cancel

DON'T press this button until your invigilator tells you to or you will have less time to complete your exam!!!

Follow us
f y G+ t

CƠ SỞ 2
Atlantic Five-Star English Hoàng Ngân
125 Hoàng Ngân - Quận Cầu Giấy - Hà Nội

When your invigilator tells you to, press the

Start attempt

button and your exam will begin.

In the online exam you will see this:

The screenshot shows the Atlantic Online Exam interface. At the top, a blue header bar contains a yellow timer displaying "Time left 1:29:53", a red arrow pointing left with the text "Time left for exam", and a "Student name" dropdown menu. On the left, a large orange box contains the following text:

MATHEMATICS
Paper 2 (Extended)
Candidates answer online
Additional Materials:
Electronic calculator
Geometrical instruments and rulers
Blank paper
Tracing paper (optional)

READ THESE INSTRUCTIONS FIRST
Answer all questions.
Electronic calculators should be used.
If the degree of accuracy is not specified in the question, and if the answer is not exact, give the answer to three significant figures. Give answers in degrees to one decimal place.
For π , use either your calculator value or 3.142.
The number of marks is given in brackets [] at the end of each question or part question.
The total of the marks for this paper is 100

On the right, a red arrow points left with the text "Instructions for exam". At the bottom right, a red arrow points right with the text "Go to next page", and a small orange button labeled "Next page" is visible.

On each page of the exam, you will see a box with the questions.

There is one question per page.

You can use the buttons in the bottom, right-hand corner to move between pages.

The screenshot shows the Atlantic Online Exam interface on a question page. At the top, a blue header bar contains a yellow timer displaying "Time left 1:13:20" and a "Student name" dropdown menu. On the left, a large orange box contains a blue rounded rectangle with the text:

Q 11
Question will be here – Remember all your answers and work needs to be done on paper and not online.

At the bottom right, a red box contains the text "Move between pages" with two red arrows pointing down to two buttons: "Previous page" and "Next page".

When you have answered all the questions, you will see a button that says

Finish Attempt...

The screenshot shows the online exam interface. At the top, there is a blue header bar with a yellow timer displaying "Time left 1:07:51" and a "Student name" dropdown menu. Below the header, a question box is visible with the text: "Question will be here – Remember all your answers and work needs to be done on paper and not online." and a mark value of "[2]". At the bottom right, there are two buttons: "Previous page" and "Finish attempt ...". The "Finish attempt ..." button is circled in red. A red callout box with a large red arrow points to this button, containing the text: "DON'T press this button until your invigilator tells you to and only when you have answered all questions!!!".

When you click on finish attempt you will see this page:

The screenshot shows the "Summary of attempt" page for "IGCSE Mathematics - Mock Paper 2 - 25.09.21". The page includes a breadcrumb trail: "Courses > CIE Online Exams > IGCSE-Maths-G9 > IGCSE Mathematics - Mock Paper 2 - 25.09.21 > IGCSE Mathematics - Mock Paper 2 - 25.09.21 > Preview > Summary of attempt". The page title is "IGCSE Mathematics - Mock Paper 2 - 25.09.21" followed by "Summary of attempt". On the right, there is a "Quiz navigation" sidebar with buttons for "Finish attempt ..." and "Start a new preview". At the bottom, there are two buttons: "Return to attempt" and "Submit all and finish". Both buttons are circled in red. Red callout boxes with arrows point to these buttons. The first callout says: "Click here if you want to check questions again." and the second callout says: "Click here to finish – you can't go back if you click here". A message at the bottom states: "This attempt must be submitted by Thursday, 25 September 2021, 3:56 PM."