



UNIVERSITÉ DU
LUXEMBOURG

My University IT account

Index

Your IT account	3
First login	4
Modify your password	6
Your applications	7
Useful information	9

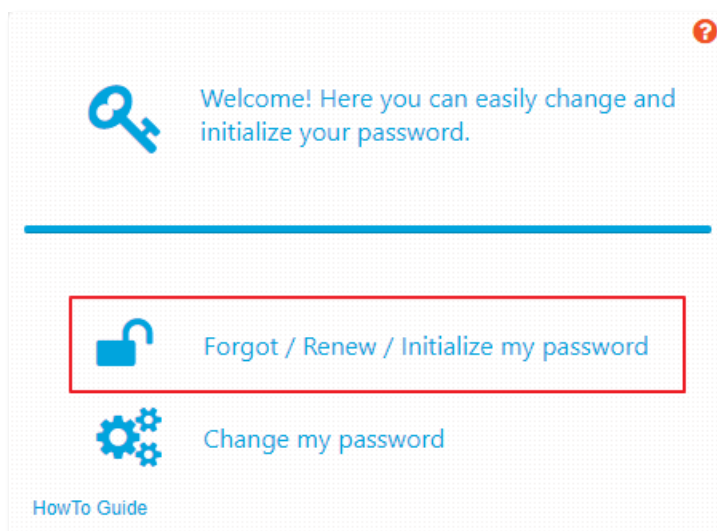
Your IT account

Congratulations, you have just obtained your IT account at the University of Luxembourg! If you had a temporary account or if you didn't have any account, you must follow the [First login](#) procedure from this guide.


Your IT account is valid for the duration of your registration for the current semester and will be extended to the following semester upon completion of your re-enrollment upon payment of the registration fees. In the event of non-payment, your computer account will be automatically deactivated the day after the official start of each semester


First login

Before your first login, you must initialize your password via the link: <https://passwordreset.uni.lu>



Welcome! Here you can easily change and initialize your password.

 [Forgot / Renew / Initialize my password](#)

 [Change my password](#)

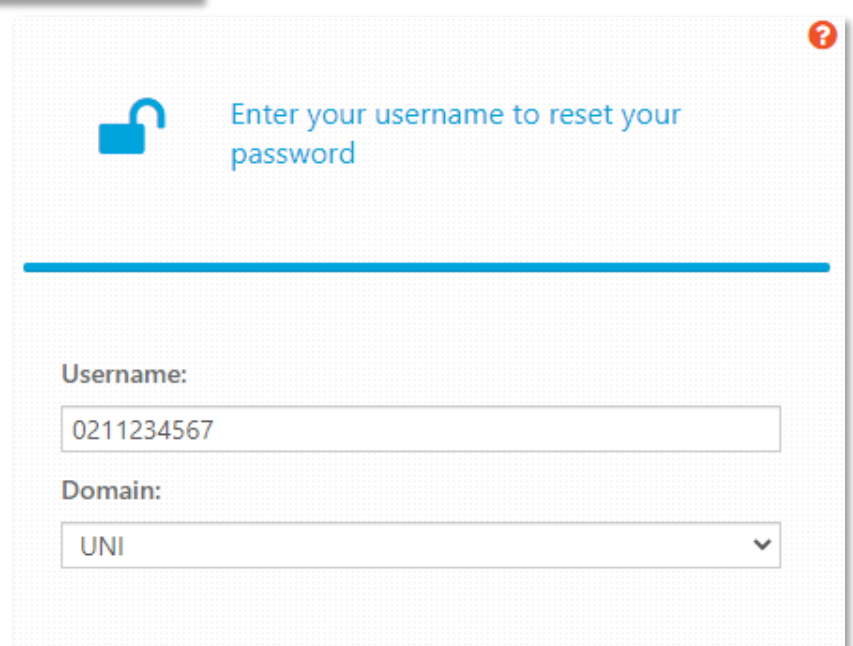
[HowTo Guide](#)


Please click on the first link to start the initialization procedure.

NB: Your temporary account password is not transferred to the IT account.

Enter your student ID (**10 characters**).

Important: the domain must be « UNI » for your IT account, please don't select « ACME-PENDING » as it is reserved to temporary accounts.




 Enter your username to reset your password

Username:

Domain:

First login



The screenshot shows a login interface with a blue padlock icon and the text "Select by which means you want receive your PIN code." Below this is a horizontal progress bar with five numbered circles (1 to 5). Under the progress bar, there are two radio button options: "By SMS" (which is selected) and "By e-mail".

If you have indicated your private GSM number and your private email address during your enrolment at the University, you will have the choice of how to receive the confirmation PIN code.

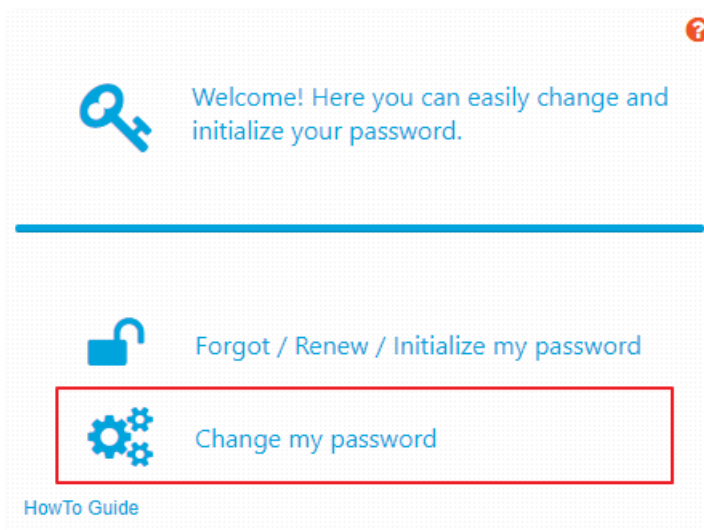
Once the PIN code has been entered, you will have the possibility to create your IT account password. It must meet the requirements indicated in the brochure that you will find here: <https://www.en.uni.lu/media/files/seve/passwordreset>



**Your password is personal, confidential,
and must not be given to anyone**

Change your password

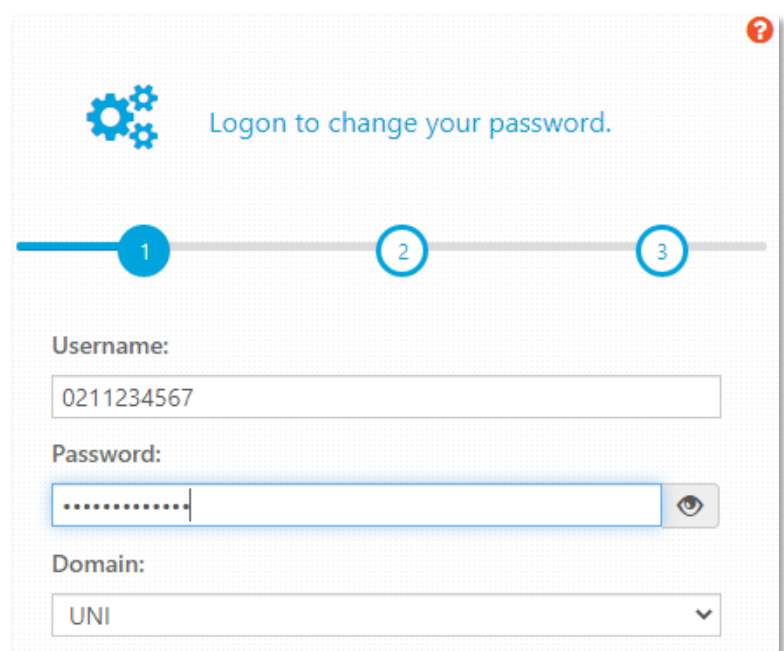
If you wish to change your password, you can do it via the link: <https://passwordreset.uni.lu>



Please click on the second link to start the password modification procedure.

Enter your student ID
(**10 characters**).

Important: the domain must be « UNI » for your IT account, please don't select « ACME-PENDING » as it is reserved to temporary accounts.



The screenshot shows the 'Login to change your password' page. At the top, there is a gear icon and the text 'Login to change your password.' Below this is a progress bar with three steps: 1 (active), 2, and 3. The form contains three fields: 'Username:' with the value '0211234567', 'Password:' with a masked input field (dots) and an eye icon to toggle visibility, and 'Domain:' with a dropdown menu showing 'UNI'.

Your applications

You will find information related to the access to the following applications on this page: <https://wwwen.uni.lu/etudiants/informations utiles de a a z/mot de passe/>

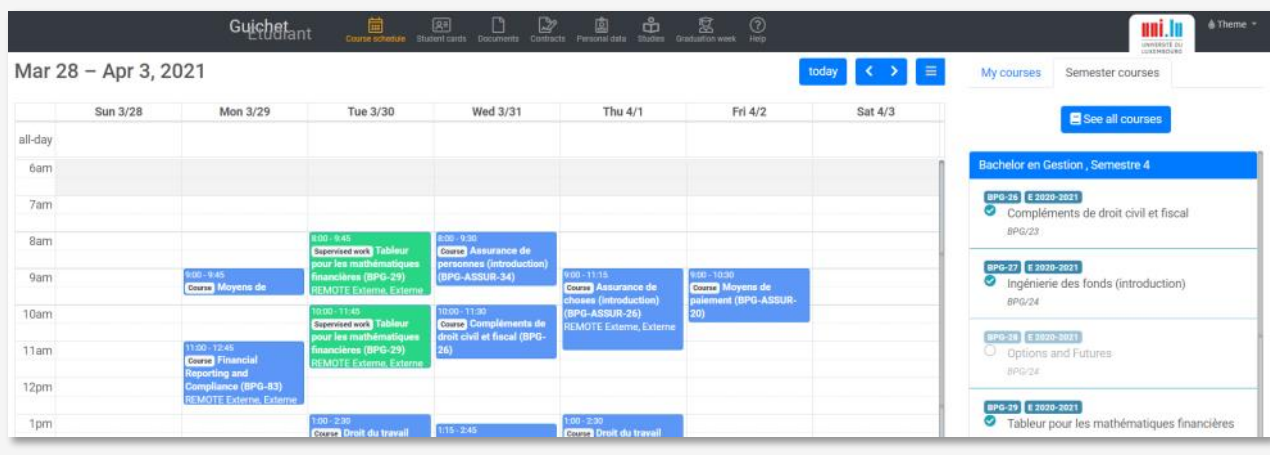


GUICHET ETUDIANT

<https://inscription.uni.lu/Inscriptions/Student/GuichetEtudiant>

The « Guichet étudiant » is the application you will use along all your studies at the University of Luxembourg.

You will be able to consult your course schedule, update your personal information, top up your student card credit for the photocopies, print out your transcripts of grades, register for courses and exams ...




MOODLE

<https://moodle.uni.lu>

Moodle is a collaborative platform for exchange and interaction between teaching staff and students. It is also used for distributing course materials.

Moodle helps you manage your studies effectively and gives you the opportunity to take part in discussion forums with other students and teachers.

Your applications



OWA

<https://owa.uni.lu>

A student address based on the following pattern has been created for you: **firstname.lastname.001@student.uni.lu**

If you wish to change your password, please comply with the following security guidelines :

- * At least 8 characters
- * At least 1 capital letter (A)
- * At least 1 small letter (a)
- * At least 1 number (1234567890)
- * At least 1 symbol (\$@!* ...)

Useful information



IT Helpdesk for Students

An online training on the platforms used by the University (Moodle, Guichet étudiant, OWA ..) is organized just before the start of the new academic year. You will soon receive an invitation.

The **IT Helpdesk for Students** team is also present on the different campuses:

- * **Belval:** Student Lounge, MAE, on Tuesdays and Thursdays
- * **Kirchberg:** CEST Lounge, on Mondays and Wednesdays



Study remotely

You can find information related to the remote teaching on this page:
<https://remote.uni.lu/study-remotely/>



Reenrolment

You have to re-enroll online every semester using your user details and pay your enrolment fees each semester.

For more information, please check this webpage: [https://wwwen.uni.lu/etudiants/informations utiles de a a z/reinscription](https://wwwen.uni.lu/etudiants/informations_utiles_de_a_a_z/reinscription)