

blinkit

India's Last Minute App

FILTER PANEL

Outlet Location ...

All

Outlet Size

All

Item Type

All

\$1.20M

TOTAL SALES



\$141

AVG SALES



8523

NO OF ITEMS

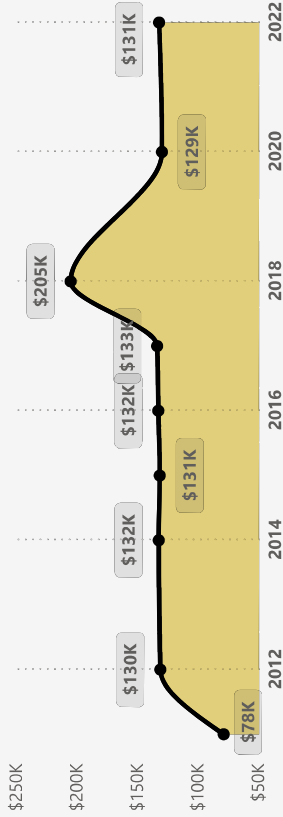


3.9

AVG RATING

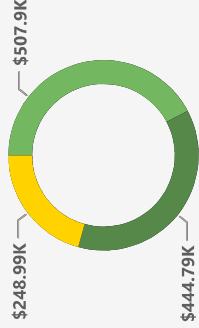


Outlet Establishment Year




OUTLET SIZE

Medium Small High



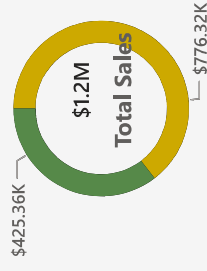
OUTLET LOCATION

100%

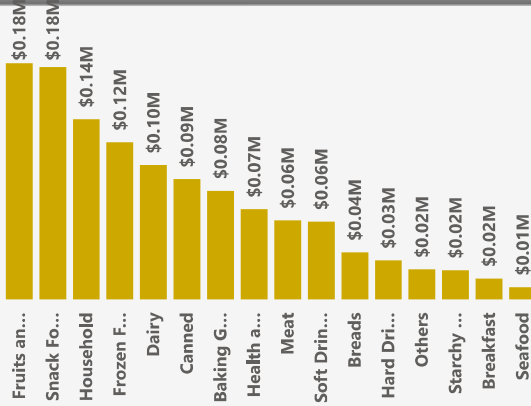


FAT CONTENT

Low Fat Regular

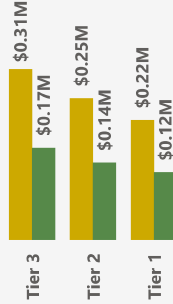


Item Type



FAT BY OUTLET

Low Fat Regular



OUTLET TYPE

Outlet Type	Total Sales	No of items	Avg Sales	Avg Rating	Sum of Item Visibility
Supermarket Type3	\$130.71K	935	\$140	4	54.80
Supermarket Type2	\$131.48K	928	\$142	4	56.62
Grocery Store	\$151.94K	1083	\$140	4	113.57
Supermarket Type1	\$787.55K	5577	\$141	4	338.65