


Credit Card Financial Dashboard

Credit Card Transaction Report

Credit Card Customer Report



Credit Card Transaction Report

Revenue
55M

Interest
8M

Tran Amount
45M

Tran Count
656K

Q4

Q3

Q2

Q1

Week_Start_Date

All

F

M

Silver

Gold

Blue

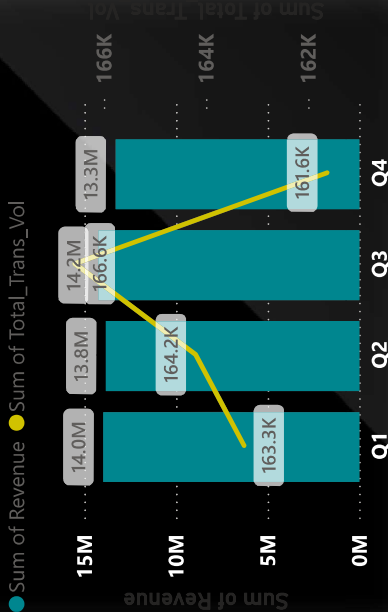
Platin...

M...

Low

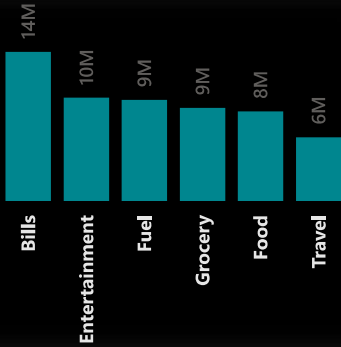
High

Revenue and Total Trans Count

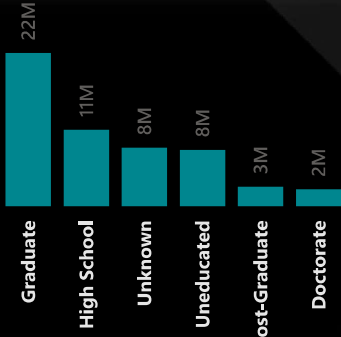


Card_Category	Sum of Revenue	Sum of Total_Trans_Amt	Sum of Interest_Earned
Platinum	1,135,608	953314	161,629
Gold	2,454,072	2024078	373,784
Silver	5,586,332	4586746	812,081
Blue	46,139,398	36957875	6,495,888
Total	55,315,410	44522013	7,843,382

Revenue by Expenditure Type



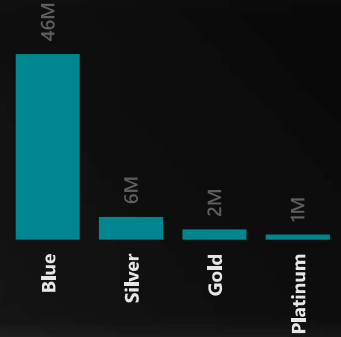
Revenue by Education Level



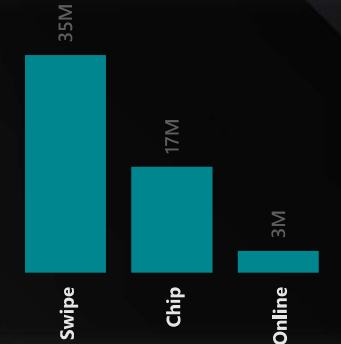
Revenue by Job



Revenue by Card Category



Revenue by Use Chip



Credit Card Customer Report

Revenue
55M

Total Interest
8M

Income
576M

CSS
3.19

Q4

Q3

Q2

Q1

Week_Start_Date

All

M

30.22M

F

25.09M

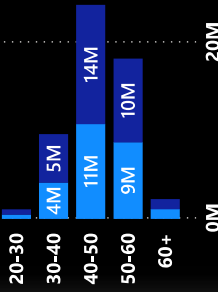
Revenue by Income Group

Gender ● F ● M



Revenue by Age Group

Gender ● F ● M

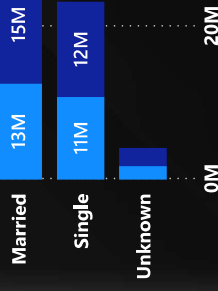


Customer_Job Sum of Revenue Sum of Interest_Earned Sum of Income

Customer_Job	Sum of Revenue	Sum of Interest_Earned	Sum of Income
White-collar	10,114,656	1,441,074	103930
Selfemployed	8,261,758	1,119,742	75313
Retirees	4,535,184	630,359	48675
Govt	8,111,701	1,160,016	88773
Businessman	17,387,832	2,539,390	186959
Blue-collar	6,904,279	952,801	72262
Total	55,315,410	7,843,382	575914

Revenue by Marital Status

Gender ● F ● M



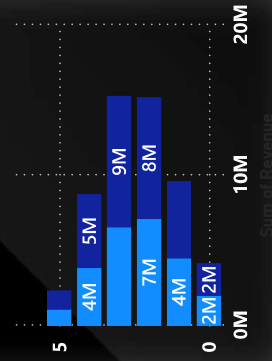
Revenue by Week

Gender ● F ● M



Revenue by Dependent Count

Gender ● F ● M



Revenue by Education Level

Gender ● F ● M



Revenue by State

Gender ● F ● M

