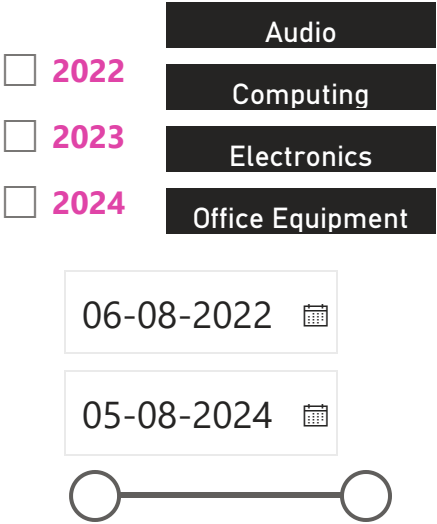
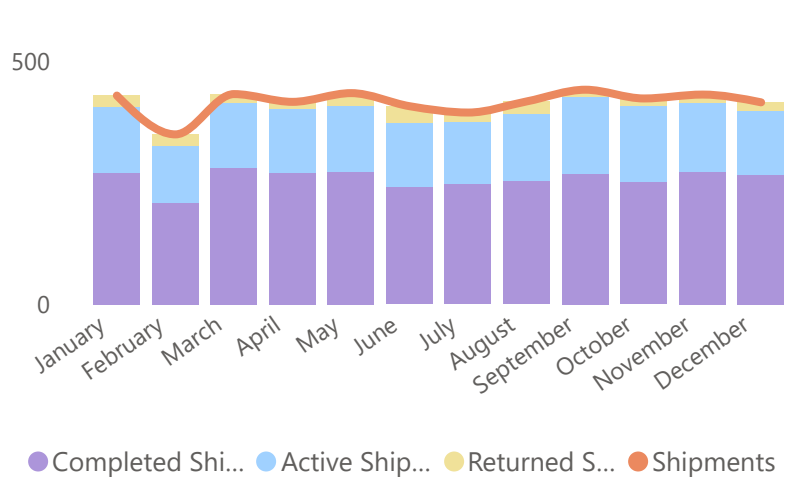


- ☐ January
- ☐ February
- ☐ March
- ☐ April
- ☐ May
- ☐ June
- ☐ July
- ☐ August
- ☐ September
- ☐ October
- ☐ November
- ☐ December

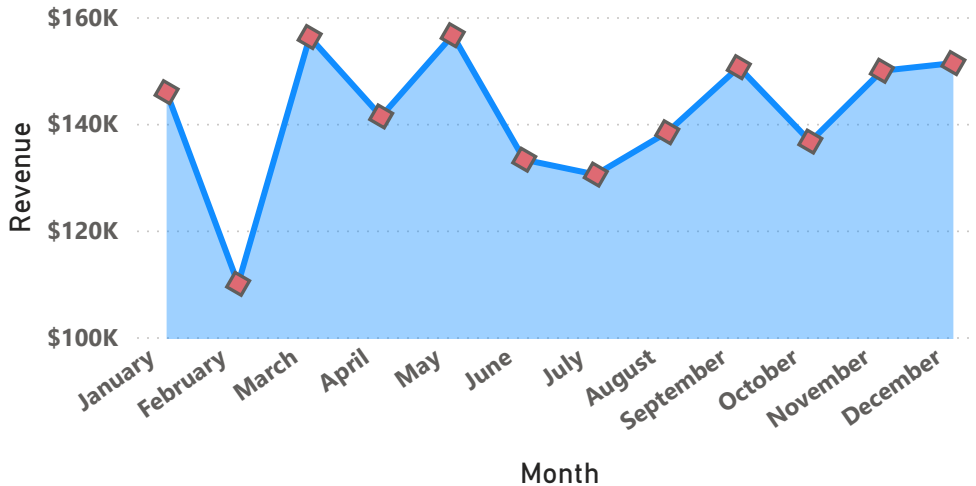
- Australia
- Brazil
- Canada
- China
- France
- Germany
- India
- Japan
- UK
- USA



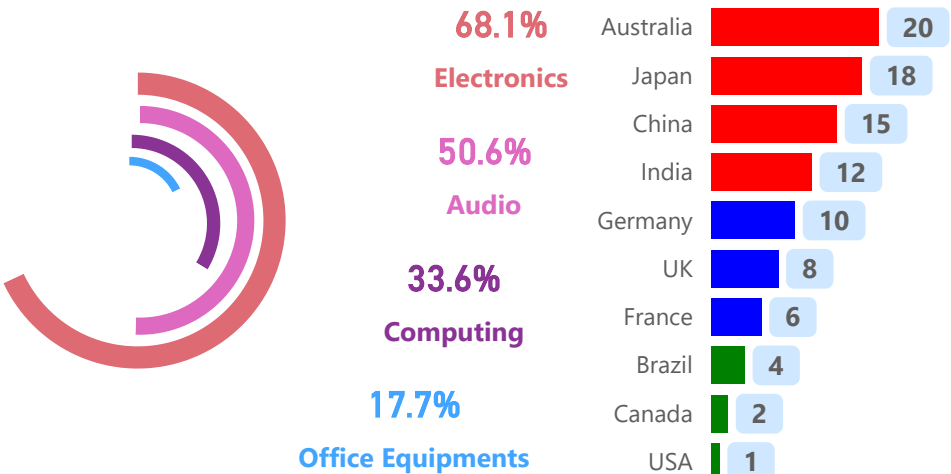
Shipments



Revenue by Month

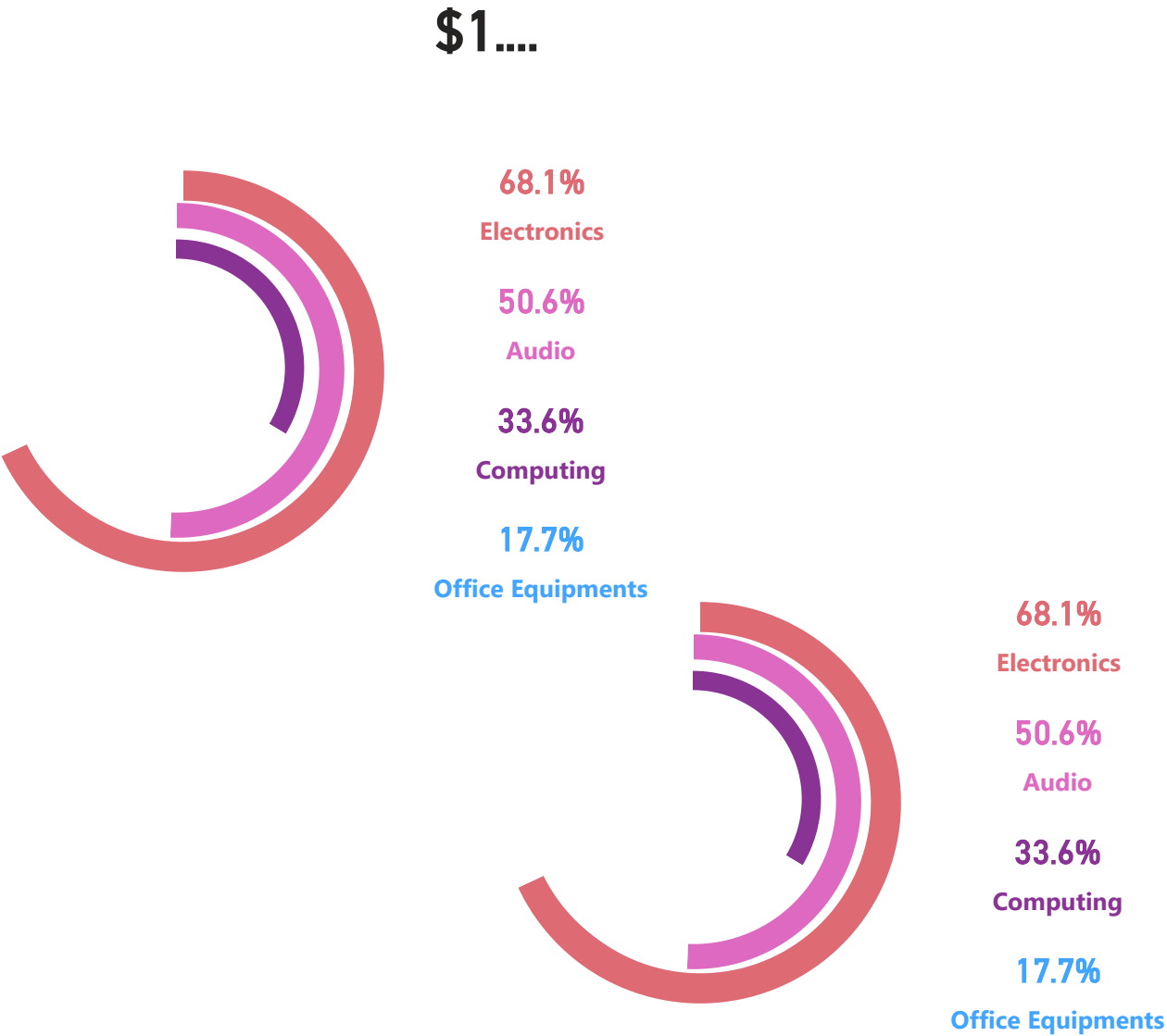


Avg Delivery Time by Geography



Picture	Sales Person	Shipments	Active	Completed	Returned
	Jessica White	269	83	180	6
	Bonnie Lucero	286	88	179	19
	Sandra Henderson	254	64	173	17
	Kayla Banks	270	84	172	14
	Jeffrey Rivera	257	76	169	12
	Brandon Richards	268	87	166	15
Total		5000	1,639	3113	248

Category	Revenue	Target %	Target Diff
Audio	\$5,06,321.6	50.6%	0.49
Computing	\$3,36,429.3	33.6%	0.66
Electronics	\$6,80,524.2	68.1%	0.32
Office Equipment	\$1,77,381.3	17.7%	0.82
Total	\$17,00,656.5	170.1%	-0.70



*Date*

06-08-2022

*Revenue*

\$17,00,656.5

*Shipment*

5000