

BANK LOAN REPORT | SUMMARY



Total Loan Applications

38.6K

MTD

4.3K

MoM

6.9%

Total Funded Amount

\$435.8M

MTD

\$54.0M

MoM

13.0%

Total Amount Received

\$473.1M

MTD

\$58.1M

MoM

15.8%

Avg Interest Rate

12.0%

MTD

12.4%

MoM

3.5%

Avg DTI

13.3%

MTD

13.7%

MoM

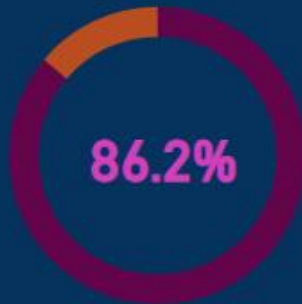
2.7%

Summary

Overview

Details

GOOD LOAN ISSUES



Good Loan Applications

33K

Good Loan Funded Amount

\$370.2M

Good Loan Recived Amount

\$435.8M

BAD LOAN ISSUED



Bad Loan Applications

5.3K

Bad Loan Funded Amount

\$65.5M

Bad Loan Received Amount

\$37.3M

GOOD LOAN ISSUES

loan_status	Total Loan Applications	Total Funded Amount	Total Amount Received	MTD Total Funded Amount	MTD Total Amount Received	Avg Intrest Rate	Avg DTI
Fully Paid	32145	\$35,13,58,350	\$41,15,86,256	\$4,13,02,025	\$4,78,15,851	11.64%	13.17%
Charged Off	5333	\$6,55,32,225	\$3,72,84,763	\$87,32,775	\$53,24,211	13.88%	14.00%
Current	1098	\$1,88,66,500	\$2,41,99,914	\$39,46,625	\$49,34,318	15.10%	14.72%
Grand Total	38576	\$43,57,57,075	\$47,30,70,933	\$5,39,81,425	\$5,80,74,380	12.05%	13.33%

State

All

Grade

All

Purpose

All

BANK LOAN REPORT | OVERVIEW



Summary

Overview

Details

Select Measure

Total Amount Received ▾

State

All ▾

Grade

All ▾

Good vs Bad

All ▾

Total Loan Applications

38.6K

MTD
4.3K

MoM
6.9%

Total Funded Amount

\$435.8M

MTD
\$54.0M

MoM
13.0%

Total Amount Received

\$473.1M

MTD
\$58.1M

MoM
15.8%

Avg Interest Rate

12.0%

MTD
12.4%

MoM
3.5%

Avg DTI

13.3%

MTD
13.7%

MoM
2.7%

Total Amount Received by Month



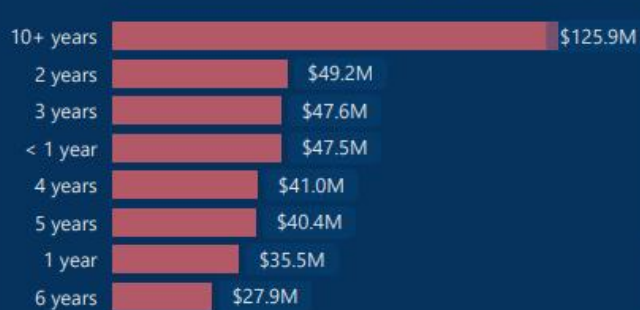
Total Amount Received by State




Total Amount Received by term



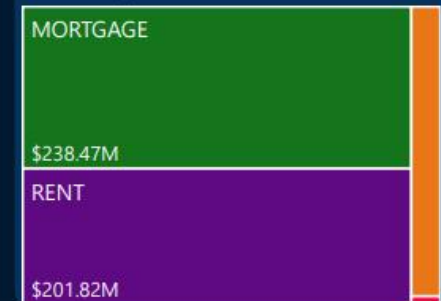
Total Amount Received by Employee Length



Total Amount Received by Purpose



Total Amount Received by Home Ownership



BANK LOAN REPORT | DETAILS



Total Loan Applications

38.6K

MTD

4.3K

MoM

6.9%

Total Funded Amount

\$435.8M

MTD

\$54.0M

MoM

13.0%

Total Amount Received

\$473.1M

MTD

\$58.1M

MoM

15.8%

Avg Interest Rate

12.0%

MTD

12.4%

MoM

3.5%

Avg DTI

13.3%

MTD

13.7%

MoM

2.7%

Summary

Overview

Details

State

All

Grade

All

Good vs Bad

All

ID	Purpose	Home Ownership	Grade	Sub Grade	Issue Date	Total Funded Amount	Int Rate	Installment	Total Amount Received
113179	wedding	MORTGAGE	C	C2	07 August 2021	\$1,000	0.11	32.55	\$704
136316	wedding	RENT	C	C1	07 October 2021	\$3,025	0.10	98.01	\$3,516
152291	wedding	RENT	A	A3	07 November 2021	\$4,800	0.08	149.87	\$5,395
152663	wedding	RENT	B	B5	07 November 2021	\$3,000	0.10	96.75	\$3,162
166437	wedding	RENT	C	C4	07 December 2021	\$9,600	0.11	315.30	\$11,290
169525	wedding	RENT	B	B5	07 December 2021	\$9,000	0.10	290.24	\$10,479
176062	wedding	MORTGAGE	D	D2	07 December 2021	\$2,800	0.12	93.23	\$932
181590	wedding	RENT	D	D5	07 December 2021	\$12,000	0.13	405.03	\$14,581
208827	wedding	RENT	A	A5	08 January 2021	\$10,000	0.08	315.12	\$11,344
211586	wedding	RENT	A	A3	08 February 2021	\$4,000	0.08	124.89	\$4,302
217723	wedding	RENT	B	B4	08 January 2021	\$15,000	0.10	485.00	\$17,460
217987	wedding	OWN	C	C1	08 January 2021	\$4,000	0.11	130.54	\$4,699
218343	wedding	MORTGAGE	C	C1	08 January 2021	\$2,150	0.11	70.17	\$1,518
237776	wedding	MORTGAGE	A	A2	08 January 2021	\$7,000	0.07	217.52	\$7,831
237880	wedding	RENT	B	B3	08 January 2021	\$7,500	0.10	241.41	\$8,689
248108	wedding	RENT	A	A3	08 February 2021	\$3,000	0.08	94.01	\$3,384
249955	wedding	RENT	E	E1	08 March 2021	\$25,000	0.14	856.63	\$18,593
Total						\$43,57,57,075		1,26,09,065.75	\$47,30,70,933