

# My Finance dashboard 21-24

All Time

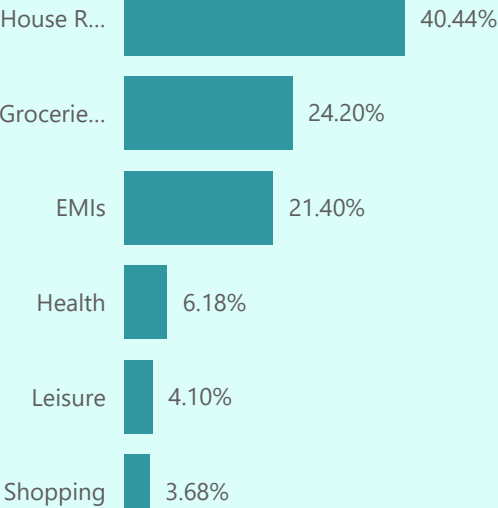
₹ 2M 78 22 ₹ 325.5K

Income Expense % Saving % Net worth Generated

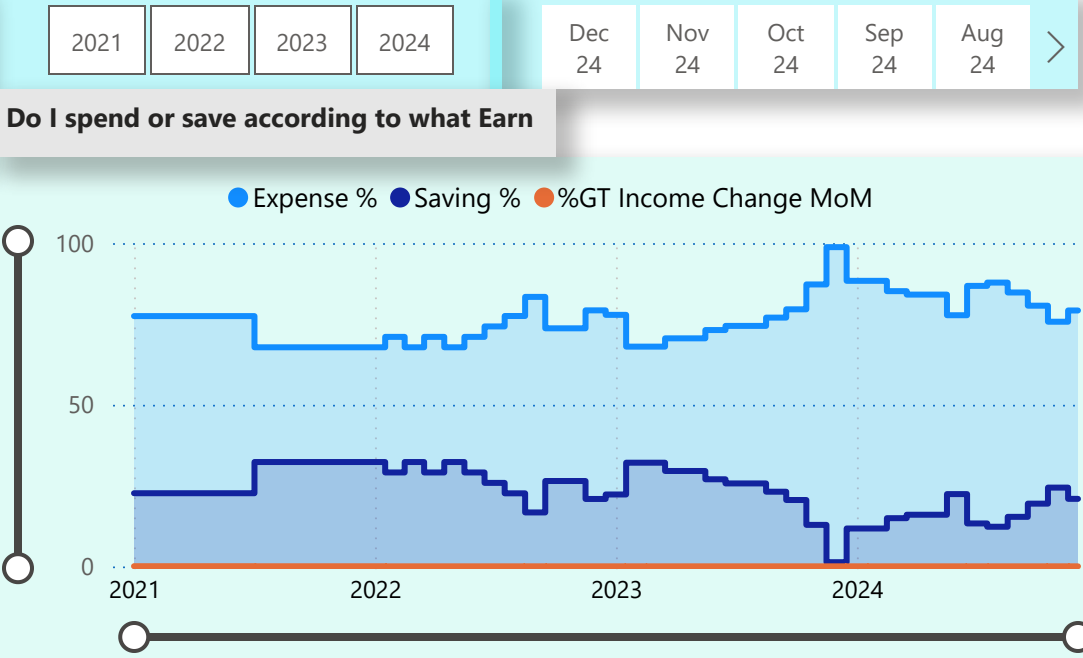
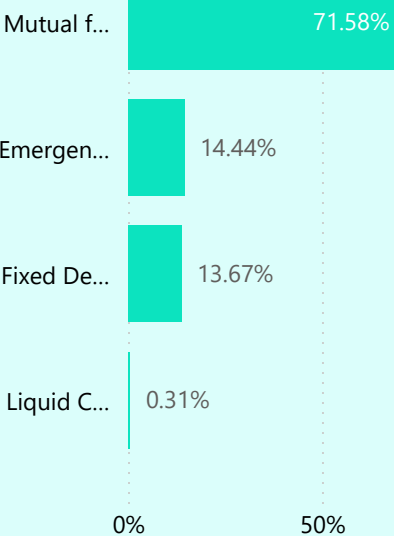
₹ 2M 78 22 ₹ 325.5K

Income Expense % Saving % Net worth Generated

## Where and how do I spend?



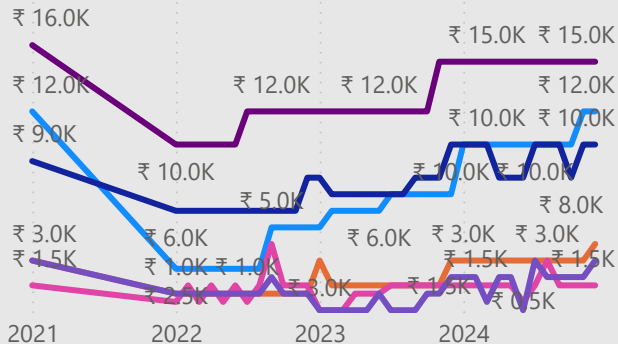
## Where and how do I save?



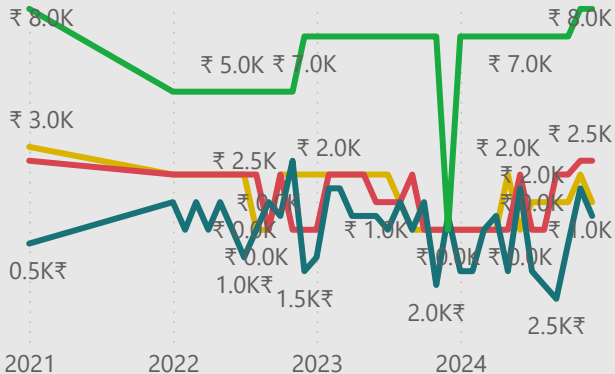
## Details Statement

Year	2021		2022			
Type	Jan 21	Total	Jan 22	Feb 22	Mar 22	Apr 22
<input checked="" type="checkbox"/> Income	₹ 57,500	₹ 57,500	₹ 31,000	₹ 31,000	₹ 31,000	₹ 31,000
Salary	₹ 51,500	₹ 51,500	₹ 30,000	₹ 30,000	₹ 30,000	₹ 30,000
Source 2	₹ 6,000	₹ 6,000	₹ 1,000	₹ 1,000	₹ 1,000	₹ 1,000
<input checked="" type="checkbox"/> Savings	₹ 13,000	₹ 13,000	₹ 10,000	₹ 9,000	₹ 10,000	₹ 9,000
Emergency Fund	₹ 3,000	₹ 3,000	₹ 2,000	₹ 2,000	₹ 2,000	₹ 2,000
Fixed Deposit	₹ 2,500	₹ 2,500	₹ 2,000	₹ 2,000	₹ 2,000	₹ 2,000
Liquid Cash	500 -₹	500 -₹	₹ 1,000	₹ 0	₹ 1,000	₹ 0
Mutual funds	₹ 8,000	₹ 8,000	₹ 5,000	₹ 5,000	₹ 5,000	₹ 5,000
<input checked="" type="checkbox"/> Expense	₹ 44,500	₹ 44,500	₹ 21,000	₹ 22,000	₹ 21,000	₹ 22,000
EMIs	₹ 12,000	₹ 12,000	₹ 2,500	₹ 2,500	₹ 2,500	₹ 2,500
Groceries & Food	₹ 9,000	₹ 9,000	₹ 6,000	₹ 6,000	₹ 6,000	₹ 6,000
Health	₹ 3,000	₹ 3,000	₹ 1,000	₹ 1,000	₹ 1,000	₹ 1,000
House Rent	₹ 16,000	₹ 16,000	₹ 10,000	₹ 10,000	₹ 10,000	₹ 10,000
Leisure	₹ 1,500	₹ 1,500	₹ 500	₹ 1,500	₹ 500	₹ 1,500
Total	₹ 115,000	₹ 115,000	₹ 62,000	₹ 62,000	₹ 62,000	₹ 62,000

**Component** ● EMI ● Groceries & Food ● Health ▶



**Component** ● Emergency Fund ● Fixed Deposit



## comulative Net worth by Date

