



# SALES DASHBOARD

SUPERMARKET SHOP

SALE TYPE

All

PAYMENT MODE

All



Mbutu Labs  
Tech Solutions

YEAR

☐ 2021

☒ 2022

TOTAL SALES

26K



TOTAL PROFIT

5K



PROFIT %

26%



TOP  
PRODUCT  
25 Ft  
5K



TOP  
CATEGORY  
10K



MONTH

☐ Jan

☐ Feb

☐ Mar

☐ Apr

☐ May

☐ Jun

☐ Jul

☐ Aug

☐ Sep

☐ Oct

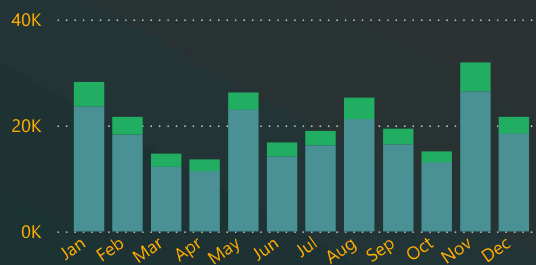
☒ Nov

☐ Dec



MONTHLY

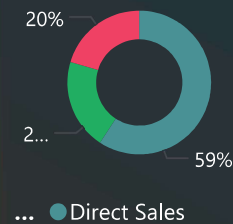
Sum of Total Selling value Profit



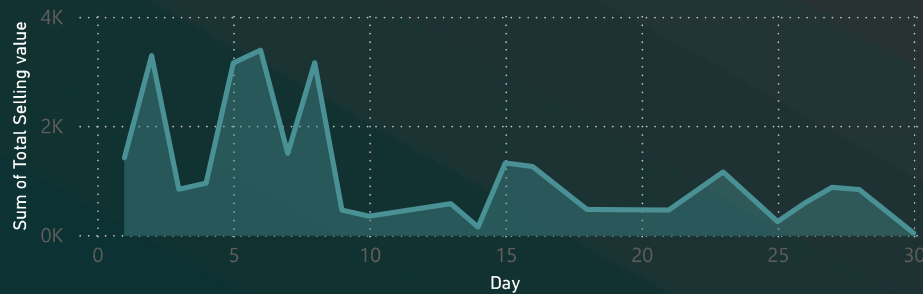
PRODUCT



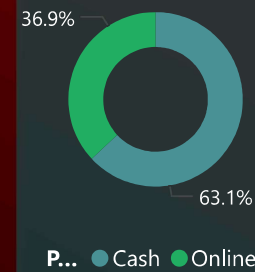
SALES TYPE



DAILY



PAYMENT MODE



CATEGORY

