

# Full Title of the Talk

Paulina Murray

University of Vermont  
Department of Biology  
Burlington, VT 05401 USA

*[paulina.murray@uvm.edu](mailto:paulina.murray@uvm.edu)*

24 February 2021

# Overview

## First Section

Subsection Example

## Second Section

# Bullet Points

- ▶ first item
- ▶ second item
- ▶ third item
- ▶ et cetera
- ▶ last item

# Sequential Bullet Points

- ▶ Text visible on first slide

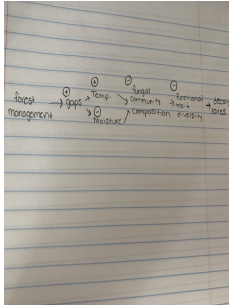
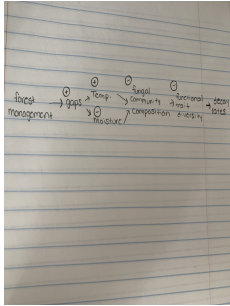
# Sequential Bullet Points

- ▶ Text visible on first slide
- ▶ Text visible on second slide

# Sequential Bullet Points

- ▶ Text visible on first slide
- ▶ Text visible on second slide
- ▶ Text visible on third slide

# Figure



I am posting the same chart twice to see if I can post two pictures in one slide.

# Table

<b>Treatments</b>	<b>Response 1</b>	<b>Response 2</b>
Treatment 1	0.0003262	0.562
Treatment 2	0.0015681	0.910
Treatment 3	0.0009271	0.296

Table: Table caption



# Paragraphs of Text

Sed iaculis dapibus gravida. Morbi sed tortor erat, nec interdum arcu. Sed id lorem lectus. Quisque viverra augue id sem ornare non aliquam nibh tristique. Aenean in ligula nisl. Nulla sed tellus ipsum. Donec vestibulum ligula non lorem vulputate fermentum accumsan neque mollis.

Sed diam enim, sagittis nec condimentum sit amet, ullamcorper sit amet libero. Aliquam vel dui orci, a porta odio. Nullam id suscipit ipsum. Aenean lobortis commodo sem, ut commodo leo gravida vitae. Pellentesque vehicula ante iaculis arcu pretium rutrum eget sit amet purus. Integer ornare nulla quis neque ultrices lobortis. Vestibulum ultrices tincidunt libero, quis commodo erat ullamcorper id.

# Blocks of Highlighted Text

## Block 1

Lorem ipsum dolor sit amet, consectetur adipiscing elit. Integer lectus nisl, ultricies in feugiat rutrum, porttitor sit amet augue. Aliquam ut tortor mauris. Sed volutpat ante purus, quis accumsan dolor.

## Block 2

Pellentesque sed tellus purus. Class aptent taciti sociosqu ad litora torquent per conubia nostra, per inceptos himenaeos. Vestibulum quis magna at risus dictum tempor eu vitae velit.

## Block 3

Suspendisse tincidunt sagittis gravida. Curabitur condimentum, enim sed venenatis rutrum, ipsum neque consectetur orci, sed blandit justo nisi ac lacus.

# Embedded R Code; fragile frame

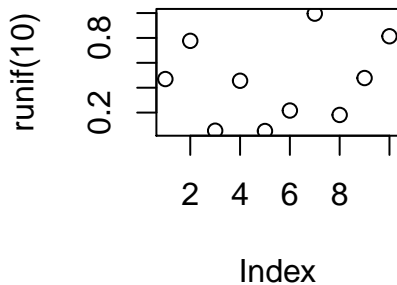
```
# show some output...
```

```
runif(10)
```

```
## [1] 0.6248791 0.5338145 0.4306613 0.4850233 0.88772
```

```
## [8] 0.6723242 0.1284422 0.4801009
```

## Embedded R Figure; fragile frame



# Multiple Columns

## Heading

1. Statement
2. Explanation
3. Example

Lorem ipsum dolor sit amet, consectetur adipiscing elit. Integer lectus nisl, ultricies in feugiat rutrum, porttitor sit amet augue. Aliquam ut tortor mauris. Sed volutpat ante purus, quis accumsan dolor.

# Theorem

Theorem (Mass–energy equivalence)

$$E = mc^2$$

# Verbatim

## Example (Theorem Slide Code)

```
\begin{frame}  
\frametitle{Theorem}  
\begin{theorem}[Mass--energy equivalence]  
$E = mc^2$  
\end{theorem}  
\end{frame}
```

# The End