



City

Boston

MONTH

☐ January

☐ February

☐ March

☐ April

☐ May

Day Name

☐ Sunday

☐ Monday

☐ Tuesday

☐ Wednesday

☐ Thursday

☐ Friday

SALES DASHBOARD

2019



Product

All

3,661.64K

REVENUE

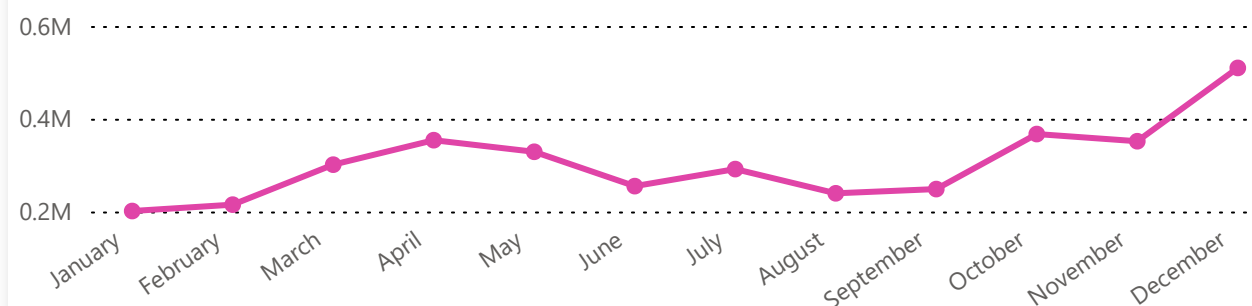
23K

SALES QTY

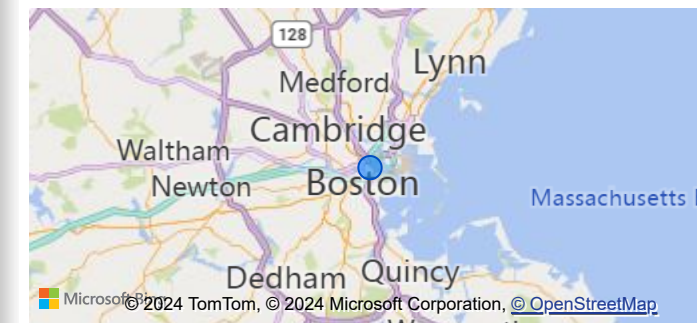
66.18%

Profit Margin

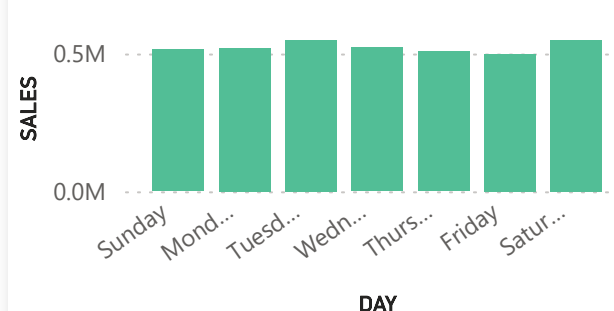
Sales By Month



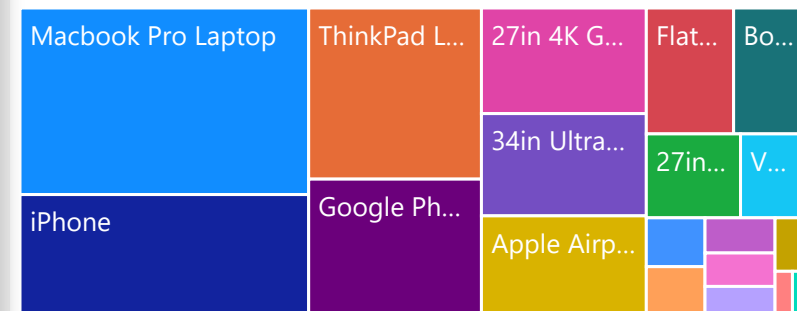
Top 5 Cities By Sales



Weekly Sales Distribution by Weekday



Top Selling Product by Sales Count



Top 5 Best Selling Product

