

# SALES REPORT

Date

Selezione a data:

01/09/2013

01/12/2014

118,73 Mi

1,13 Mi

9,21 Mi

127,93 Mi

127,93 Mi

Soma de Sales

Soma de Units Sold

Soma de Discounts

Soma de Gross Sales

Soma de Gross Sales

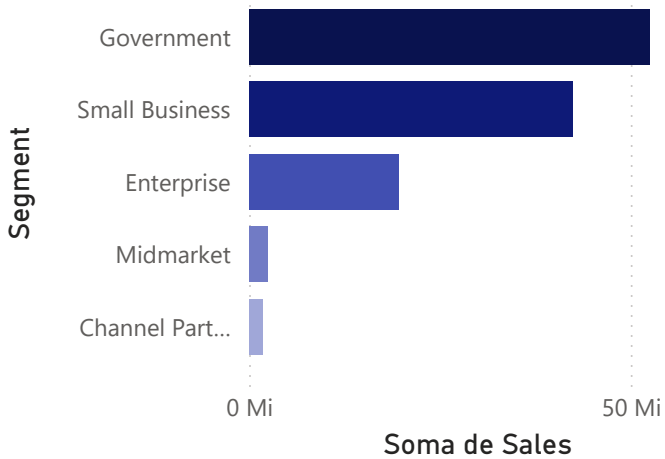
Soma de Sales por Mês



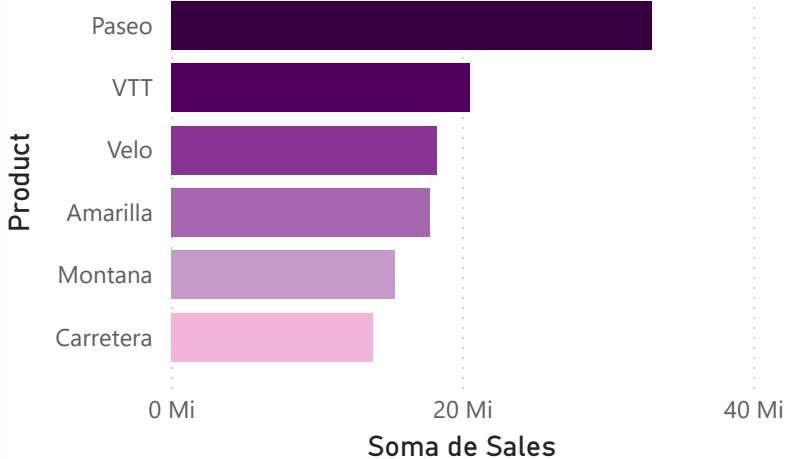
Soma de Sales x Segment

BAR

PIE



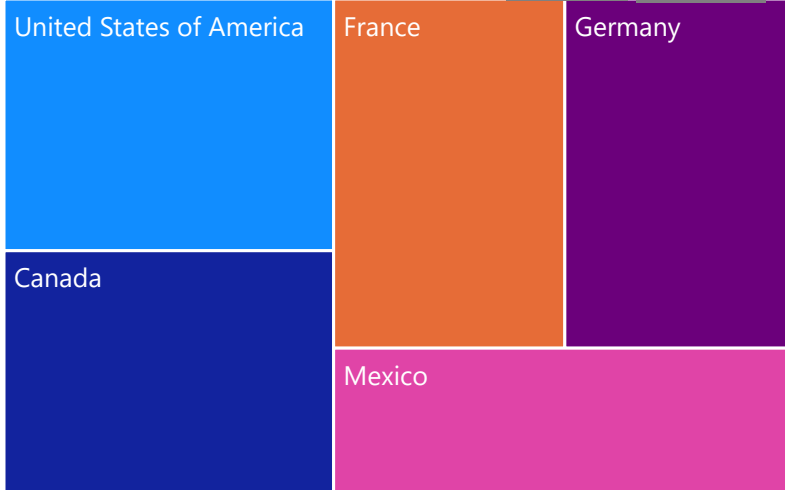
Sales por Product



Sales por país - tire

MAP

TIREMAP



# REPORT DE LUCRO DETALHADO

2013

2014

Country



**Soma de Profit**  
3.878.464,51

Germany  
1.118.219,47

France  
811.332,17

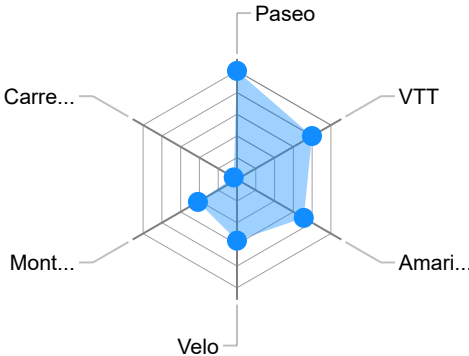
Canada  
803.671,78

Mexico  
592.670,26

United States of Ameri...  
552.570,83

## Profit por Product

Axis ● Soma de Profit



## Profit por Segment

Government

Small Busin...

Channel Par...

Midmarket

## Soma de Profit por Trimestre

● Aumentar ● Diminuir ● Total

