

Maven Toys Store - Profit Analysis

Store-ID

Qtr

Year

All

▼

All

▼

All

▼



Revenue

14.46M

Revenue

4.01M

Profit

27.77%

Profit%

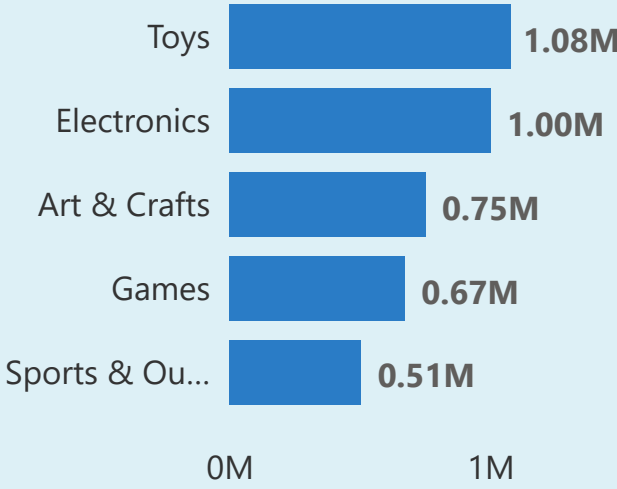
0.83M

Quantity Sold

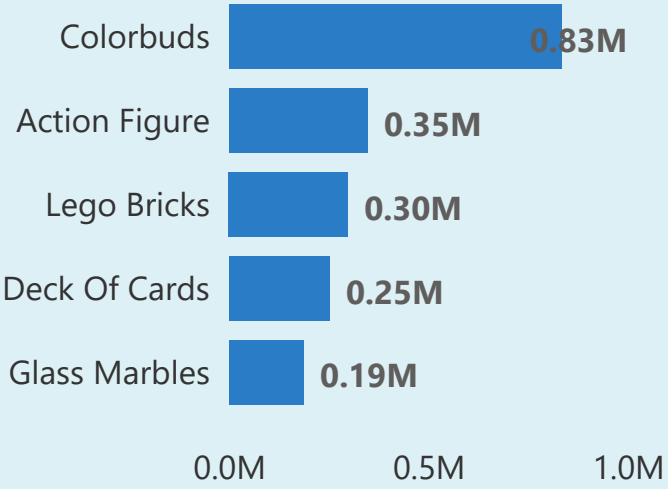
10.44M

Cost

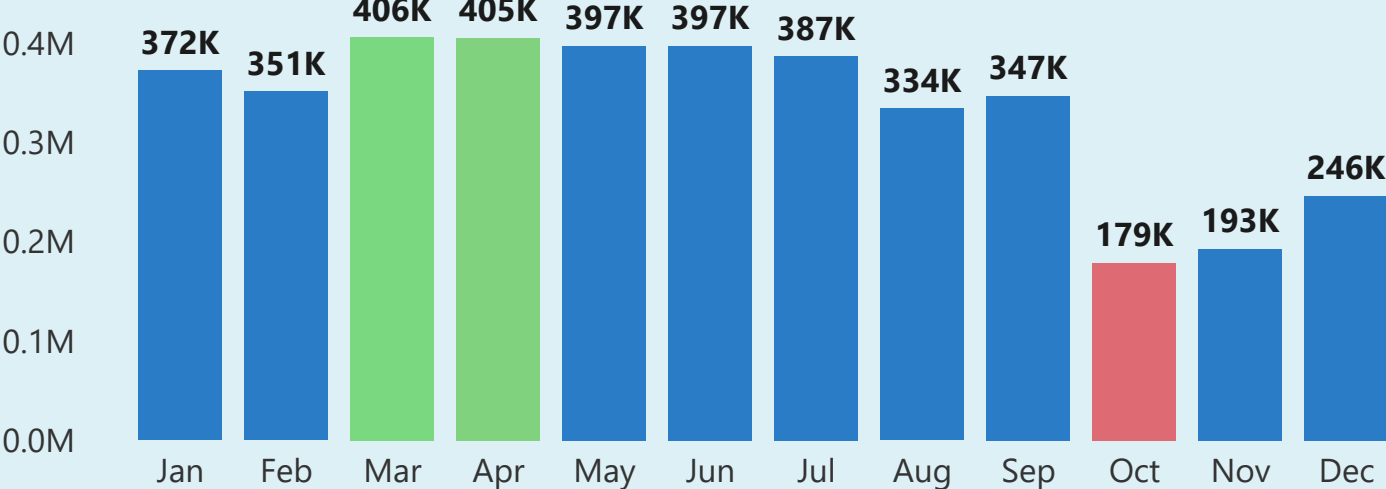
Profit by Category



Profit by Product



Monthly Profit Trend



Top 5 Cities with most Profit

Ciudad de Mexico

465558

Profitt

Guadalajara

368930

Profitt

Guanajuato

235047

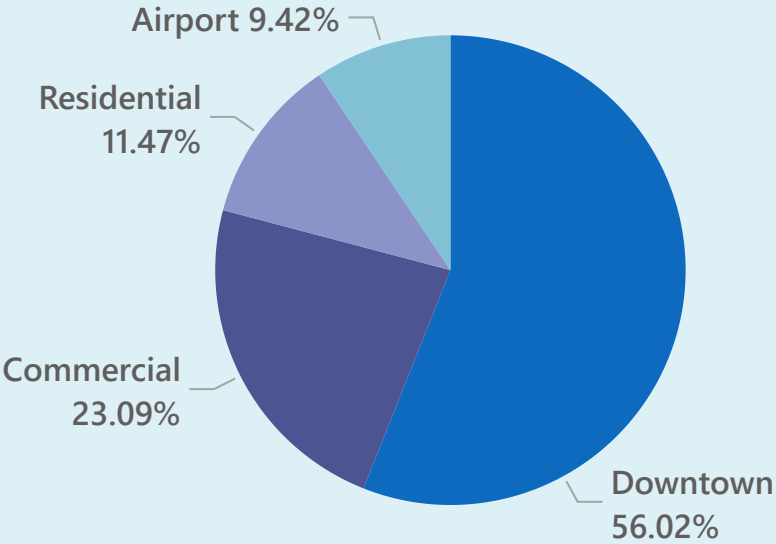
Profitt

Hermosillo

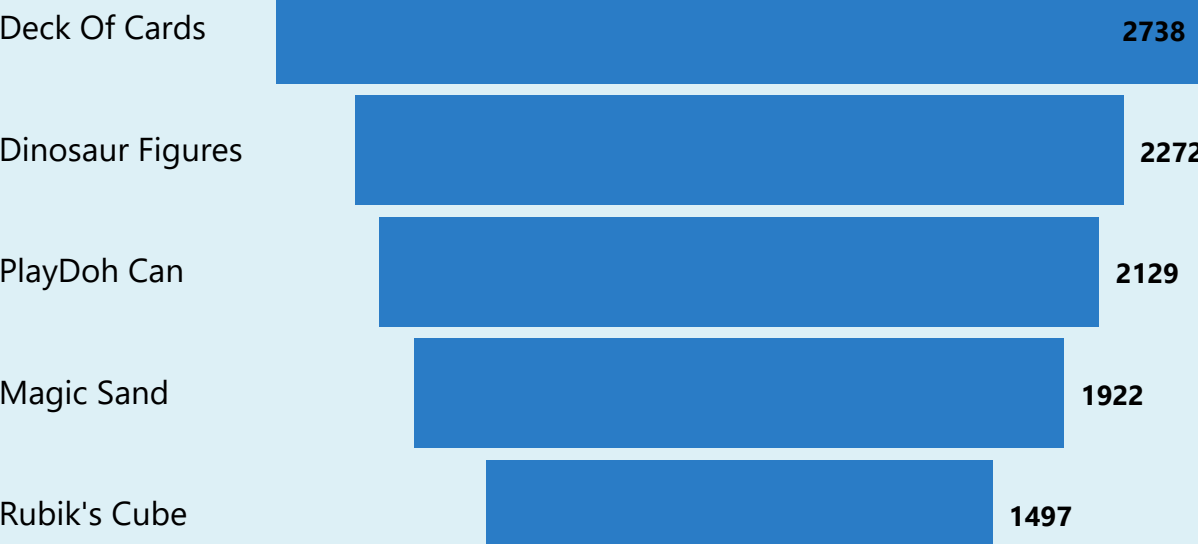
263608

Profitt

Profit by Store_Location



Top 5 Product by Stock on Hand



Bottom 5 Cities with least Profit

Cuernavaca

56811

Profitt

Durango

62673

Profitt

La Paz

57407

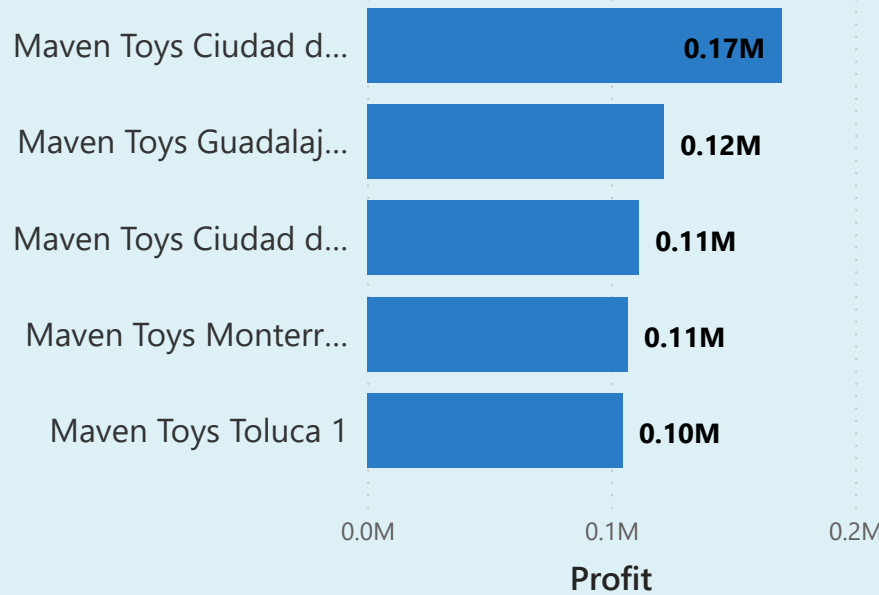
Profitt

Oaxaca

59618

Profitt

Profit by Store Name



Bottom 5 Product by Stock on Hand



Store-Wise Profit Analysis

Store_ID	Store_Name	Store_City	PY sales	CY Sales
31	Maven Toys Ciudad de Mexico 2	Ciudad de Mexico	70798	72818
30	Maven Toys Guadalajara 3	Guadalajara	48631	52484
9	Maven Toys Ciudad de Mexico 1	Ciudad de Mexico	43970	50441
17	Maven Toys Toluca 1	Toluca	37591	50247
7	Maven Toys Monterrey 2	Monterrey	41118	49714
37	Maven Toys Ciudad de Mexico 3	Ciudad de Mexico	32424	48570
33	Maven Toys Monterrey 3	Monterrey	28984	47737
42	Maven Toys Hermosillo 3	Hermosillo	40653	44060
46	Maven Toys Guadalajara 4	Guadalajara	45898	42797
4	Maven Toys Saltillo 1	Saltillo	38081	42558
14	Maven Toys Guanajuato 1	Guanajuato	34902	41709
41	Maven Toys Hermosillo 2	Hermosillo	34715	40334
39	Maven Toys Xalapa 2	Xalapa	34436	38798

Maven Toys Store - Revenue Analysis

Store-ID

Qtr

Year

All



All



All



Profit



14.46M

Revenue

4.01M

Profit

27.77%

Profit%

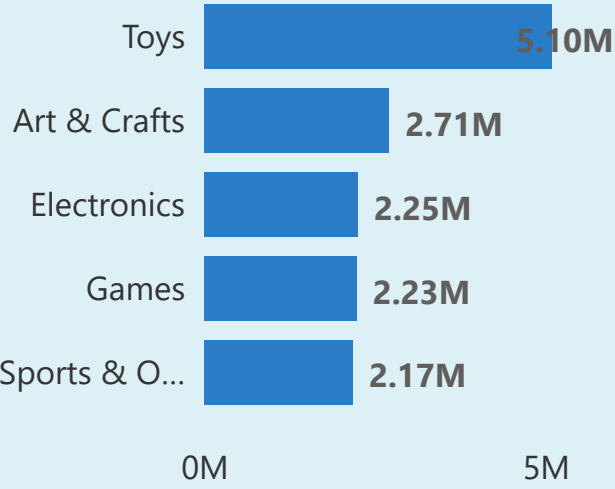
0.83M

Quantity Sold

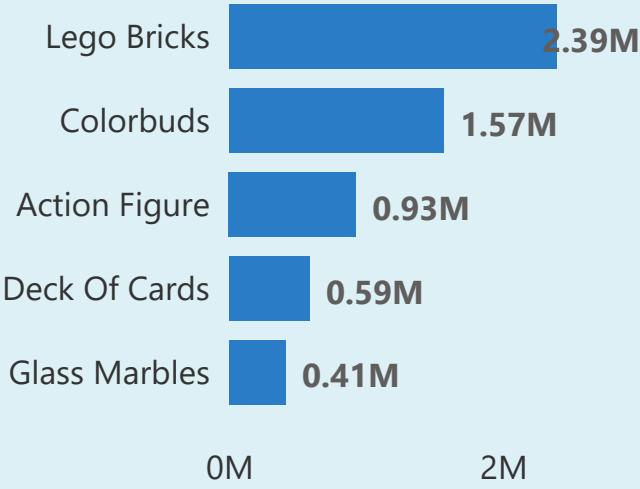
10.44M

Cost

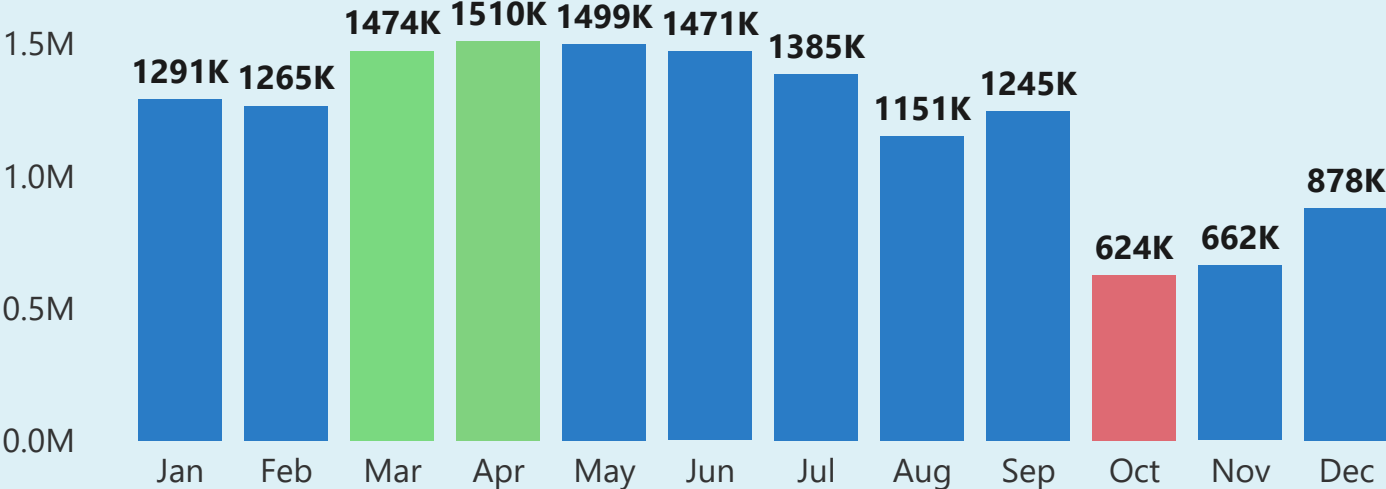
Revenue by Category



Revenue by Product



Month on Month Revenue Trend



Top 5 Cities with most Revenue

Ciudad de Mexico

1650748

Revenue

Guadalajara

1323064

Revenue

Guanajuato

869699

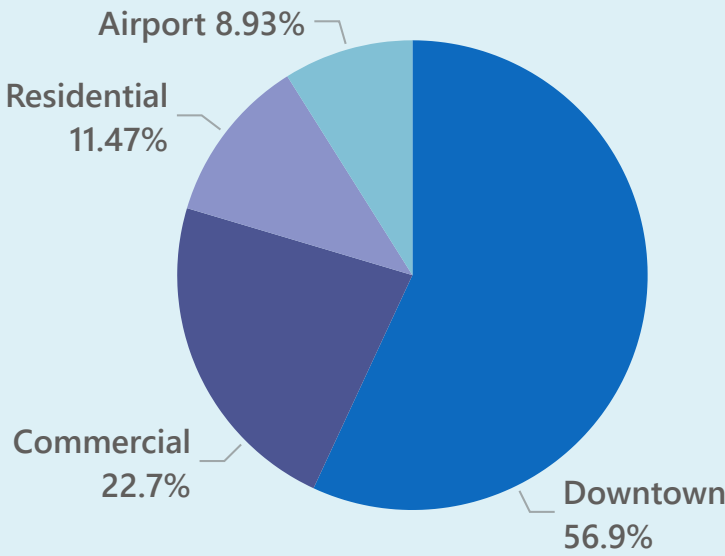
Revenue

Hermosillo

904057

Revenue

Revenue by Store Location



Top 5 Product by Stock on Hand



Bottom 5 Cities with least Revenue

Cuernavaca

221758

Revenue

Durango

222493

Revenue

La Paz

211060

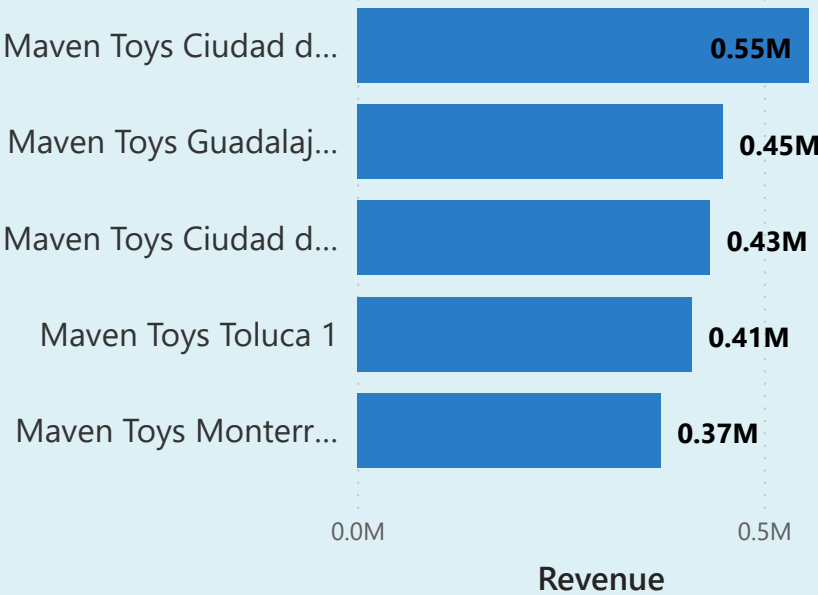
Revenue

Oaxaca

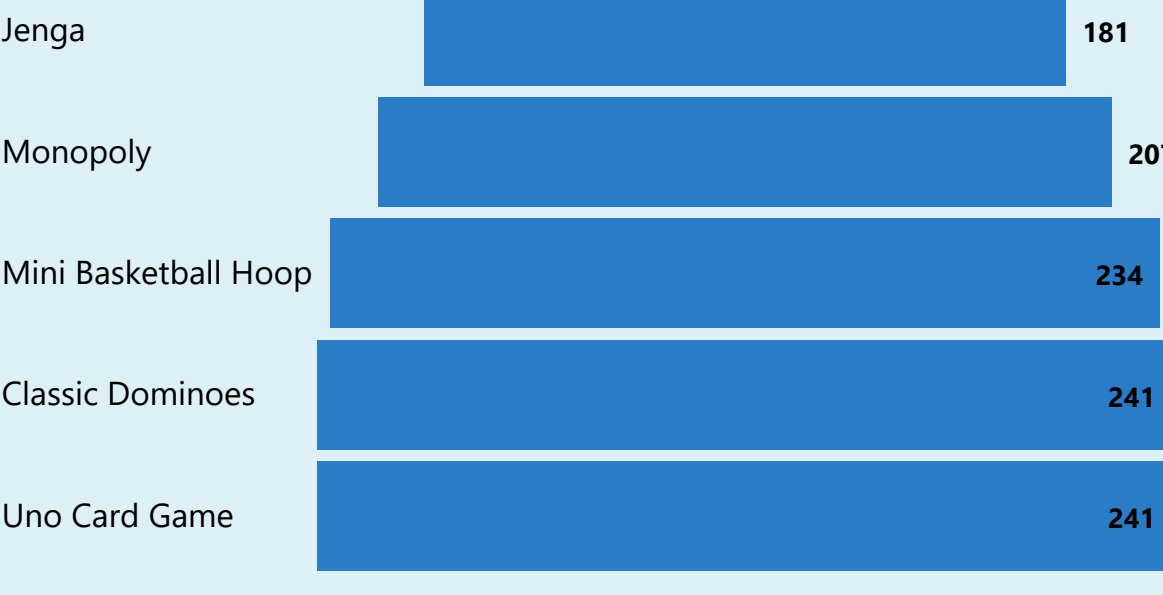
242340

Revenue

Revenue by Store Name



Bottom 5 Product by Stock on Hand



Store-Wise Revenue Analysis

Store_ID	Store_Name	Store_City	PY Revenue	CY Revenue
31	Maven Toys Ciudad de Mexico 2	Ciudad de Mexico	70798	72818
30	Maven Toys Guadalajara 3	Guadalajara	48631	52484
46	Maven Toys Guadalajara 4	Guadalajara	45898	42797
9	Maven Toys Ciudad de Mexico 1	Ciudad de Mexico	43970	50441
6	Maven Toys Mexicali 1	Mexicali	42071	37569
7	Maven Toys Monterrey 2	Monterrey	41118	49714
42	Maven Toys Hermosillo 3	Hermosillo	40653	44060
45	Maven Toys Ciudad de Mexico 4	Ciudad de Mexico	38932	38489
4	Maven Toys Saltillo 1	Saltillo	38081	42558
17	Maven Toys Toluca 1	Toluca	37591	50247
10	Maven Toys Campeche 1	Campeche	35256	37077
14	Maven Toys Guanajuato 1	Guanajuato	34902	41709
41	Maven Toys Hermosillo 2	Hermosillo	34715	40334
39	Maven Toys Xalapa 2	Xalapa	34436	38798