

Urban Air Quality and Traffic Congestion Analysis

Average City Air Quality Index (AQI)

143.93

Avg City AQI

Percentage of Days with Poor Air Quality

0.19

% Days Poor/Worse

Year-over-Year Change in AQI (%)

-0.07

AQI YoY Change (%)

Select State

State

West Bengal

Uttar Pradesh

Telangana

Tamil Nadu

Rajasthan

Select Month/Year

MonthName

Apr 2015

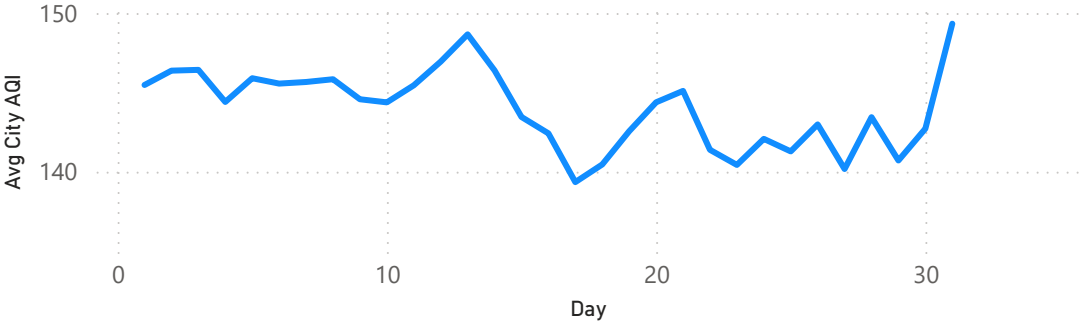
Apr 2016

Apr 2017

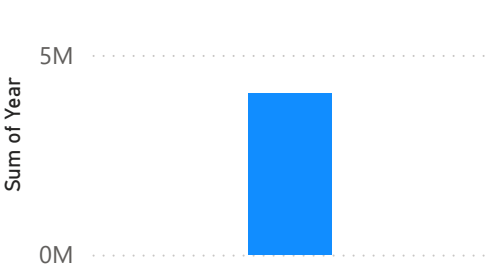
Apr 2018

Apr 2019

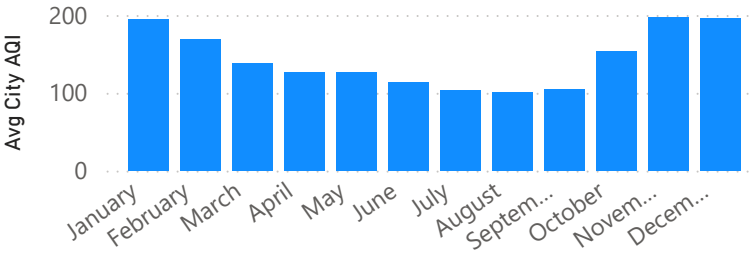
Daily Average City AQI Trend



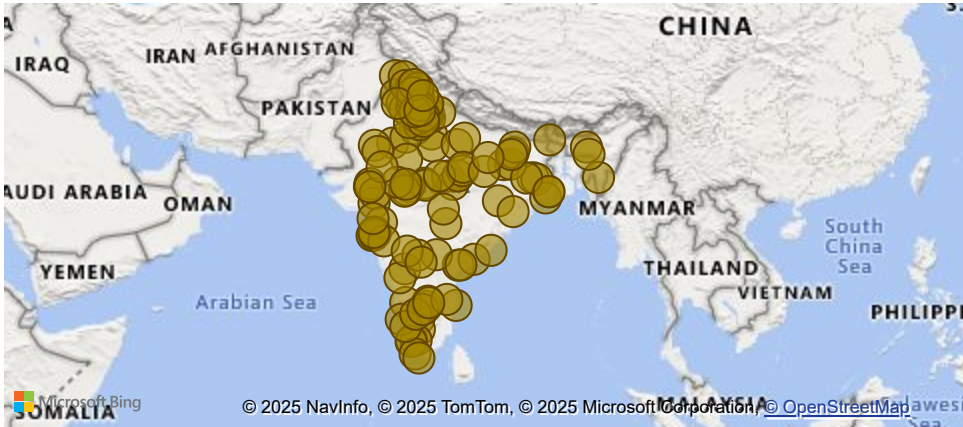
Sum of Year



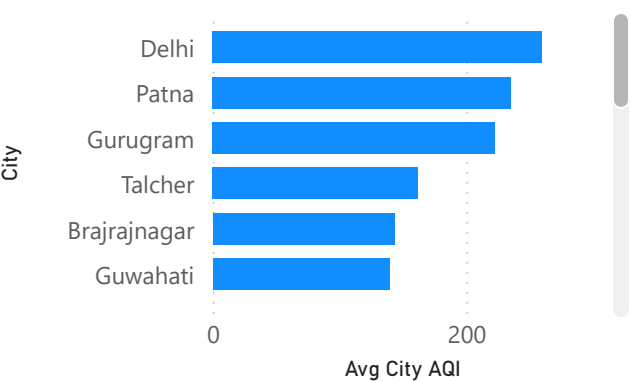
Monthly Variation in Average AQI



Geographical Distribution of AQI



Top Cities by Average AQI



Comparison of Major Pollutants by City

