



# PIZZA SALES DASHBOARD

Pizza Category

All

1/1/2015



12/31/2015



193.69K

Total Revenue

9K

Total Orders

21.66

Avg Order Value

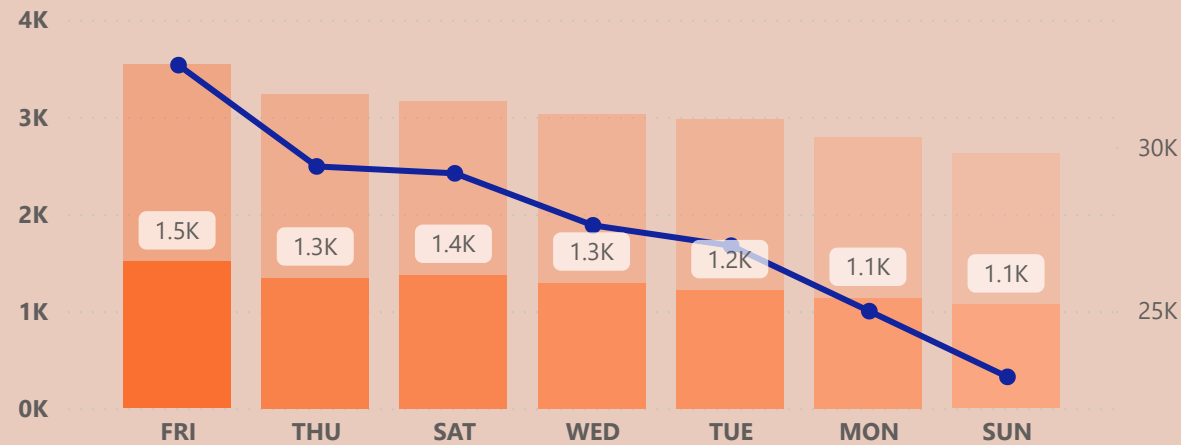
12K

Total Pizzas Sold

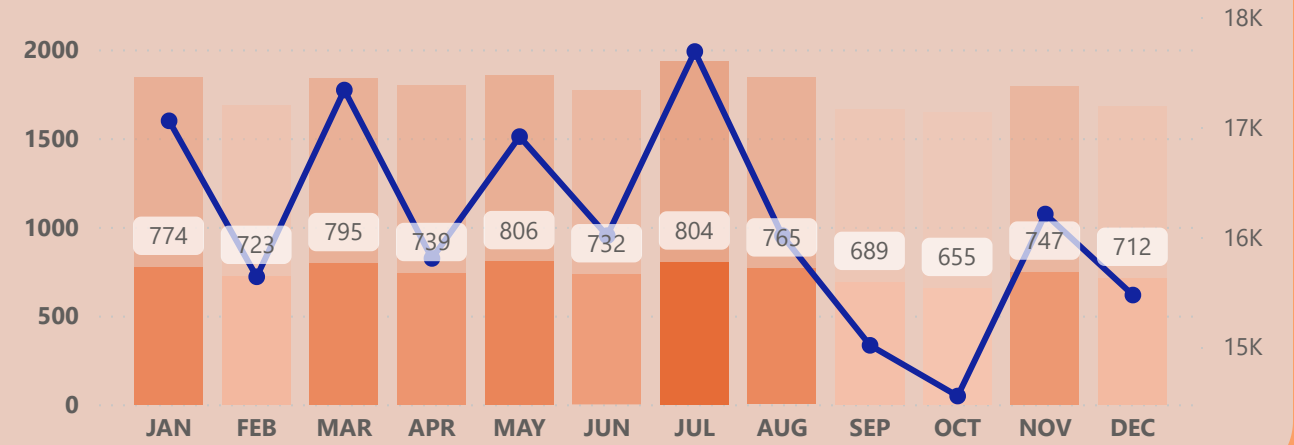
1.30

Avg Pizzas Per Order

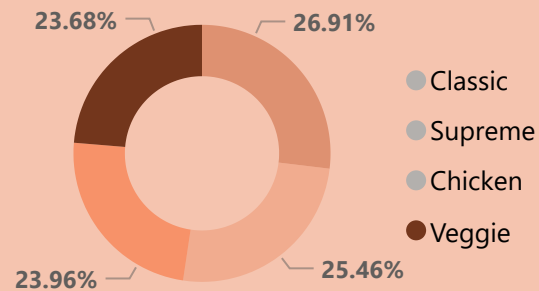
## Daily Orders Trend



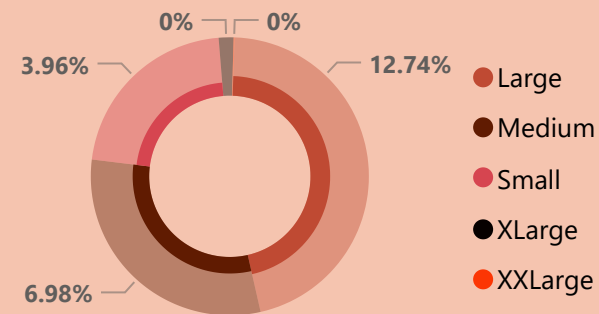
## Monthly Order Trend



## % of Sales by Pizza Category



## % of Sales by Pizza Size



Top 5

Bottom 5

pizza_name	Tot_Revenue
The Four Cheese Pizza	32,265.70
The Mexicana Pizza	26,780.75
The Five Cheese Pizza	26,066.50
The Vegetables + Vegetables Pizza	24,374.75
The Spinach and Feta Pizza	23,271.25

## Total Pizzas Sold by Pizza Category

Classic

Supreme

Veggie

Chicken

11649