

Super Store Sales Dashboard

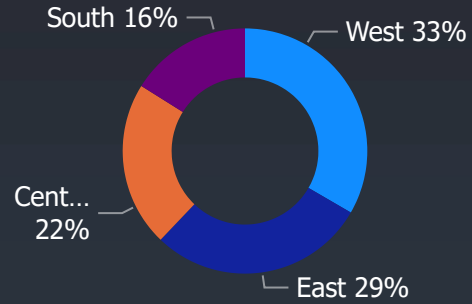
Central

East

South

West

Sales By Segment



Sales

1.57M

Quantity

22.32K

Profit

175.26K

Ship Date

4

Monthly Sales By YOY

Year ● 2019 ● 2020

0.2M

0.0M

January February March April May June July August September October November December

Sales By Shipmode

Standard ...

0.33M

Second Cl...

0.11M

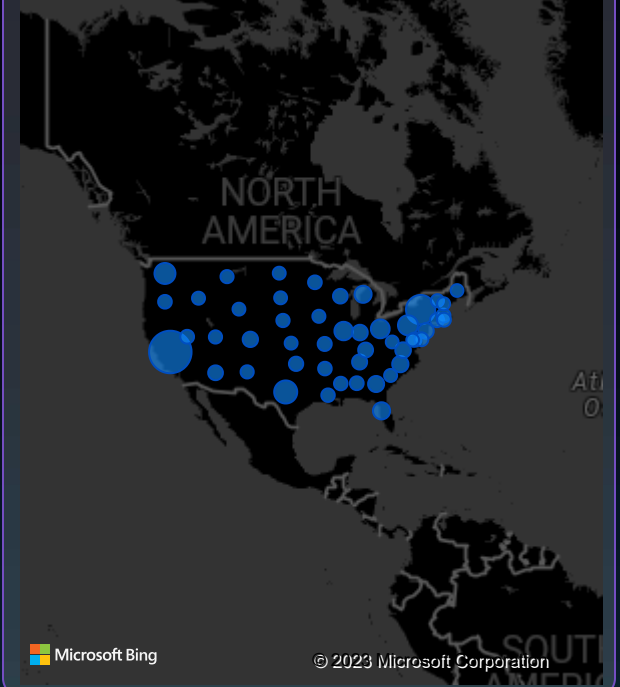
First Class

0.08M

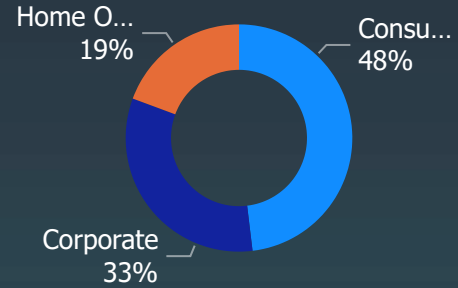
Same Day

0.03M

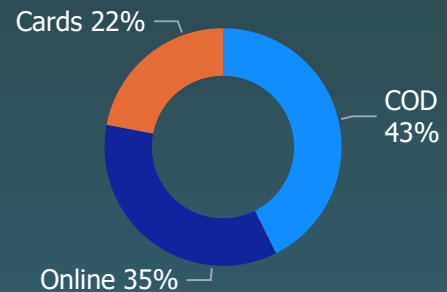
Sales And Profit By State



Sales By Segment



Sales By Payment Mode



Monthly Profit By YOY

Year ● 2019 ● 2020

20K

0K

January February March April May June July August September October November December

Sales By Category

Office Sup...

0.64M

Technology

0.47M

Furniture

0.45M

Sales By Subcategory

Phones

0.20M

Chairs

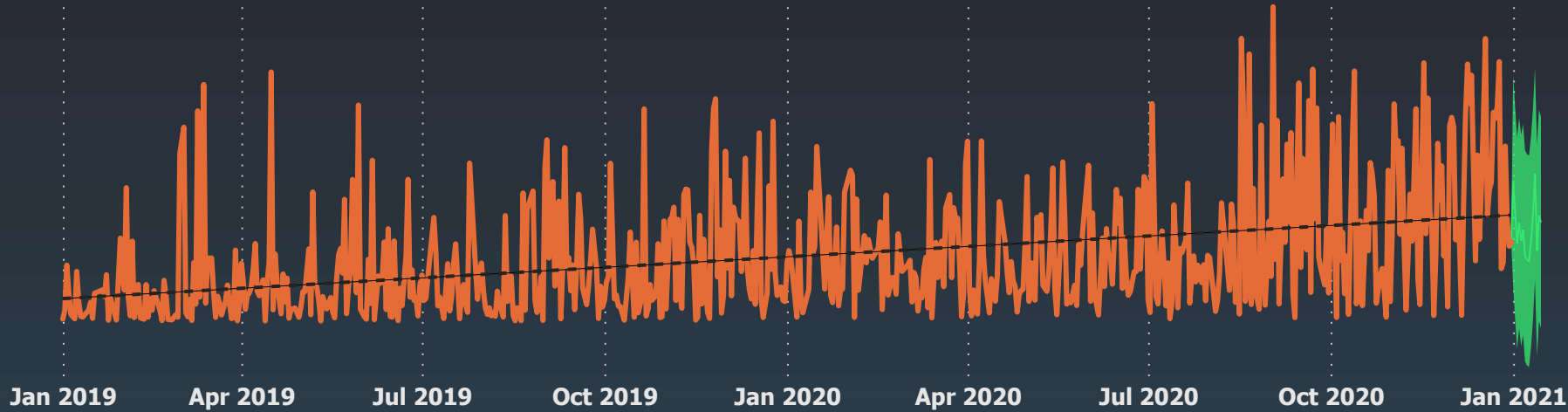
0.18M

Binders

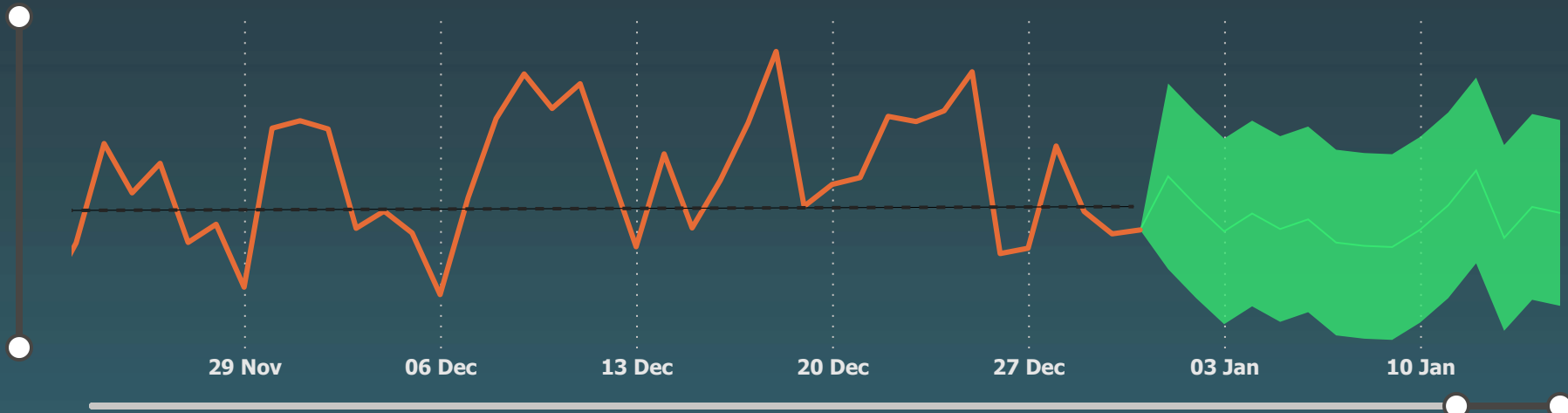
0.17M

Super Store Sales Forecast - 15 Days Forecast

Sales Forecast 15 Days



Sales Forecast 15 Days



Sales by State

