

HR Analytics Dashboard



Total Employee's

1470



Attrition Count

237



Attrition Rate

16.12



Active Employee's

1233



Average Age

36.92

Gender

Female

Male

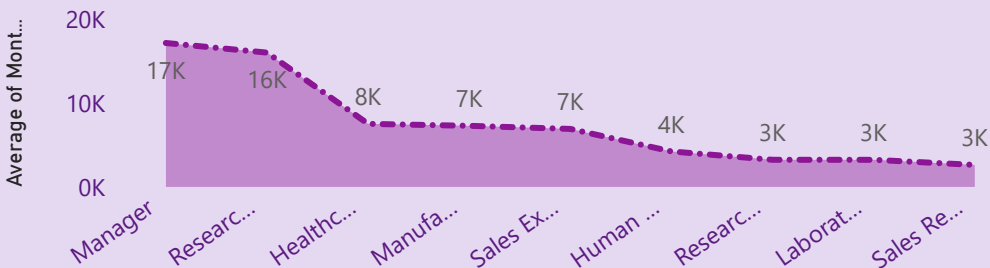
Marital Status

Divorced

Married

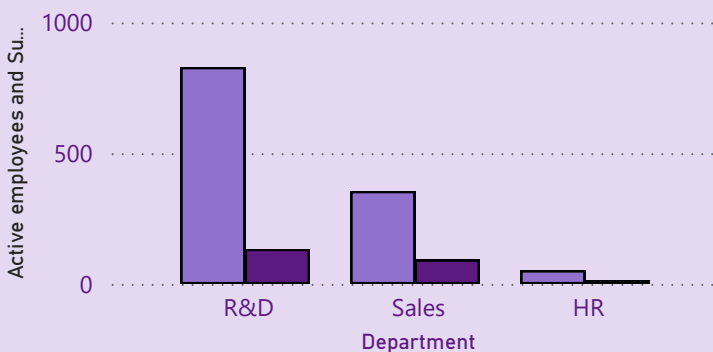
Single

Average of Monthly Income by Job Role

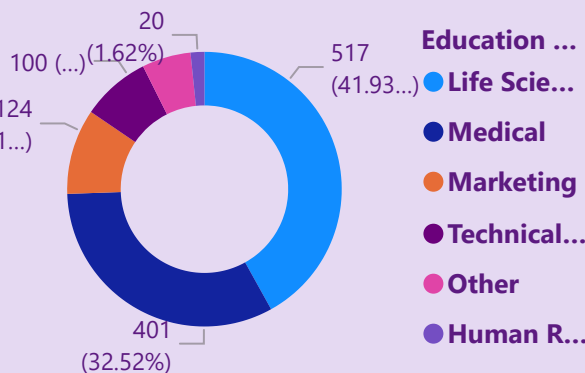


Active employees and Attrition count by Department

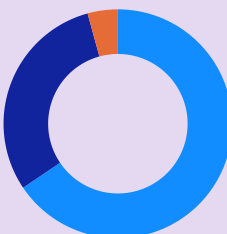
● Active employees ● Sum of Attrition count



Active employees by Education Field



Performance Rating by Department



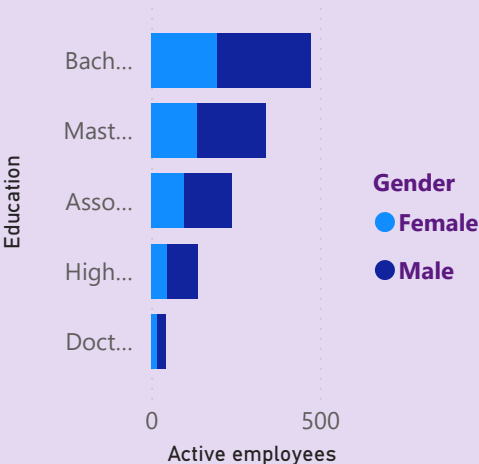
Department

R&D

Sales

HR

Active employees by Education and Gender



Gender

Female

Male

Job Satisfaction Rate

Job Role	1	2	3	4	Total
Healthcare Representative	24	17	42	39	122
Human Resources	5	14	10	11	40
Laboratory Technician	36	40	54	67	197
Manager	20	19	26	32	97
Manufacturing Director	24	30	45	36	135
Research Director	15	15	26	22	78
Research Scientist	41	43	75	86	245
Sales Executive	53	45	73	98	269
Sales Representative	5	11	18	16	50
Total	223	234	369	407	1233

Active employees by CF_age band and Gender

Gender ● Female ● Male

