

BANK LOAN REPORT | SUMMARY

Summary

Overview

Details

State

- ☒ Select all
- ☐ AK
- ☐ AL

Purpose

- ☒ Select all
- ☐ car
- ☐ credit card

Grade

- ☒ Select all
- ☐ A
- ☐ B

18.0K

Total Application

2.1K

0.1

MTD

MoM

\$229.3M

Total funded amt

\$29M

10.6%

MTD

MoM

\$250.3M

Total received amt

\$31M

13.2%

MTD

MoM

12.5%

Avg interest rate

13%

2.6%

MTD

MoM

14.5%

Avg DTI

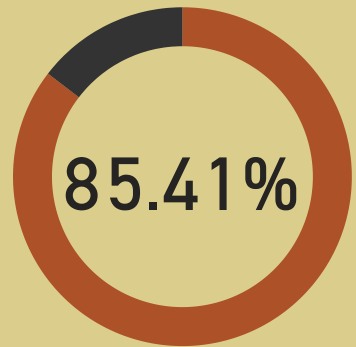
15%

2.7%

MTD

MoM

Good loan issued



15.3K

Good loan application

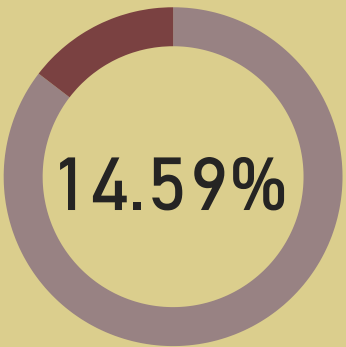
\$193.5M

Good loan funded amt

\$229.5M

Good loan received amt

Bad loan issued



2621

Bad loan app

\$35.8M

Bad loan funded amt

\$20.8M

Bad loan received amt

loan_status	Total loan application	Total funded amt	Total received amt	MTD funded amt	MTD received amt	Avg Int rate	Avg DTI
Charged Off	2621	\$3,58,39,350	\$2,07,83,817	\$47,98,825	\$30,64,684	14.30%	15.14%
Current	560	\$1,04,42,700	\$1,33,85,055	\$22,67,350	\$27,80,442	15.37%	16.09%
Fully Paid	14784	\$18,30,51,200	\$21,61,49,504	\$2,17,35,175	\$2,54,17,543	12.08%	14.29%
Total	17965	\$22,93,33,250	\$25,03,18,376	\$2,88,01,350	\$3,12,62,669	12.51%	14.47%

BANK LOAN REPORT | OVERVIEW

Summary

Overview

Details

Select meas...

- ☐ Total loan app
- ☒ Total funded a...
- ☐ Total Received

State

- ☐ Select all
- ☐ AK
- ☐ AL

Good V Bad ...

- ☐ Select all
- ☒ Bad loan
- ☐ Good loan

Grade

- ☐ Select all
- ☐ A
- ☐ B

5333

Total Application

0.6K

0.2

MTD

MoM

\$65.5M

Total funded amt

\$9M

16.3%

MTD

MoM

\$37.3M

Total received amt

\$5M

33.3%

MTD

MoM

13.9%

Avg interest rate

14%

-0.4%

MTD

MoM

14.0%

Avg DTI

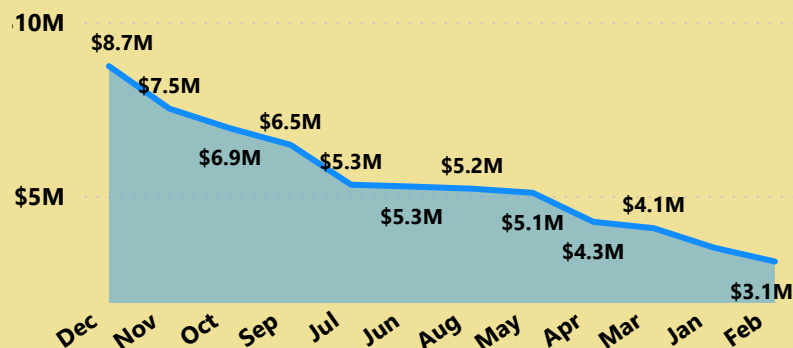
15%

4.3%

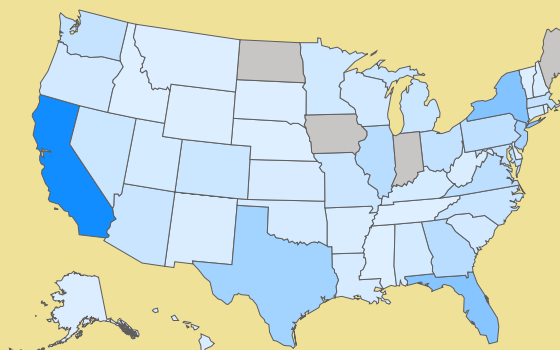
MTD

MoM

Total loan application by Month

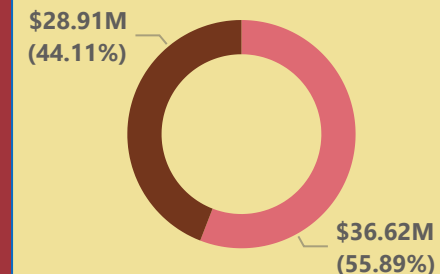


Total loan application by State

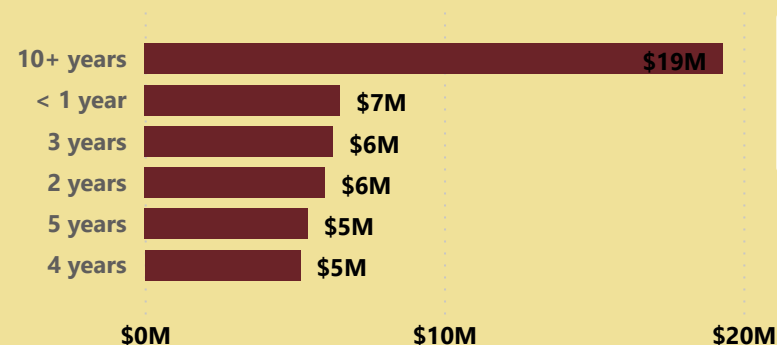


Total loan app by Term

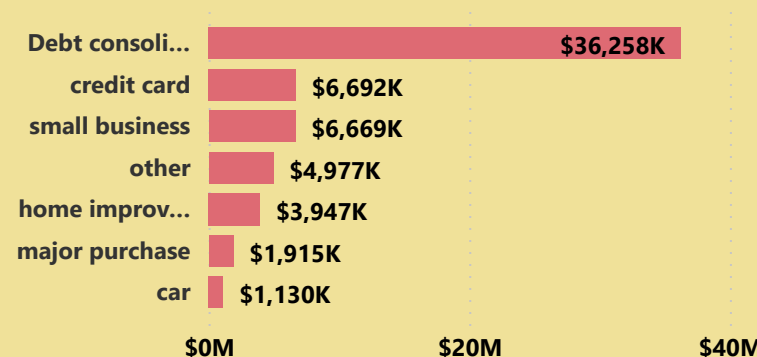
Term ● 60 months ● 36 months



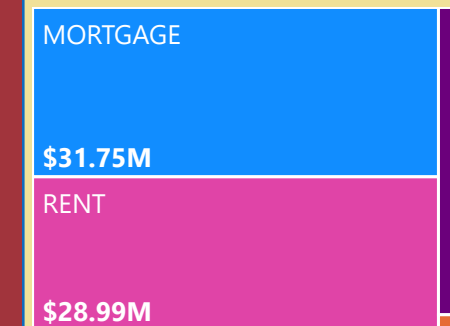
Total loan app by Employee Length



Total loan application by Purpose



Total loan app by Home Ownership



BANK LOAN REPORT | DETAILS

Summary

Overview

Details

Select meas...

☐ Total loan app

☒ Total funded a...

☐ Total Received

State

☐ Select all

☐ AK

☐ AI

Good V Bad ...

☒ Select all

☒ Bad loan

☐ Good loan

Grade

☐ Select all

☐ A

☐ B

5333

Total Application

0.6K

0.2

MTD

MoM

\$65.5M

Total funded amt

\$9M

16.3%

MTD

MoM

\$37.3M

Total received amt

\$5M

33.3%

MTD

MoM

13.9%

Avg interest rate

14%

-0.4%

MTD

MoM

14.0%

Avg DTI

15%

4.3%

MTD

MoM

id	purpose	home_ownership	grade	sub_grade	issue_date	Total funded amt	Sum of int_rate	Sum of installment	Total Amount Re
61419	Debt consolidation	RENT	D	D2	10 February 2021	\$5,600	0.15	194.02	
65426	car	MORTGAGE	B	B1	09 August 2021	\$4,000	0.11	131.22	
111227	credit card	MORTGAGE	E	E1	07 August 2021	\$20,000	0.13	678.08	\$
113179	wedding	MORTGAGE	C	C2	07 August 2021	\$1,000	0.11	32.55	
118523	small business	MORTGAGE	F	F1	07 August 2021	\$6,500	0.15	225.37	
118533	home improvement	MORTGAGE	B	B4	07 August 2021	\$2,500	0.10	80.26	
118823	home improvement	MORTGAGE	D	D4	07 August 2021	\$2,500	0.13	84.00	
119043	Debt consolidation	MORTGAGE	C	C4	07 August 2021	\$15,450	0.11	507.46	\$
123228	small business	RENT	B	B4	07 September 2021	\$20,000	0.10	642.02	\$
123230	small business	OWN	C	C5	07 August 2021	\$3,175	0.12	104.76	
127472	small business	MORTGAGE	F	F1	07 September 2021	\$2,125	0.15	73.68	
127830	credit card	MORTGAGE	D	D2	07 September 2021	\$8,000	0.12	266.37	
131782	Debt consolidation	RENT	E	E2	07 October 2021	\$7,725	0.14	263.09	
132892	Debt consolidation	MORTGAGE	D	D3	07 October 2021	\$9,000	0.12	301.04	
133301	other	MORTGAGE	C	C1	07 October 2021	\$4,650	0.10	150.66	
Total						\$6,55,32,225	740.14	18,17,369.48	\$3,72,^