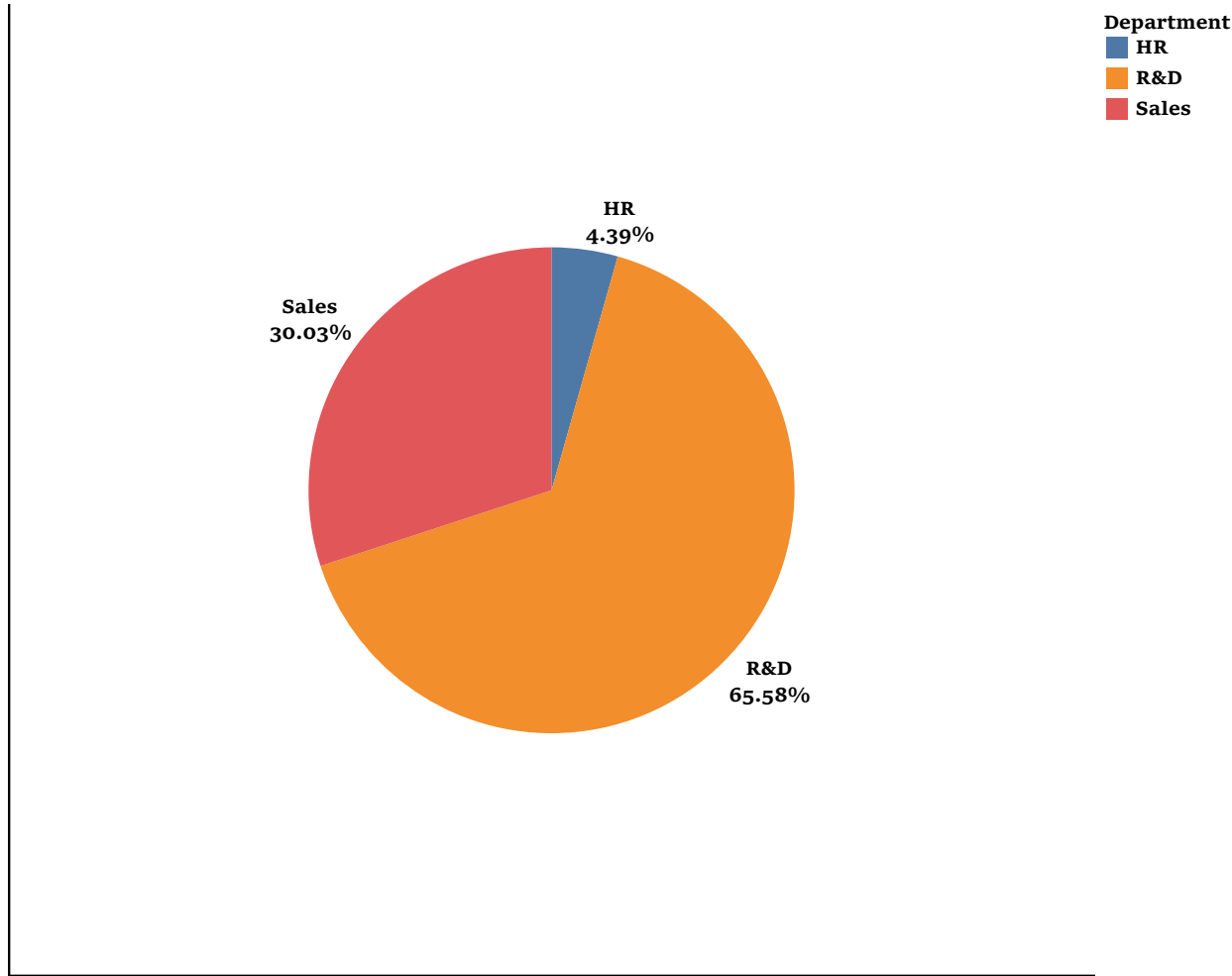


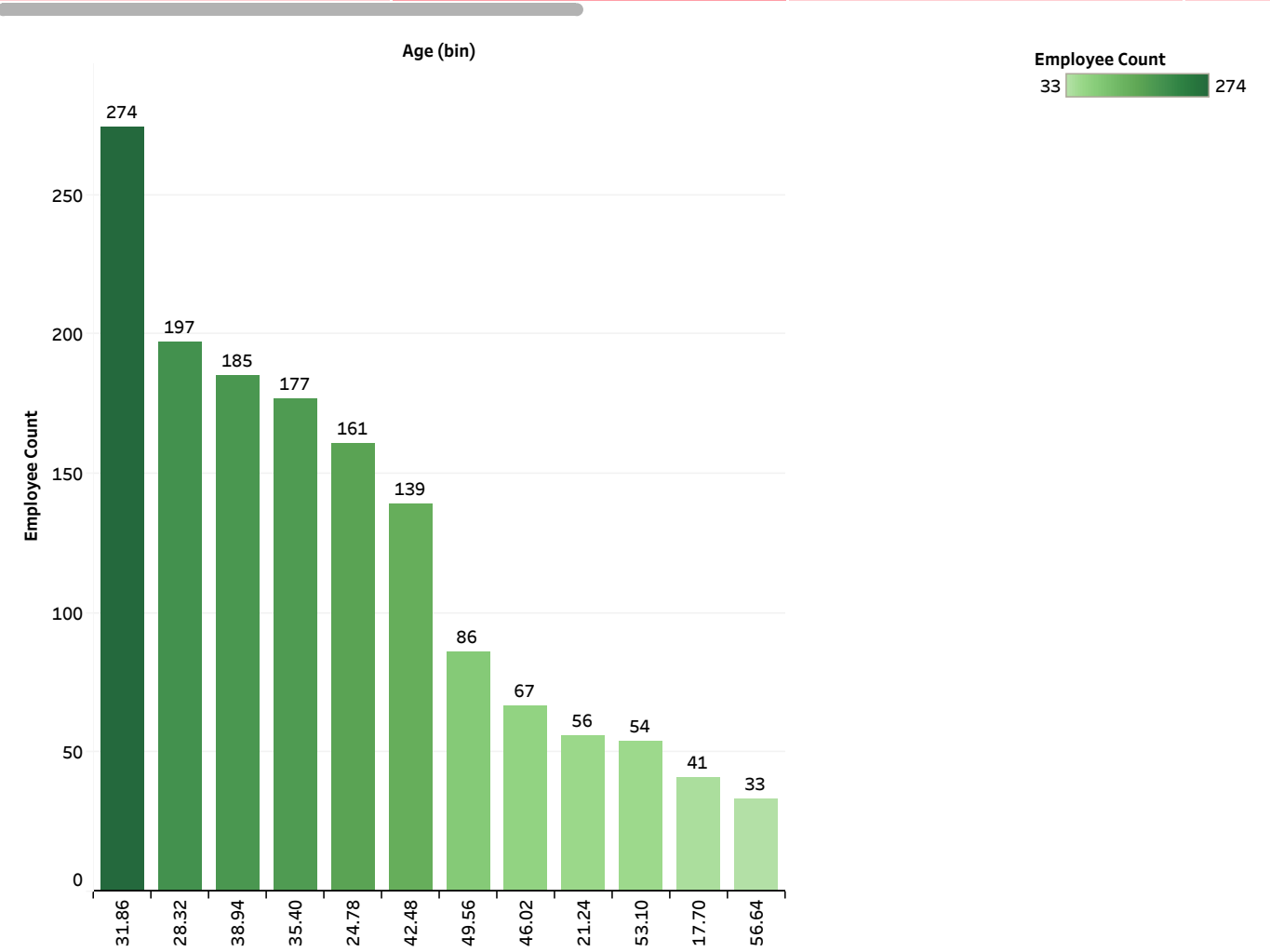
HR ANALYTICS STORYLINE

R&D DEPARTMENT HAS THE HIGHEST NUMBER OF ATTRITION RATE (i.e)65.58% AS COMPARED TO OTHER DEPARTMENT.	THE HIGHEST NUMBER OF EMPLOYEES (i.e)274 ARE EMPLOYED AT THE AGE OF 31.86.	MOST OF THE ATTRITION OCCURS IN THE FIELD OF LIFE SCIENCE.	MALES ARE EXPEC..
--	--	--	-------------------



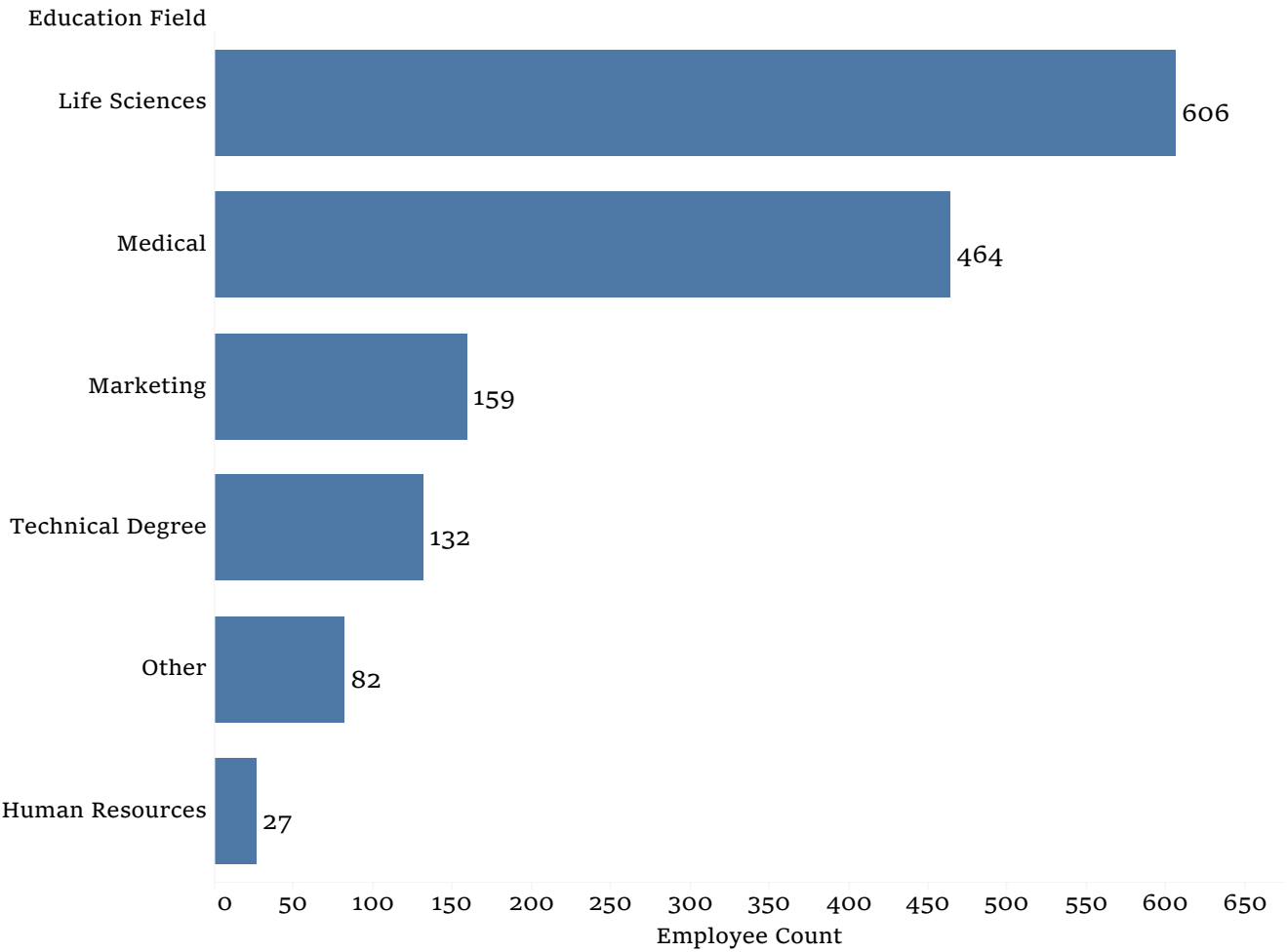
HR ANALYTICS STORYLINE

R&D DEPARTMENT HAS THE HIGHEST NUMBER OF ATTRITION RATE (i.e)65.58% AS COMPARED TO OTHER DEPARTMENT.	THE HIGHEST NUMBER OF EMPLOYEES (i.e)274 ARE EMPLOYED AT THE AGE OF 31.86.	MOST OF THE ATTRITION OCCURS IN THE FIELD OF LIFE SCIENCE.	MALES ARE EXPEC..
--	--	--	-------------------



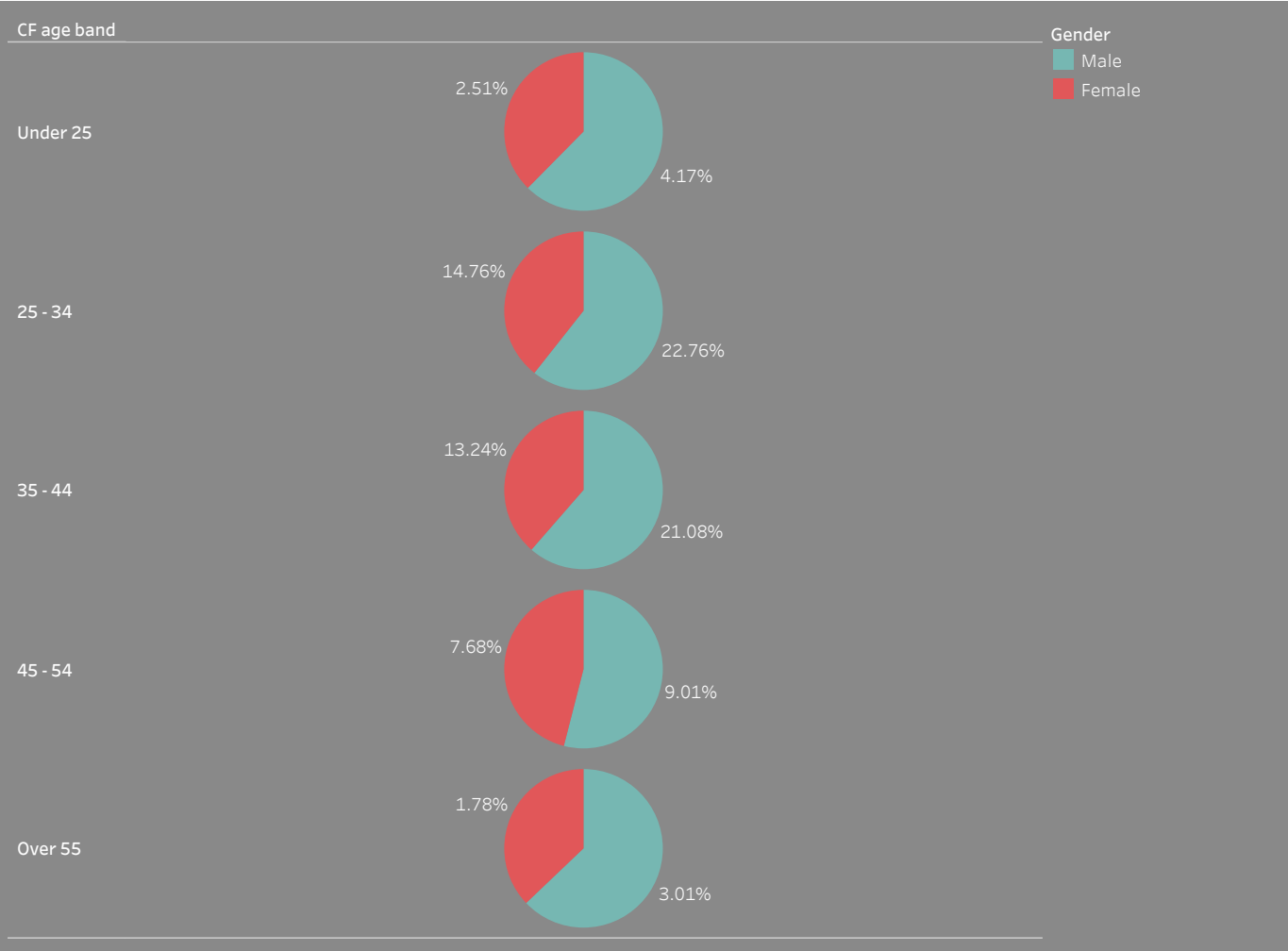
HR ANALYTICS STORYLINE

R & ..	THE HIGHEST NUMBER OF EMPLOYEES (i.e)274 ARE EMPLOYED AT THE AGE OF 31.86.	MOST OF THE ATTRITION OCCURS IN THE FIELD OF LIFE SCIENCE.	MALES ARE EXPECTED TO LEAVE THE ORGANISATION OVER THE AGE OF 55.	THE HIG HE..
--------------	--	--	--	--------------



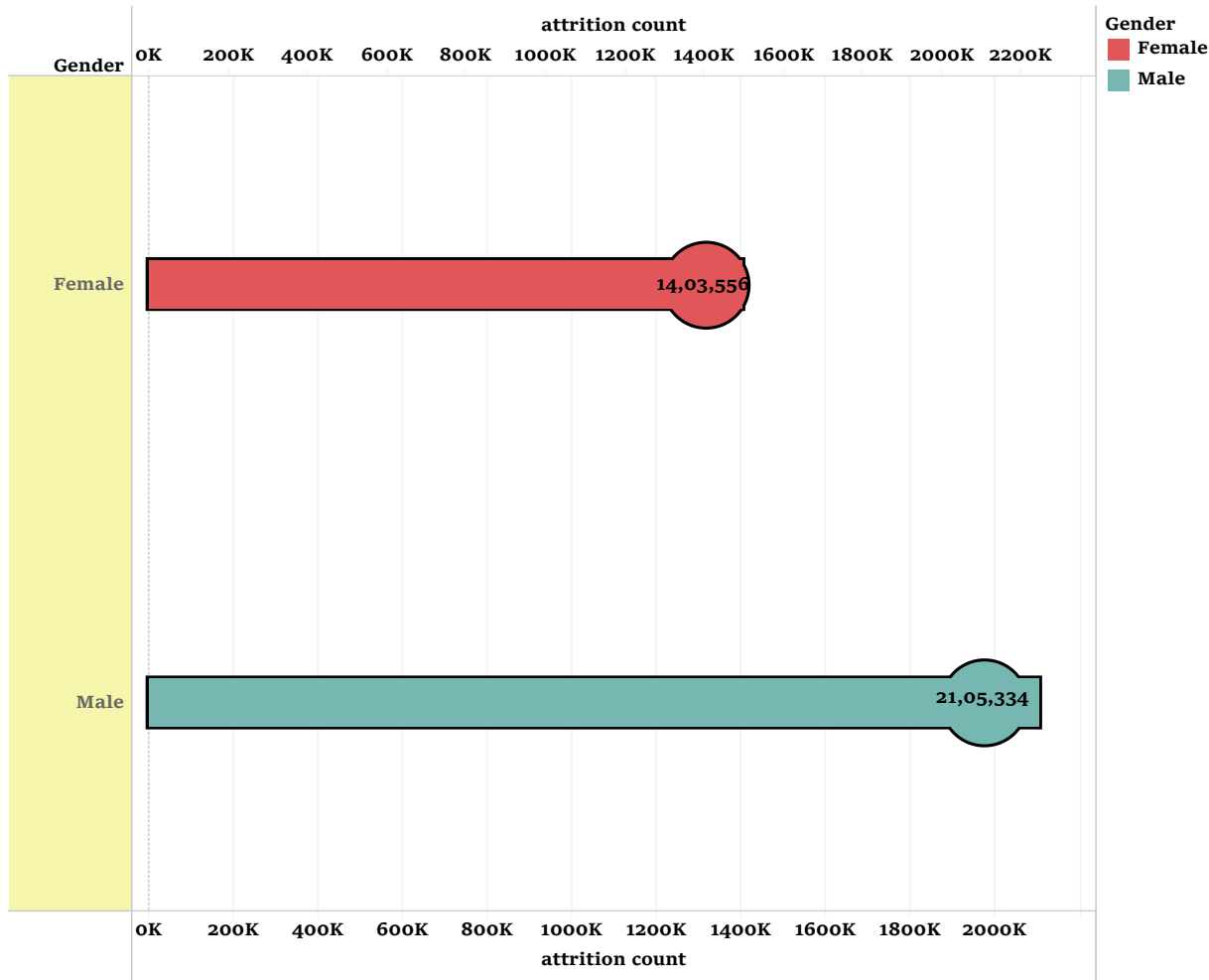
HR ANALYTICS STORYLINE

T H ..	MOST OF THE ATTRITION OCCURS IN THE FIELD OF LIFE SCIENCE.	MALES ARE EXPECTED TO LEAVE THE ORGANISATION OVER THE AGE OF 55.	THE HIGHEST NUMBER OF MALES (i.e)2,09,034 BASED ON ATTRITION COUNT. THE LOWEST NUMBER OF FEMALE (i.e)1,39..	WHI CH I NC..
--------------	--	--	---	---------------------



HR ANALYTICS STORYLINE

	MALES ARE EXPECTED TO LEAVE THE ORGANISATION OVER THE AGE OF 55.	THE HIGHEST NUMBER OF MALES (i.e)2,09,034 BASED ON ATTRITION COUNT. THE LOWEST NUMBER OF FEMALE (i.e)1,39..	WHICH INCLUDES EVERYTHING FOR EDUCATION.	EMPLOYEE..
--	--	---	--	------------



HR ANALYTICS STORYLINE

MALES ARE EXPECTED TO..	THE HIGHEST NUMBER OF MALES (i.e)2,09,034 BASED ON ATTRITION COUNT. THE LOWEST NUMBER OF FEMALE (i.e)1,39..	WHICH INCLUDES EVERYTHING FOR EDUCATION.	EMPLOYEES ARE EXPECTED TO THE SATISFIED IN SALES EXECUTIVES POSITION.
-------------------------	---	--	---

Employee Co..	active emplo..	attrition cou..	attrition rate	age
1,470.0	(3,507,420)	3,508,890	2,387	1,470

- Education
- ☐ Associates Degree
 - ☒ Bachelor's Degree
 - ☒ Doctoral Degree
 - ☒ High School
 - ☒ Master's Degree

HR ANALYTICS STORYLINE

MALES ARE EXPECTED TO..	THE HIGHEST NUMBER OF MALES (i.e)2,09,034 BASED ON ATTRITION COUNT. THE LOWEST NUMBER OF FEMALE (i.e)1,39..	WHICH INCLUDES EVERYTHING FOR EDUCATION.	EMPLOYEES ARE EXPECTED TO THE SATISFIED IN SALES EXECUTIVES POSITION.
-------------------------	---	--	---

Job Satisfaction					
Job Role	1	2	3	4	Grand Total
Healthcare Representative	26	19	43	43	131
Human Resources	10	16	13	13	52
Laboratory Technician	56	48	75	80	259
Manager	21	21	27	33	102
Manufacturing Director	26	32	49	38	145
Research Director	15	16	27	22	80
Research Scientist	54	53	90	95	292
Sales Executive	69	54	91	112	326
Sales Representative	12	21	27	23	83
Grand Total	289	280	442	459	1,470