
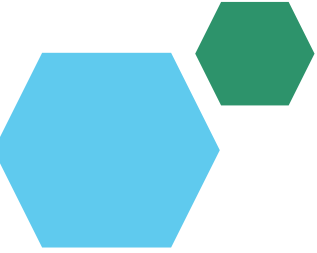


Creating an Employee Performance Scorecard in Excel



STUDENT NAME : P. Pavithra
REGISTER NO : 312204367
NM ID : 5848CE56E75BE8BA03B43873C8A1DCB5
DEPARTMENT : B.COM (General)
COLLEGE : ANNAI VIOLET ARTS AND SCIENCE COLLEGE



PROJECT TITLE



Creating an Employee Performance Scorecard in Excel



AGENDA

1. Problem Statement
2. Project Overview
3. End Users
4. Our Solution and Proposition
5. Dataset Description
6. Modelling Approach
7. Results and Discussion
8. Conclusion



PROBLEM STATEMENT

The employee scorecard was invented in the 1990s to solve a problem that most businesses struggle with – keeping employees engaged, motivated, happy, and productive in alignment with the company's goals and mission and having a tangible way to measure employees' progress. Many organizations report that using tailored employee scorecards has helped employees understand their role in meeting business goals and how they're performing, as well as boosted performance rates and lowered turnover.



PROJECT OVERVIEW

W Do you want to learn how to create a scorecard in Excel to track your performance?

Excel scorecards will help you track your progress and make informed decisions. You will see where you're thriving and determine areas for improvement.

This blog post will tell you what you need to know about making a scorecard in Excel.

Read on as we cover the following:

What Is an Excel Scorecard?

Excel Guide: How to Create a Scorecard

Final Thoughts on How to Create A Scorecard in Excel

Frequently Asked Questions on [How to Create a Scorecard in Excel](#)



WHO ARE THE END USERS?

Managers, team leads, and other supervising positions within a company may use employee scorecards to review an employee's performance. These digital records can help motivate employees to improve their production by outlining their role in the company, key responsibilities, daily tasks, required skills, and qualities.



OUR SOLUTION AND ITS VALUE

PROPOSITION

*1. Tailored Customization

- **Personalization:** Excel allows for the creation of a highly customized scorecard tailored to specific organizational needs, roles, and performance metrics.
- **Flexibility:** Adjust criteria, weightings, and data inputs to reflect company goals, departmental objectives, or individual performance targets.

**2. Cost-Effective Solution

- **Low Cost:** Utilizing Excel for performance tracking leverages existing software and avoids the need for expensive specialized performance management tools.
- **No Additional Licensing:** If your organization already uses Microsoft Office, there's no extra cost for additional software.

**3. Ease of Use

- **User-Friendly Interface:** Excel's familiar interface makes it accessible for employees and managers, reducing the learning curve and easing adoption.
- **Templates and Formulas:** Leverage built-in Excel functions, templates, and formulas to automate calculations and streamline data entry.

**4. Data Integration and Analysis

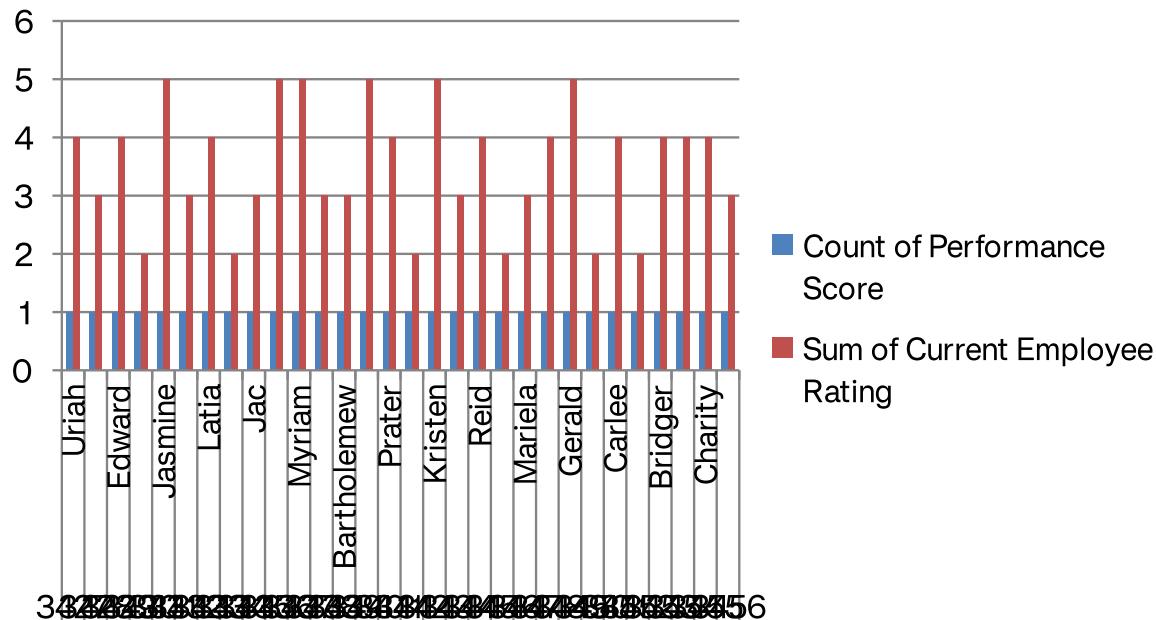
- **Centralized Data:** Combine performance metrics, KPIs, and feedback in a single, integrated document for easier tracking and management.
- **Advanced Analytics:** Utilize Excel's powerful data analysis tools, such as pivot tables, charts, and graphs, to gain insights and visualize performance trends.

**5. Enhanced Performance Management

- **Clear Metrics:** Define and track clear performance indicators to align employee goals with organizational objectives.



Dataset Description



THE "WOW" IN OUR SOLUTION

•Seamless Integration with Organizational Goals

- Tailored Metrics:** Easily align scorecard criteria with specific company goals and department objectives. This ensures that each employee's performance is measured in the context of what matters most to the organization.
- Dynamic Updates:** Quickly adapt the scorecard to changing business needs, allowing for real-time alignment with shifting priorities and strategic objectives.

•User-Friendly Experience

- Intuitive Design:** Leverage Excel's familiar interface to create a scorecard that is both accessible and easy to use. No need for extensive training or specialized software.

- Interactive Features:** Incorporate interactive elements like dropdown menus, conditional formatting, and dashboards to enhance usability and make performance data more engaging.

•Powerful Data Visualization

- Interactive Dashboards:** Create visually appealing dashboards with charts and graphs that provide a clear and immediate view of performance trends and key metrics.

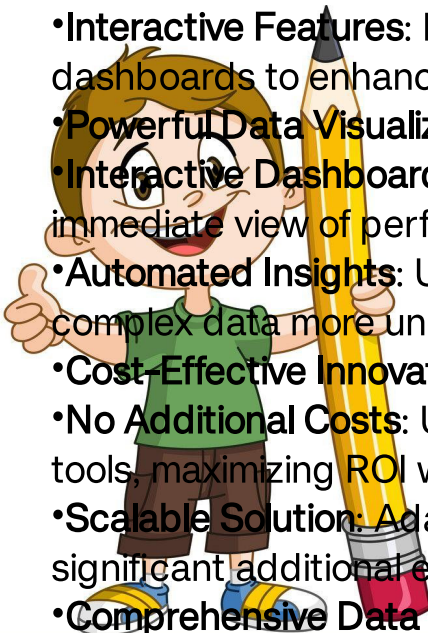
- Automated Insights:** Use Excel's advanced features to automatically generate insights and visualizations, making complex data more understandable at a glance.

•Cost-Effective Innovation

- No Additional Costs:** Utilize existing Excel capabilities without the need for additional investments in software or tools, maximizing ROI while minimizing costs.

- Scalable Solution:** Adapt the scorecard to any size of organization, from small teams to large enterprises, without significant additional expense.

•Comprehensive Data Management



Edit with WPS Office

MODELLING

1. Define Objectives and Metrics

Objective: Identify what you want to measure and achieve with the scorecard.

- **Performance Objectives:** Determine key performance areas (KPAs) such as productivity, quality of work, teamwork, and attendance.
- **Metrics:** Establish specific, measurable metrics for each KPA (e.g., project completion rate, error rates, peer reviews).

2. Design the Scorecard Layout

Objective: Create a clear, organized layout that displays performance data effectively.

- **Header Section:** Include employee information such as name, department, job title, and review period.
- **Metrics Table:** Create a table with columns for each performance metric. Include rows for each employee.
 - **Columns:** Metric, Weight (importance of each metric), Target (expected performance), Actual (employee's performance), Score (calculated score), Comments (feedback).



RESULTS

1. Enhanced Performance Tracking

Objective: To systematically track and evaluate employee performance.

- **Clear Metrics:** Employees are evaluated against specific, measurable metrics. This leads to a clearer understanding of performance expectations.
- **Data Integration:** Consolidation of performance data into one scorecard makes it easier to track progress over time.

2. Improved Decision-Making

Objective: To use data-driven insights for informed decision-making.

- **Performance Insights:** Identify high performers and areas needing improvement. This allows for targeted interventions, such as additional training or rewards.
- **Trend Analysis:** Analyze performance trends to make strategic decisions about promotions, raises, and team restructuring.

3. Increased Employee Engagement

Objective: To boost morale and motivation through transparent performance evaluation.

- **Transparent Criteria:** Employees understand how their performance is being measured, which can enhance motivation and accountability.
- **Feedback Loop:** Regular updates and feedback help employees stay focused on their goals and development areas.



conclusion

****1. Customizable and Flexible:**

- **Tailored Design:** The ability to customize the scorecard to fit specific organizational needs ensures that it aligns with unique performance metrics and goals.
- **Scalable Solution:** It can easily scale with organizational growth, adapting to changes in team size or performance criteria.

****2. Cost-Effective:**

- **Leverages Existing Resources:** Utilizing Excel minimizes additional costs associated with specialized performance management software, making it a budget-friendly choice.
- **Resource Efficiency:** Efficiently manages performance data without requiring significant additional resources.

****3. Enhanced Performance Tracking:**

- **Clear Metrics:** Provides a structured and transparent way to measure and track employee performance against well-defined metrics.
- **Comprehensive Data Integration:** Consolidates performance data in one place, simplifying tracking and reporting.

****4. Improved Decision-Making and Accountability:**

- **Data-Driven Insights:** Facilitates informed decision-making by offering detailed performance analysis and trends.
- **Objective Evaluation:** Reduces subjectivity in performance reviews, fostering a fair and transparent evaluation process.

