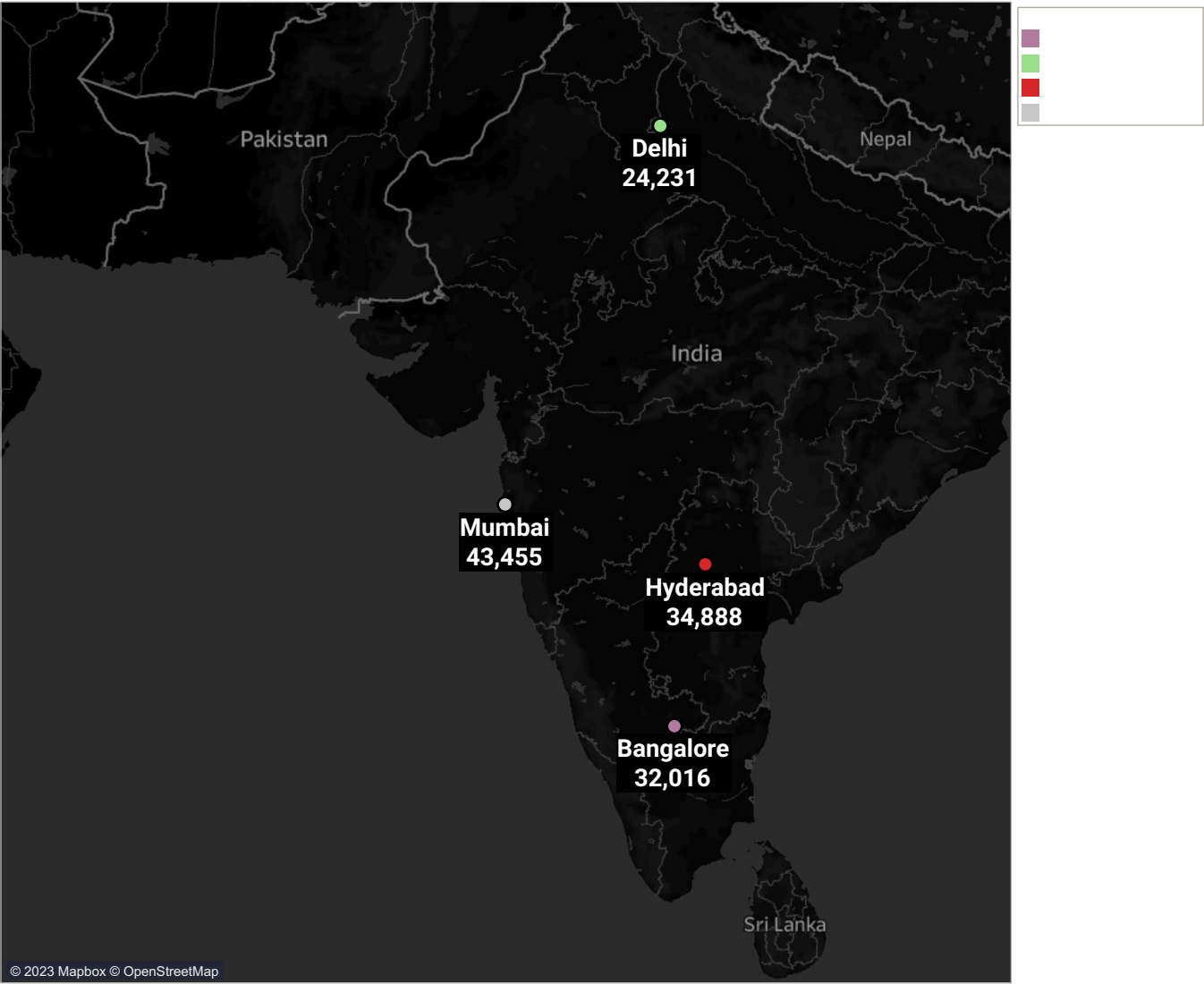


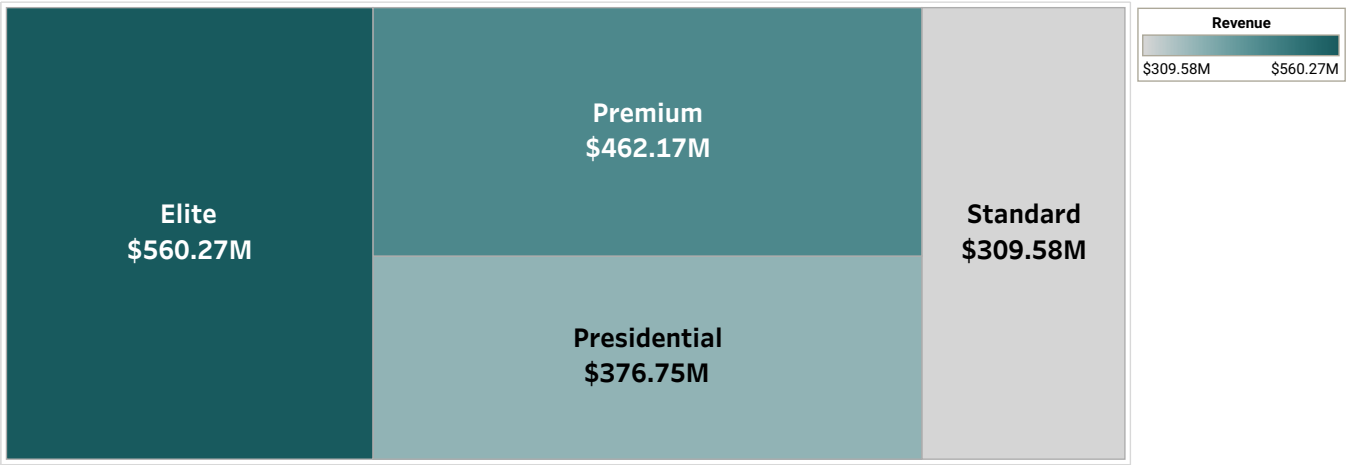
Radisson Analysis Story

Mumbai has made highest No of Sucessful Bookings-43,455	Elite and Premium room classes are the top 2 highest revenue contributors	Other Platforms and Make your trip contributed 42% of the total checkout bookings	All the properties have average 24% cancellation rate and 50% Occupancy rate
---	---	---	--



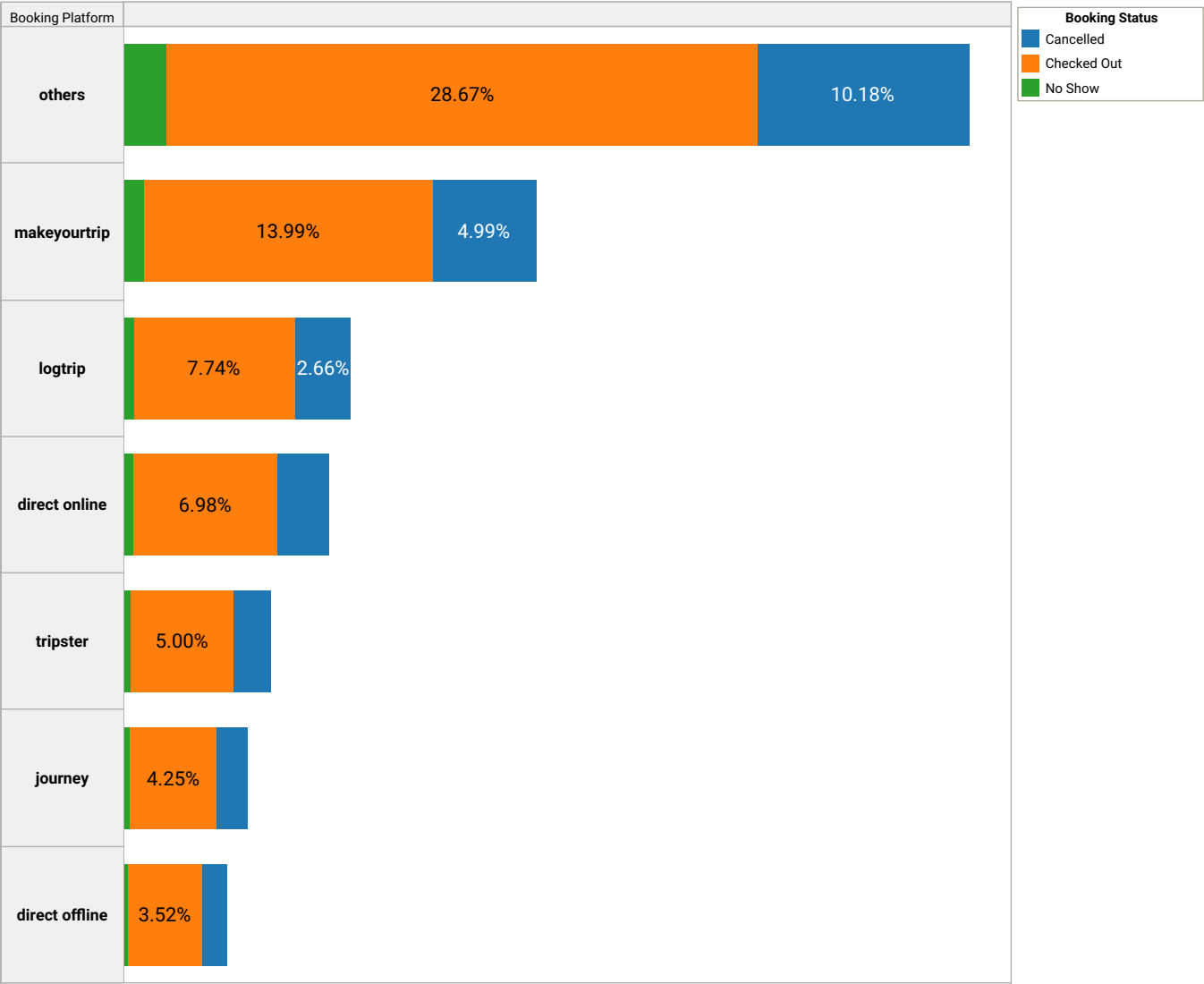
Radisson Analysis Story

Mumbai has made highest No of Sucessful Bookings-43,455	Elite and Premium room classes are the top 2 highest revenue contributors	Other Platforms and Make your trip contributed 42% of the total checkout bookings	All the properties have average 24% cancellation rate and 50% Occupancy rate
---	---	---	--



Radisson Analysis Story

Mumbai has made highest No of Sucessful Bookings-43,455	Elite and Premium room classes are the top 2 highest revenue contributors	Other Platforms and Make your trip contributed 42% of the total checkout bookings	All the properties have average 24% cancellation rate and 50% Occupancy rate
---	---	---	--



Radisson Analysis Story

Mumbai has made highest No of Sucessful Bookings-43,455	Elite and Premium room classes are the top 2 highest revenue contributors	Other Platforms and Make your trip contributed 42% of the total checkout bookings	All the properties have average 24% cancellation rate and 50% Occupancy rate
---	---	---	--

Property Name	Property Id (..)	Revenue	Capacity	Successful Bookings	Occupancy %	Cancelled Bookings %
Radisson Bay	16562	\$56.44M	9,016	4,820	53.46%	25.27%
	17562	\$51.91M	7,636	3,424	44.84%	25.44%
	18562	\$69.26M	11,132	7,333	65.87%	24.70%
	19562	\$82.44M	8,832	5,812	65.81%	24.33%
Radisson Blu	16561	\$57.93M	6,716	4,418	65.78%	25.51%
	17561	\$73.92M	7,820	5,183	66.28%	24.52%
	18561	\$56.04M	9,844	6,458	65.60%	24.17%
	19561	\$72.96M	10,764	5,736	53.29%	24.65%
Radisson City	16560	\$54.93M	8,740	4,693	53.70%	24.12%
	17560	\$88.00M	11,316	6,013	53.14%	25.06%
	18560	\$61.01M	10,028	6,638	66.19%	24.03%
	19560	\$81.88M	9,108	5,979	65.65%	26.38%
Radisson Exotica	16559	\$118.45M	11,132	7,338	65.92%	24.61%
	17559	\$94.00M	9,292	6,142	66.10%	24.01%
	18559	\$47.84M	11,776	5,256	44.63%	24.35%
	19559	\$60.02M	8,740	4,705	53.83%	24.48%
Radisson Grands	16558	\$36.06M	4,784	3,153	65.91%	25.06%
	17558	\$74.73M	9,384	5,036	53.67%	25.66%
	18558	\$46.25M	8,372	4,475	53.45%	24.98%
	19558	\$54.49M	9,844	4,371	44.40%	24.55%
Radisson Palace	16563	\$89.14M	10,764	7,147	66.40%	25.26%
	17563	\$101.51M	9,568	6,337	66.23%	24.38%
	18563	\$44.84M	8,924	4,728	52.98%	25.95%
	19563	\$68.60M	10,120	5,413	53.49%	25.35%
Radisson Seasons	17564	\$66.13M	8,924	3,982	44.62%	24.79%