


**Login Menu:**



The login menu for Road CROSSER features a dark background with the game's title at the top. Below the title are two input fields for 'Username' and 'Password'. At the bottom, there are two yellow buttons: 'LOGIN' and 'CREATE ACCOUNT'. A red close button is in the top right corner.


**Road  
CROSSER**

Username

Password

LOGIN

CREATE ACCOUNT



The registration menu for Road CROSSER is similar to the login menu but includes an additional 'Confirm Password' field. It features the game's title, three input fields for 'Username', 'Password', and 'Confirm Password', and two yellow buttons at the bottom: 'CREATE ACCOUNT' and 'CANCEL'. A red close button is in the top right corner.

**Road  
CROSSER**

Username

Password

Confirm Password

CREATE ACCOUNT

CANCEL

**Main Menu:**



The main menu for Road CROSSER shows the current user 'Pavneet1' in the top left corner with a 'LOGOUT' button. The game's title is centered at the top. Below the title are five yellow buttons stacked vertically: 'PLAY', 'CHARACTERS', 'ACHIEVEMENTS', 'HELP', and 'HIGHScores'. A red close button is in the top right corner.

Current user  
**Pavneet1**

LOGOUT

**Road  
CROSSER**

PLAY

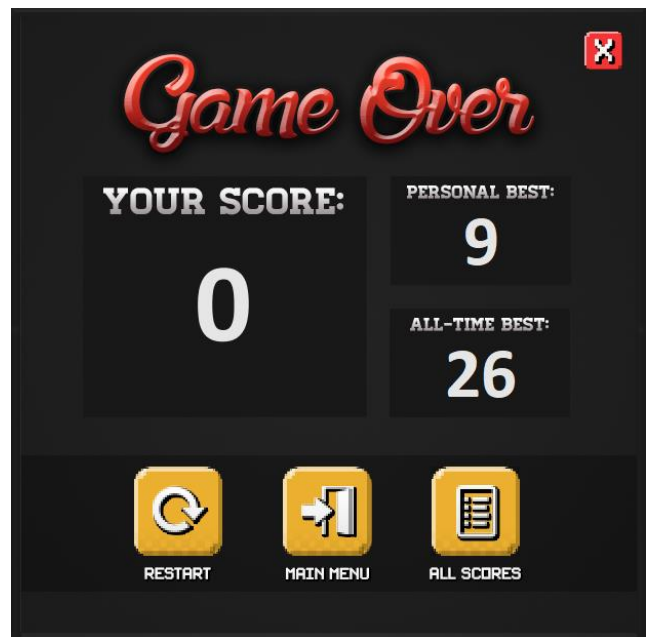
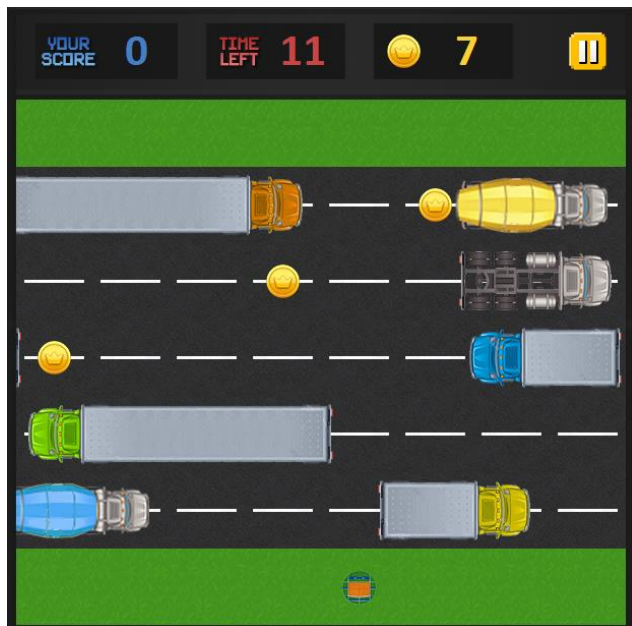
CHARACTERS

ACHIEVEMENTS

HELP

HIGHScores

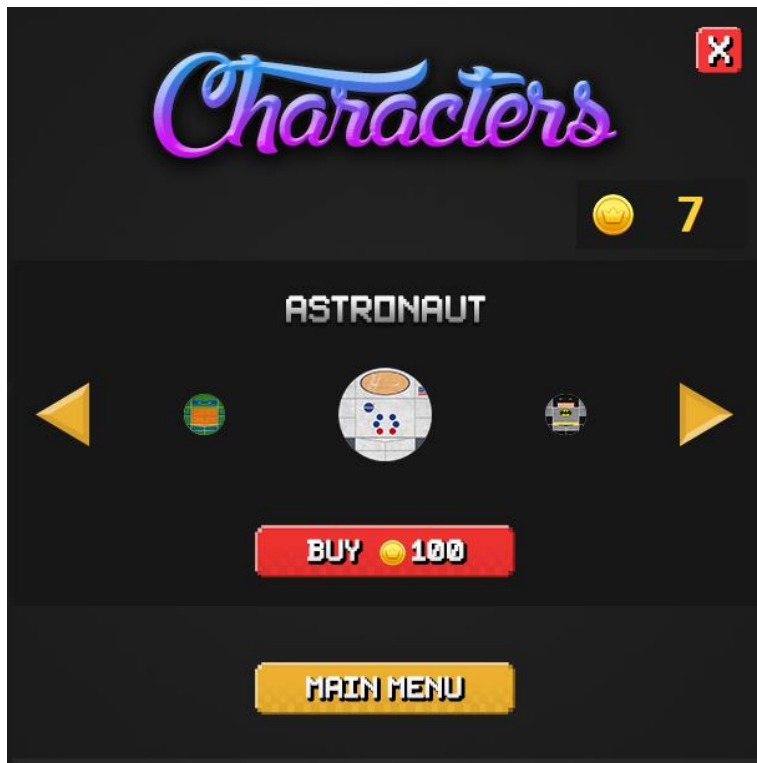
### Game Play:



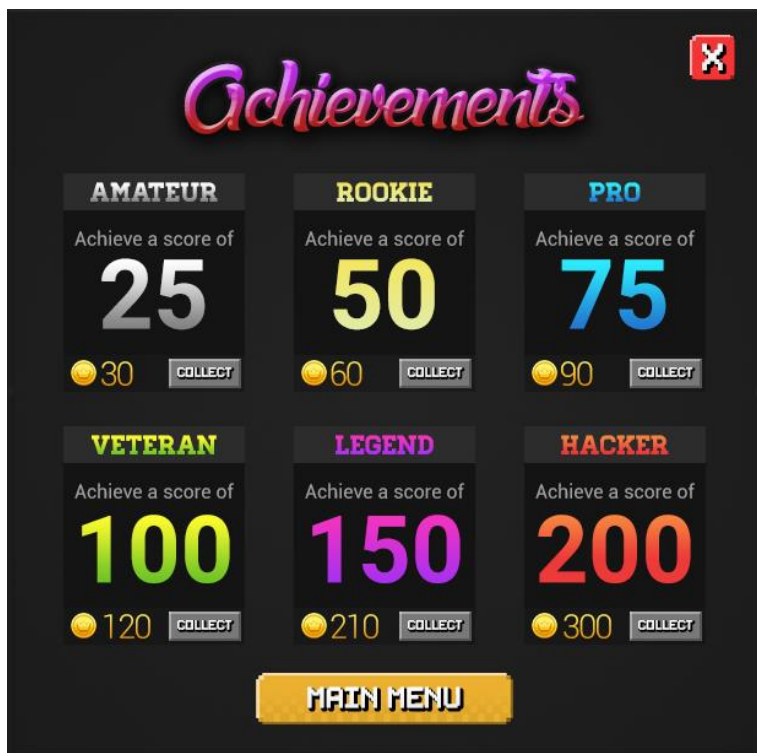
### High Scores Menu:



### Characters Menu:



### Achievements Menu:



Help Menu:

