

☐ Select all

☐ 2007

☐ 2008

☐ 2009

☐ 2010

☐ 2011

☐ 2012

☐ 2013

☐ 2014

☐ 2015

☐ 2016

☐ 2017

Max Temp

23.22

Min Temp

12.19

Humidity 3pm

51.54

Humidity 9am

68.88

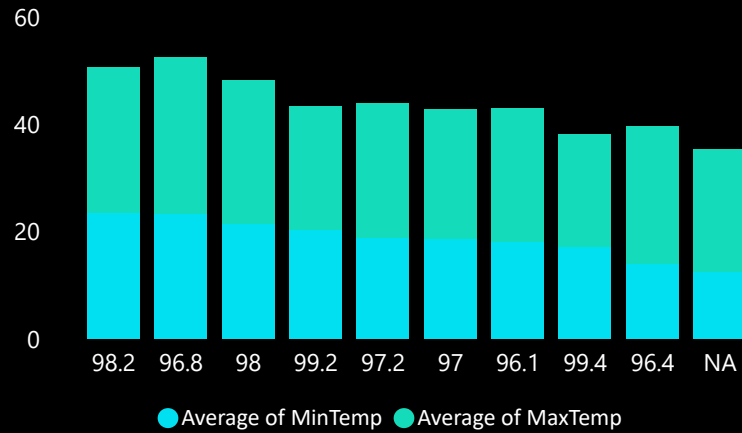
Count of Rainfall

682

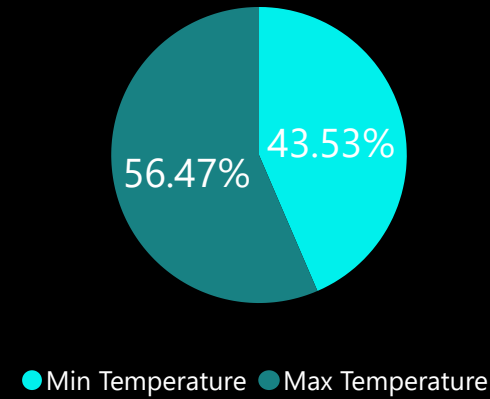
Count of Evaporation

359

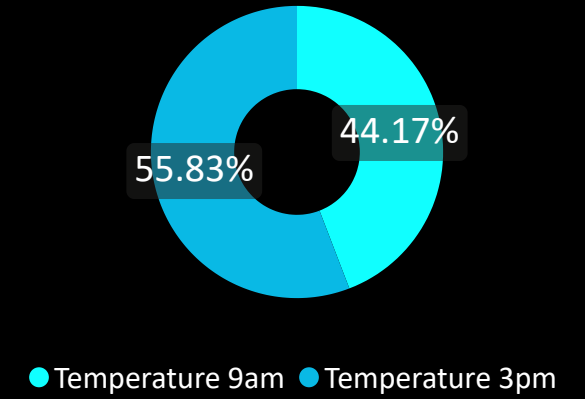
Min Temp and Max Temp by Rainfall



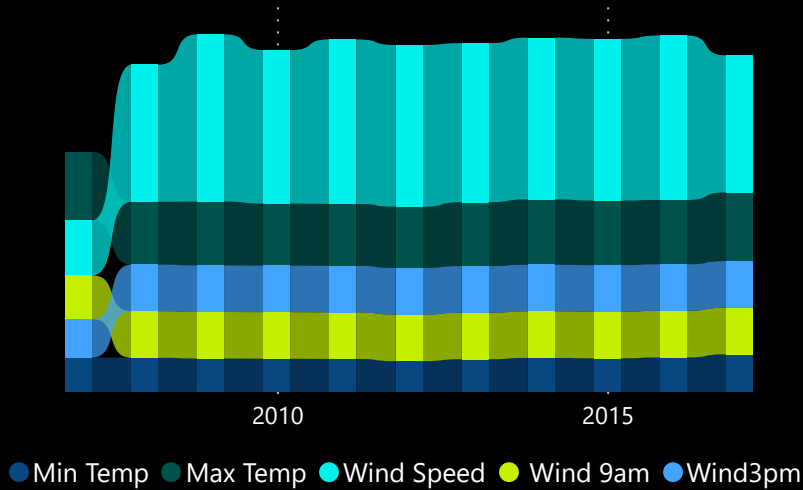
Rainfall, Min Temp and Max Temp



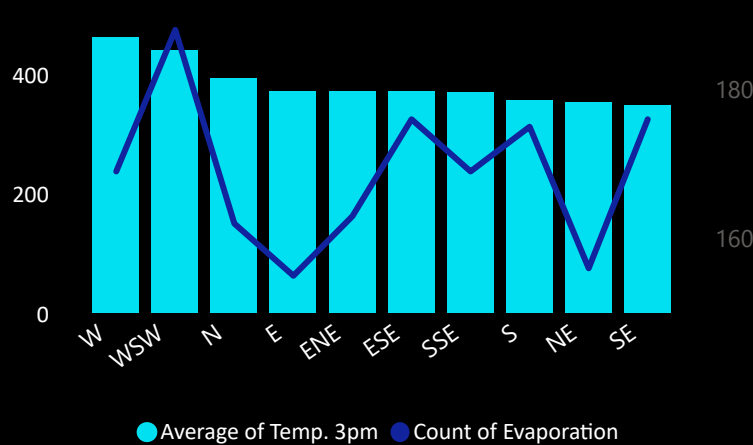
Pressure 3pm & Pressure 9am



Min Temp, Max Temp, Wind Speed, 9am and 3pm



Average of Temp. 3pm and Count of Evaporation by Wind Dir 3 pm



Count of Temp3pm and Temp 9am by Wind Dir 9am

