

Credit Card Transaction Report

Q4

Q3

Q2

Q1

Week_Start_Date

All

Revenue

55M

Total Interest

7.84M

Amount

45M

Count

656K

Card_Category	Sum of Revenue	Sum of Total_Trans_Amt	Sum of Interest_Earned
---------------	----------------	------------------------	------------------------

Blue	46139398	36957875	64,95,887.74
------	----------	----------	--------------

Gold	2454072	2024078	3,73,784.16
------	---------	---------	-------------

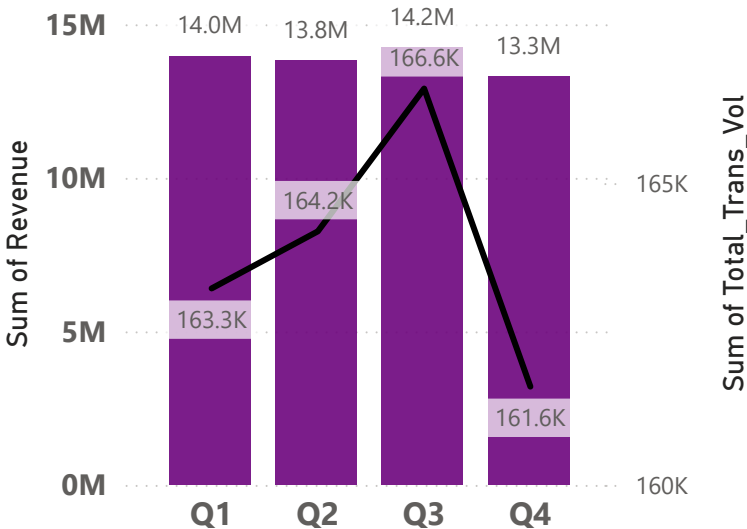
Platinum	1135608	953314	1,61,629.05
----------	---------	--------	-------------

Silver	5586332	4586746	8,12,081.28
--------	---------	---------	-------------

Total	55315410	44522013	78,43,382.23
-------	----------	----------	--------------

Revenue and Sum of Total_Trans_Count

● Sum of Revenue ● Sum of Total_Trans_Vol



F

M

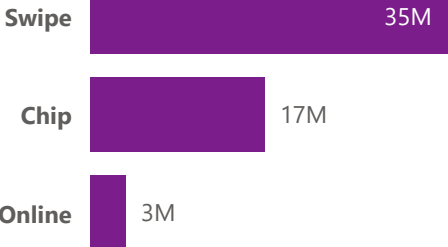
Silver

Blue

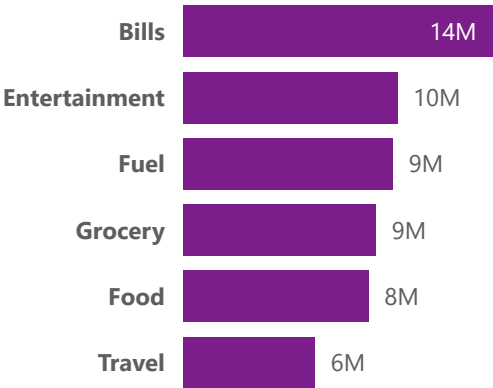
Gold

Platinu...

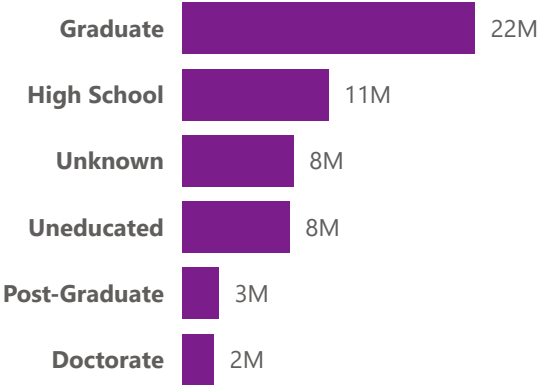
Revenue by Expenditure Type



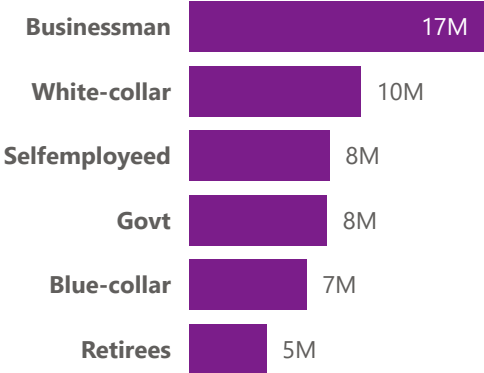
Revenue by Expenditure Type



Revenue by Expenditure Type



Revenue by Expenditure Type



Revenue by Card Ctegrory

