


Average of Government_Share_% by Country



75.47K

Sum of Population_Millions

Global Health Expenditure Analysis

Australia

6,479.63

Average of Health_Expenditure_Per_Capita_USD

Canada

6,230.67

Average of Health_Expenditure_Per_Capita_USD

China

318.42

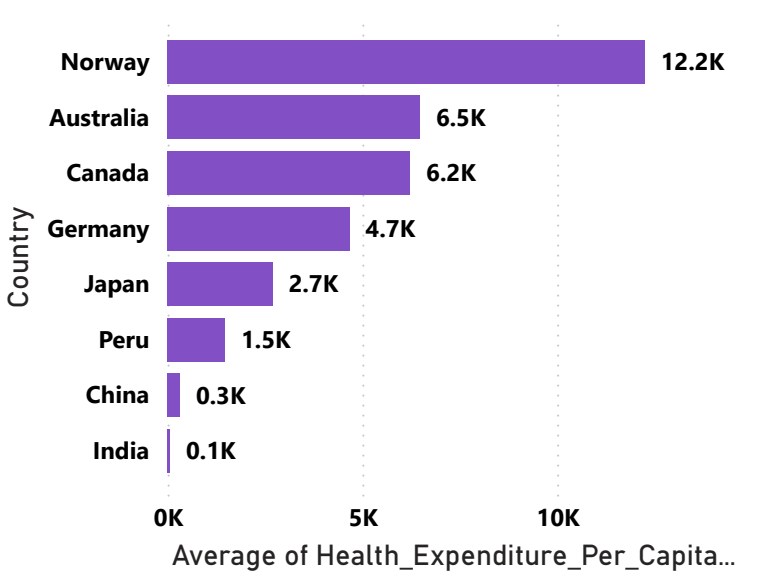
Average of Health_Expenditure_Per_Capita_USD

Germany

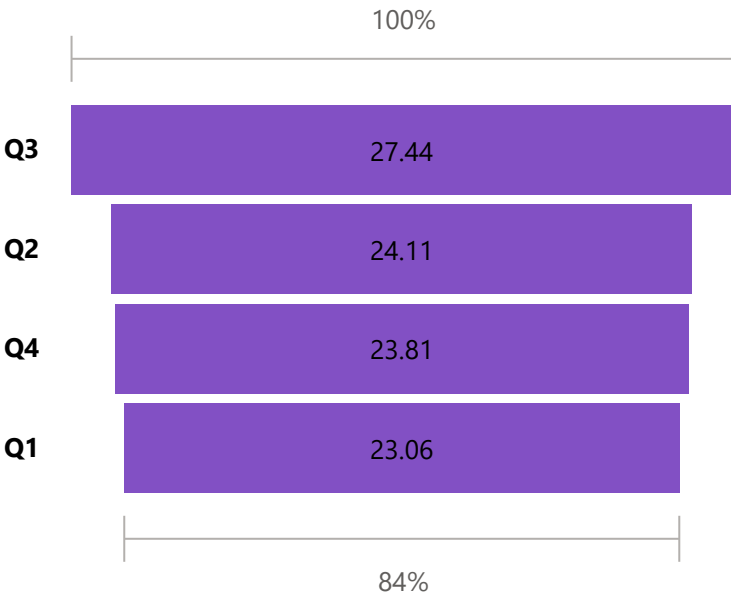
4,673.88

Average of Health Expenditure Per Capita USD

Average of Health_Expenditure_Per_Capita_USD by Country



Average of Out_of_Pocket_Share_% by Quarter



Sum of Total_Health_Expenditure_USD_Billion by Quarter

