



## HR Attrition Dashboard

Gender

Female



Male



Department

HR

R&D

Sales

Total Attrition  
By High Performance

413

Employee



Total Attrition  
By Low Performance

79

Employee



Total Attrition  
By Work Distance

Vary Far 94

Near By 296

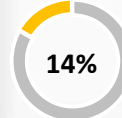
Far 102

Total Employee



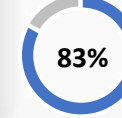
2,925

Total Employee Attrition  
Rate



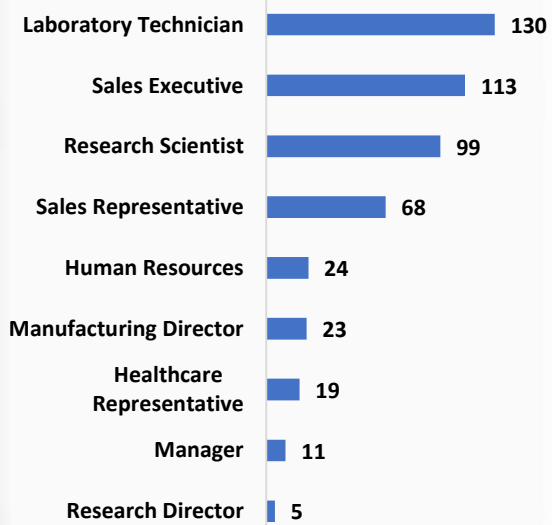
492

Total Active  
Employee

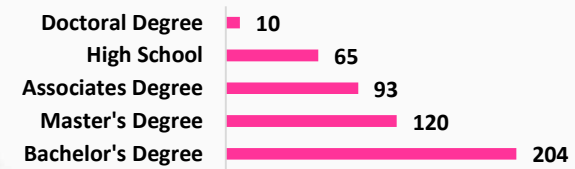


2,433

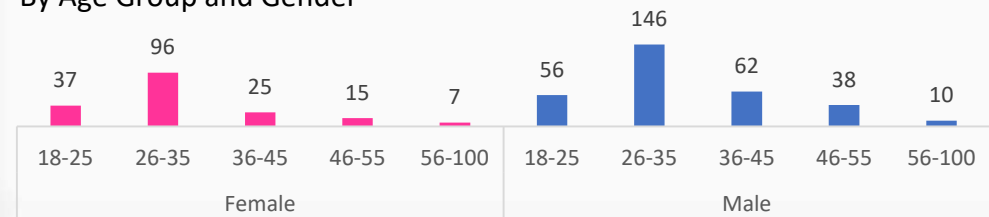
Total Attrition  
By Employees Job Role



Total Attrition  
By Employees Education

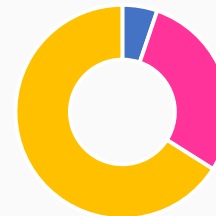


Total Attrition  
By Age Group and Gender



Total Attrition  
By Business Travel


Non-Travel  
Travel\_Frequently  
Travel\_Rarely



Total Attrition  
By Gender



39%



37%

Total Attrition  
By Department

