

Lenovo's Annual Financial Analysis

127M

Total_Revenue

₹ 39K

Avg_Revenue

3264

Total_Country

3264

Total_Transaction

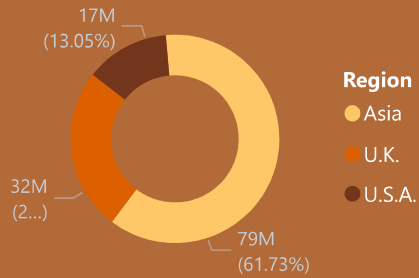
Gender

All

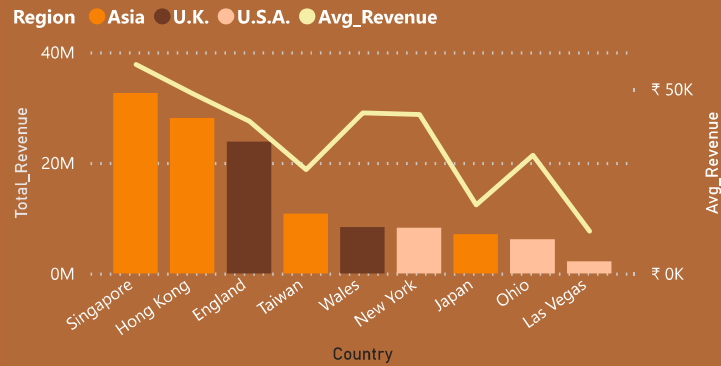
Rank

All

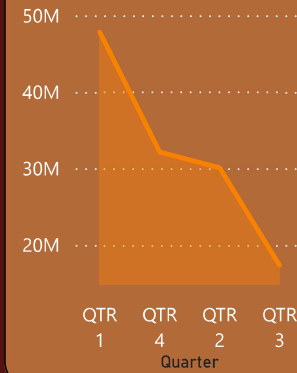
Total_Revenue by Region



Total_Revenue and Avg_Revenue by Country and Region



Total_Revenue by Quarter



Quarter

QTR 1

QTR 2

QTR 3

QTR 4

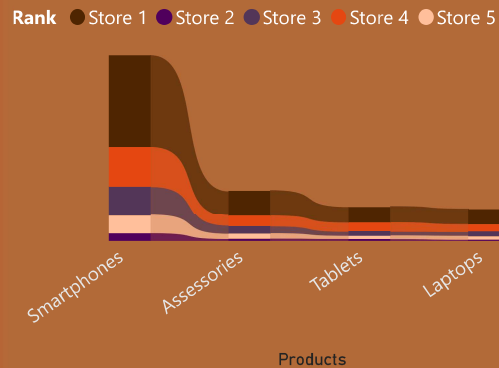
Total_Revenue by Rank



Sales by Revenue for top 10 customers

Sales Reps	Total_Revenue	Total_Transaction	Avg_Revenue
Andrew T.	20920687	192	₹ 1,08,961.9113
Bryan K.	8273188	192	₹ 43,089.5202
Claire P.	6930946	192	₹ 36,098.6786
Dennis C.	8649488	192	₹ 45,049.417
George C.	6147842	192	₹ 32,020.0106
Jansen B.	13743773	192	₹ 71,582.1513
Jason W.	8313976	192	₹ 43,301.9607
Louis N.	19008611	192	₹ 99,003.1815
Trevor P.	8352822	192	₹ 43,504.2832
Total	105973337	1920	₹ 55,194.4463

Total_Revenue by Products and Rank



Total & Average Revenue By the period of Time

