

Credit Card Transaction Report

Revenue
55M

Interest
7.84M

Amount
45M

Count
656K

Q4

Q3

Q2

Q1

Week_Start_Date

All

Silver

Blue

Gold

Platinum

F

M

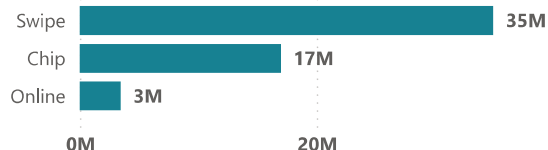
Card_Category	Sum of Revenue	Sum of Total_Trans_Amt	Sum of Interest_Earned
Blue	46139398	36957875	6,495,887.74
Gold	2454072	2024078	373,784.16
Platinum	1135608	953314	161,629.05
Silver	5586332	4586746	812,081.28
Total	55315410	44522013	7,843,382.23

Med

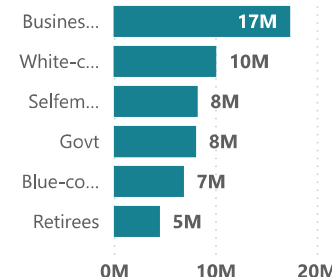
Low

High

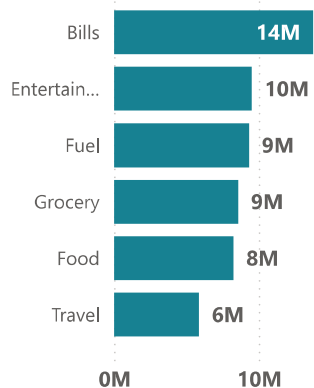
Revenue by Chip



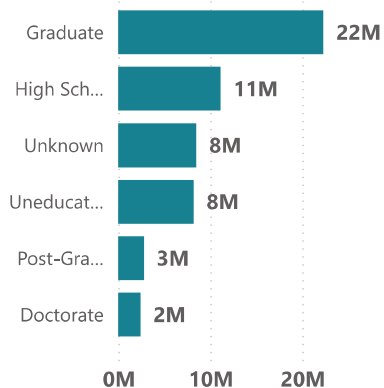
Revenue by Customer Job



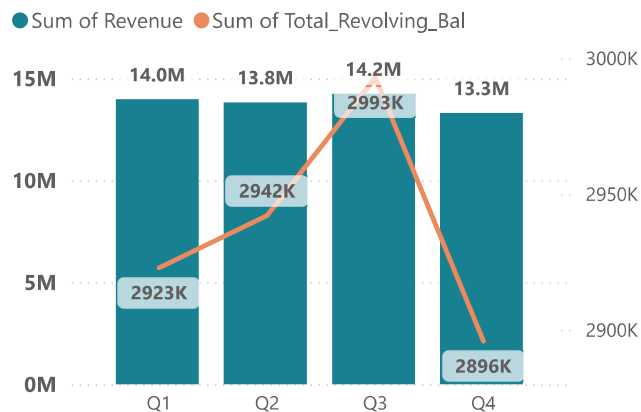
Revenue by Expenditure_Type



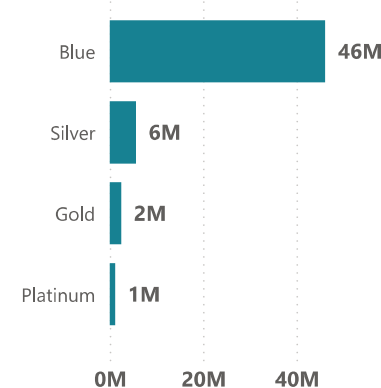
Revenue by Education



QTR Revenue and Total Trans Count



Revenue by Card_Category



Details Insights of Customer Credit Card Report

Revenue
55M

Interest
7.84M

Income
576M

CSS
32K

Q4

Q3

Q2

Q1

Week_Start_Date

All

F

M

Swipe

Online

Chip

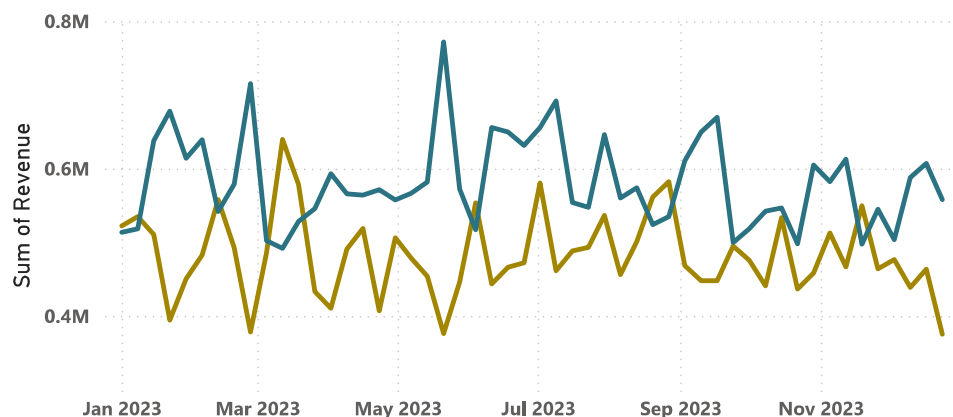
Silver

Blue

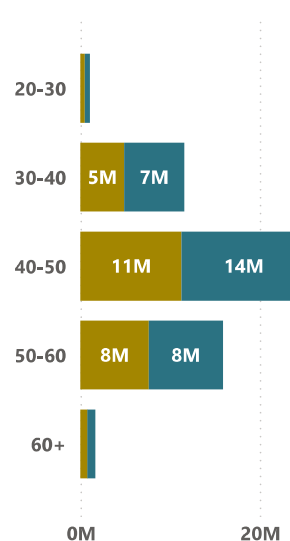
Gold

Platinum

Revenue by Week

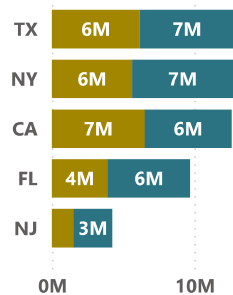


Revenue by Age_Group

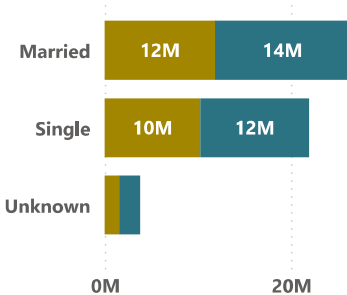


Customer_Job	Revenue	Total_Interest	Total Income
Businessman	17387832	2,539,390.31	186959919
White-collar	10114656	1,441,073.93	103930055
Govt	8111701	1,160,016.37	88773989
Selfemployed	8261758	1,119,741.81	75313288
Blue-collar	6904279	952,800.57	72262158
Retirees	4535184	630,359.24	48675030
Total	55315410	7,843,382.23	575914439

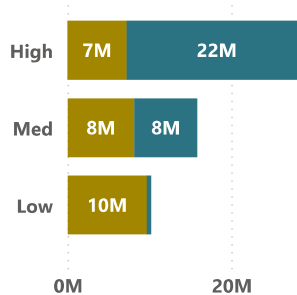
Top 5 States Revenue



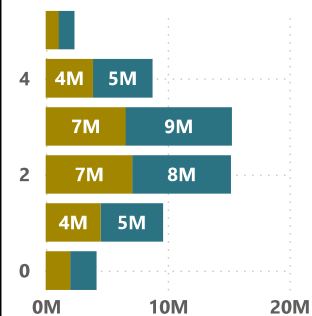
Revenue by Marital Status



Revenue by Income_Group



Revenue by Dependents



Revenue by Education

